# IOWA HUMAN PAPILLOMAVIRUS (HPV) IMMUNIZATION DATA

Every year, HPV causes approximately 31,500 cancers in the United States. Over 80 percent of these cancers can be prevented with the HPV vaccine. Vaccinating adolescents with HPV vaccine can provide protection throughout their lives. HPV vaccination coverage in Iowa includes HPV vaccine series completion and HPV vaccine series initiation rates for 13-15 year olds.

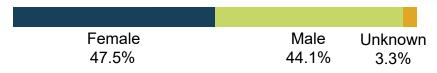
45.2% of 13-15 year olds in lowa completed the HPV vaccine series in 2023 (County range: 21% to 59.3%)

of 13-15 year olds in Iowa received at least one HPV vaccine but did not complete the HPV vaccine series in 2023 (County range: 11% to 28.1%)

### **HPV VACCINATION COVERAGE BY GENDER**

Consistent with previous years, a higher percent of females completed the HPV vaccine series (47.5%) compared to males (44.1%) in 2023. An additional 3.3% of adolescents had unknown gender listed in IRIS.

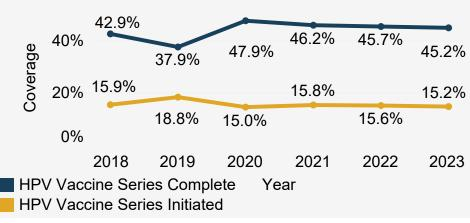
## Figure 1. 2023 Adolescent HPV Vaccination Coverage by Gender



#### **IOWA HPV VACCINATION COVERAGE** OVER TIME

In 2023, 45.2% of 13-15 year olds completed the HPV vaccine series, a decrease of 0.5% compared to 2022. Additionally, 15.2% of adolescents initiated the HPV vaccine series but did not complete the series, this is a decrease of 0.4% compared to last year (Figure 2). HPV vaccine series completion has decreased over the past three years and continues to be well below the Healthy People 2030 goal of 80% coverage.

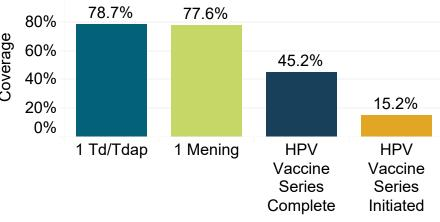
## Figure 2. Iowa HPV Vaccine Series Completion and Initiation in 13-15 Year Olds Over Time



## **HPV VACCINATION COVERAGE** COMPARED TO OTHER ADOLESCENT **VACCINES**

Key disparities between HPV vaccination and other routinely recommended vaccines for adolescents remain apparent. HPV vaccination coverage continues to remain substantially lower than Tdap and Meningococcal vaccination coverage. The percent of adolescents 13-15 years of age who were protected with Tdap (78.7%) and Meningococcal (77.6%) vaccines was over 30 percentage points higher than the percent of adolescents who completed the HPV vaccine series in 2023 (45.2%) (Figure 3).

Figure 3. HPV Vaccination Coverage Compared to Other **Adolescent Vaccines** 



Data Note: Data as of 1/8/2024. HPV Immunization vaccine coverage rates calculated with IRIS Denominator. Data can be accessed at https://hhs.iowa.gov/public-health/data/health/immunization/human-papillomavirus-