





# Iowa Department of Corrections FY2021 Annual Report

Offender Success is our goal
Reentry is our process
Evidence Based Practices are our tools
Staff is our most important asset

Message from Department Director	3
Message from the Board of Corrections	4
Agency Strategic Plan	5
Organizational Chart	6
Agency Accomplishments	7
Community Based Corrections	11
Prisons	14
Agency Performance Report	17
Performance Measure Highlights	20
Fiscal	21
Iowa Corrections Offender Network (ICON)	25



#### Message from Director Beth Skinner, PhD



To Those Reading this Report,

There is no denying the past year has been one of the most trying times in the history of the Iowa Department of Corrections. On March 23, 2021, we tragically lost two of our own, Robert McFarland and Lorena Schulte. Lori Mathis was also held against her will after coming to the aid of her co-workers. They are true heroes in every sense of the word.

We continue to do all we can as a department to support the families and corrections staff who were impacted that day. While we were shaken to our core, we found a way to band together and I can confidently say we are stronger than ever as a corrections family. The men and women who make up this department have been faced with unimaginable challenges and risen to the occasion time and time again.

Working within a correctional institution requires a commitment to creating opportunities for safer communities. This commitment has been challenged by the events of the past year and the ongoing COVID-19 pandemic. Our institutions continue to rigorously battle and mitigate the spread of COVID-19 amongst inmates and staff. I'm proud to report our infection rates are down significantly from a year ago and our vaccination rates within the prison population continues to rise.

As a department, we have worked incredibly hard to implement policies and procedures throughout our institutions that keep everyone safe as we work through the pandemic. It is difficult to imagine just how quickly infection rates can climb, and our decreasing numbers throughout our institutions indicate our hard work has paid off. But our work is not done yet. We continue to be vigilant and we continue to do all we can to ensure the safety of our staff and the offender population.

In Fiscal Year 2021, the Department encountered unimaginable challenges with a senseless act of violence and an on-going worldwide pandemic. No matter what challenges lie ahead, I have the utmost confidence that our staff members will continue to carry out their duties honorably. Our future is bright, and I am proud each and every day to be a part of the corrections family.

Thank you,

Dr. Beth Skinner, Director

## Message from the

#### **Board of Corrections**

Due to the continuing COVID-19 pandemic, many of the 2020-2021 Board of Corrections Meetings were conducted publicly via Zoom and simultaneously live streamed on the DOC YouTube channel.

For additional information regarding any Board of Corrections Meeting, please visit:

https://doc.iowa.gov/about-us/board-corrections

To view previous livestreams, visit the DOC YouTube channel:

https://www.youtube.com/channel/ UCltY2PABjitQpT4Op2w3kTw



(L to R): Deputy Director Sally Kreamer (presenting), Trent Keller, Webster Kranto (Vice Chair), Rebecca Williams (Chair), Larry Kudej

An updated photo of current Board of Corrections members is not available.

Photo from the September 2021 Board of Corrections Meeting at the Newton Correctional Facility.

On behalf of the Iowa Board of Corrections that served during FY2021, we submit this letter to those reviewing the department's annual report.

FY2021 provided unique and unprecedented challenges for the Iowa Department of Corrections. On March 23, a day that will not soon be forgotten, two inmates senselessly took the lives of Robert McFarland and Lorena Schulte. The Department of Corrections showed an extreme commitment to determine the cause and ensure the safety of staff and inmates within their institutions.

As the Department has continued to work through the COVID-19 pandemic, leadership and staff have worked diligently to mitigate the spread of COVID-19 in their institutions and community based correctional facilities. They've regularly updated their Master Action Plan (MAP) as the challenges of the pandemic continue to evolve. They've also instituted an aggressive vaccine protocol so that the staff, incarcerated population, and clients have easy access to the vaccine if they wish to receive it. It has been clear, everything that could be done to move past the pandemic and to more normal operating procedures has been done.

Undoubtedly, this fiscal year has brought challenging times for the department and its leadership. It is certainly not lost on the board and its members how difficult it has been. Despite all of the challenges, they have always kept us apprised and allowed the board to conduct its oversight duties effectively. One thing has been apparent, this department is resilient and will continue to put the safety of staff, the incarcerated population, clients, and the communities in which they serve first.

We are incredibly thankful for the men and women that serve the department of corrections in Iowa. Citizens of this state should be proud of the hard-work and dedication displayed on a daily basis by our correctional institutions, CBC's, and department leadership.

Rebecca Williams Chair Webster Kranto Vice-Chair



#### **Agency Strategic Plan**

#### **MISSION**

Creating

Opportunities for

#### **Strategic Priority 1**

Focus resources toward individuals most likely to reoffend.

#### **Strategic Goals**

- Incarcerate only those who need it.
- Staff in correlation with a person's risk.
- Expand effective community supervision.

### Strategic Priority 2

Focus on evidencebased and researchinformed practices for improved returning-

#### **Strategic Goals**

- Invest in program models that reduce recidivism.
- Expand continuous quality improvement processes.
- Seek housing options for geriatric and seriously mentally ill individuals.
- Expand collaboration with other agencies/organizations.
- Safer communities
- Quality services
- Accountability for those breaking the law
- Responsible use of taxpayer dollars

#### **Desired Outcomes**



#### **Iowa Department of Corrections—Central Office**



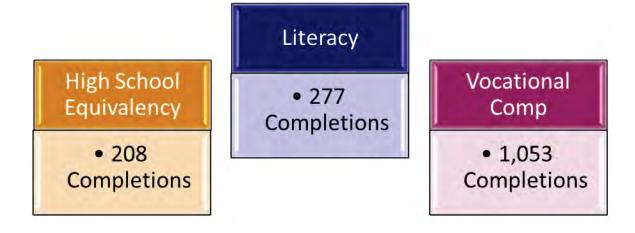


#### **Iowa Corrections—Educational Opportunities**

The mission of the Correctional Education is to provide incarcerated individuals with educational opportunities and skills necessary to function successfully and responsibly in society upon their release.

Although times have been challenging, correctional education staff are slowly getting back into the routine of school. Teachers and students have expressed how they missed face-to-face interactions in the classroom. Students have expressed "all the other methods are ok, but face to-face is what we enjoy the most". Educational program completions are increasing as we focus on improved methods/strategies in direct instruction and infusion of some virtual.

The pandemic greatly impacted the number of successful High School Equivalency Completions, Literacy progress and vocational training. The chart below reflects the progress made since implementing "return to learn plans" at IDOC facilities.



#### **Post-Secondary Educational Offerings in Correctional Facilities**

As part of the Second Chance Pell Approved Experimental Sites Initiative, the DOC continues to partnership with ICCC and SCC. ICCC offers AA degree programs at six of IDOC nine facilities. Courses are offered at Newton Correctional Facility, Iowa Correctional and Classification Center, Fort Dodge Correctional Facility, North Central Correctional Facility Clarinda Correctional Facility and Iowa Correctional Institution for Women. SCC is offering their first post-secondary program at ISP/MPCF starting October. Grinnell College and the University of Iowa to offer credit-bearing college courses.

The establishment of Iowa Consortium for Higher Education in Prison (ICHEP), a collaboration between the five community colleges, the Department of Education, IBOR and the DOC. Recommendations provided to the DOC identifying college/university that would be a good fit in providing post-secondary programs. Final approval will be provided by the DOC.



#### **Iowa Corrections—Apprenticeship Program**



## 334 Graduates



## 275 Active Apprentices

## 30 Registered Occupations



Cook, Baker, Housekeeper



Material Coordinator, Maintenance Repairer, Landscape Management



Peer Support Specialist, Office Manager/Administrative Services, Barber



Computer Operator, IT Specialist, Job Printer, Mechanical Drafter



Cabinet Maker, Carpenter, Painter



Welder, Electrician, Plumber, Home Performance Laborer, Heating and Air Conditioner Installer



Metal Fabricator, Power Coating Technician, Refrigeration/AC Tech, Injection Molding Machinist Operator



Audio Video Repairer, Screen Printer, Sewing Machine Repairer, Industrial Sewing Machine Operator, Upholsterer

## Accomplishments



29% Increase in graduated apprentices within the last four years



In-person, online, and self-study training options available



81.2% of apprentices that completed their apprenticeship successfully reenter the community and did not recidivate



#### **Iowa Corrections—Learning Center**

1.IDOC employees successfully completed 82,000 eLearning and classroom modules after our successful implementation of the IDOC's Learning Management System.

2. The CQI specialists created and implemented an online Case Review training



#### **Case Review Training**

- 1. Case Review training is provided through the LMS for any staff that will be conducting reviews of Probation/
  - Parole Officers overall case management. Seven criteria areas are covered in the training in which they will learn how to appropriately score and provide feedback to case managers utilizing the CQI database and the Case Review manual. The 7 criteria areas in which case managers will be reviewed and scored on include: timeliness, needs identification, conditions, case management, case planning, CCP, and documentation.
- 2. Participants will be required to conduct a final mock case review at the end of training to ensure proficiency and will receive coaching and feedback from Central Office CQI staff. Participants may be required to complete additional case reviews in order to receive more coaching and feedback before being deemed proficient.
- 3. The goal is anyone who is asked to conduct case reviews can begin conducting reviews after completing the training, some just may have Central Office CQI staff reviewing live cases along with them until they reach proficiency. Some may just take the training, complete the final review within the training, receive our feedback, and have no additional steps but to begin reviewing on their own. Central office CQI staff will periodically audit auditors on their Case Reviews to ensure proficiency.
- 4. The Learning Center is implementing a new New Employee Training curriculum that uses a hybrid, or two phase approach. The first phase is an eLearning with the fundamental information that all IDOC employees need to know. This is done via eLearning in order to promote consistency and fidelity. The second phase is practically applying the skills learned. This provides the instructors and Training Specialists the opportunity to target the instruction to the employee role and specific skill. This also allows for measuring progress, growth, and if necessary, remediation.



#### **Iowa Corrections—Interstate Compact**

In FY2021, Iowa was in compliance with the threshold standards imposed by the Interstate Commission of the Adult Offender Supervision, scoring above the national average on several parameters.



## **Community Based Corrections**



**First District** 



**Second District** 



**Third District** 



**Fourth District** 



**Fifth District** 



**Sixth District** 



**Seventh District** 

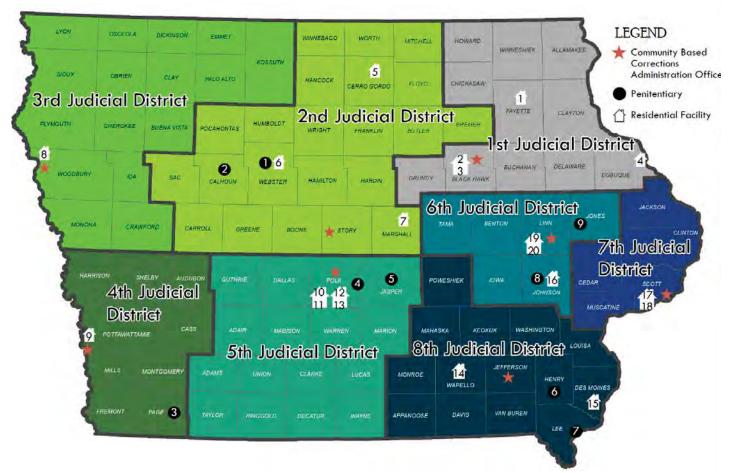


**Eighth District** 

#### **Iowa Department of Corrections**

#### **Community-Based Corrections Administration Offices**

#### and Counties Served



First Judicial District Ken Kolthoff Director 314 East 6th Street Waterloo, IA 50704 319/236-9626

Fax: 319/291-3947

Second Judicial District Amanda Milligan, Director 111 N. Sherman Ames. IA 50010 515/232-1810

Fax: 515/232-9453

Third Judicial District Maureen Hansen, Director 515 Water Street Sioux City, IA 51103 712/252-0590

Fax: 712/252-0634

Fourth Judicial District Kip Shanks, Director 801 South 10th Street Council Bluffs, IA 51501 712/325-4943

Fifth Judicial District Jerry Evans, Director 1000 Washington Avenue Des Moines, IA 50314 515/242-6611

Fax: 515/242-6656

Sixth Judicial District Bruce Vander Sanden. Director 951 29th Avenue SW Cedar Rapids, IA 52404 319/398-3675 Fax: 319/398-3684

Seventh Judicial District Waylyn McCulloh, Director 605 Main Street Davenport, IA 52803 563/322-7986 Fax: 563/324-2063

**Eighth Judicial District** Dan Fell, Director 1805 West Jefferson Fairfield, IA 52556 641/472-4242 Fax: 641/472-9966

- 1 West Union Resi Facility
- 2 Waterloo Works Release Facility
- 3 Waterloo Women's Center for Change
- 4 Dubuque Residential Facility
- 5 Beje Clark Resi Facility (Mason City)
- 6 Fort Dodge Resi Correctional Center
- 7 Marshalltown Resi Correctional Center
- 8 Sioux City Resi Treatment Facility
- 9 Council Bluffs Resi Correctional Facility x2
- 10 Des Moines Work Release Center
- 11Fort Des Moines OWI
- 12Fort Des Moines Resi Facility
- 13 Des Moines Women's Facility
- 14 Ottumwa Resi Facility

- 15 Burlington Resi Facility
- 16 Hope House (Coralville)
- 17 Davenport Resi Facility
- 18 Davenport Work Release/OWI Center
- 19 Gerald R. Hinzman/Larry Nelson Centers (Cedar Rapids)
- 20 ANCHOR Center (Cedar Rapids)



#### Community Based Corrections Population - End of Fiscal Year

#### Offense Types FY2021 Community Based Offenders Served



#### FIELD SERVICES 7/1/2020 thru 6/30/2021

Supervision Status	Active at Start	New Admits	Closures	Active at End	Offenders Served
CCUSO Release with Supervision 229A.9A	5	3	3	4	8
Interstate Compact Parole	354	187	203	345	541
Interstate Compact Probation	1,153	615	747	1,055	1,768
No Correctional Supervision Status	5.	66	71	10	71
OWI Continuum	3	43	2	14	46
Parole	4,604	1,986	3,011	4,339	6,590
Pretrial Release With Supervision	2,513	6,760	6,728	2,720	9,273
Probation	18,324	13,072	12,239	26,396	31,396
Special Sentence	1,247	236	263	1,429	1,483
Statewide Total	28,208	22,968	23,267	36,312	51,176

Source: Data Warehouse (Chart BA) ski

#### RESIDENTIAL 7/1/2020 thru 6/30/2021

Supervision Status	Active at Start	New Admits	Closures	Active at End	Offenders Served
CCUSO Release with Supervision 229A.9A		1	1		- 1
Federal	152	507	446	157	659
Interstate Compact Parole		4	3	4	4
Interstate Compact Probation	3	18	5	1	21
Jail (Designated Site)		24	21	1	24
OWI Continuum	35	138	120	68	173
Parole	47	272	158	75	319
Pretrial Release With Supervision		10	1	1	10
Probation	279	1,172	600	397	1,451
Special Sentence	62	200	128	76	262
Work Release	320	1,021	754	373	1,341
Statewide Total	898	3,367	2,237	1,153	4,265

Source: Data Warehouse (Chart 3B) skl

#### **Iowa Prisons**



Anamosa State Penitentiary, Anamosa



Clarinda Correctional Facility, Clarinda



Iowa Correctional Institution for Women, Mitchellville



Iowa State Penitentiary, Fort Madison



Fort Dodge Correctional Facility, Fort Dodge



**Newton Correctional Facility, Newton** 



Mt Pleasant Correctional Facility, Mt. Pleasant

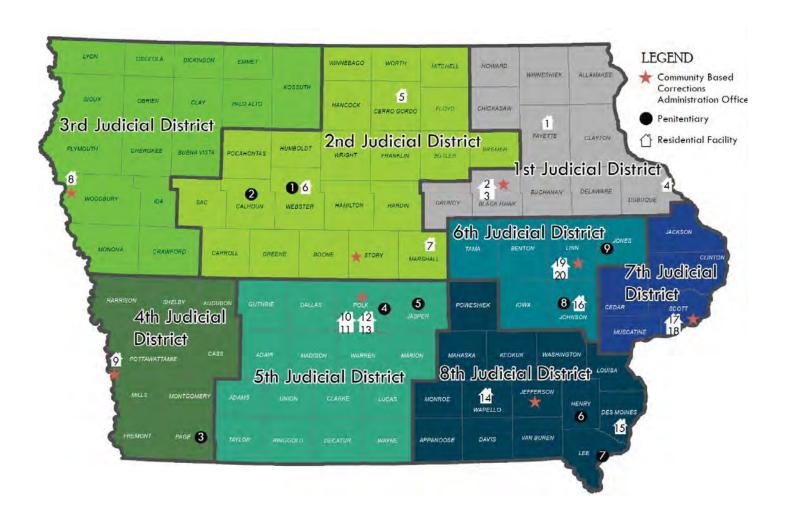


North Central Correctional Facility, Rockwell City



Iowa Medical and Classification Center, Coralville

## Iowa Department of Corrections Iowa Prisons



- Fort Dodge Correctional Facility Warden Bob Johnson
   1550 L Street
   Fort Dodge, Iowa 50501
   (515) 574-4700
- Iowa Correctional Institution for Women
   Warden Sheryl Dahm
   300 Elm Avenue SW
   Mitchellville, Iowa 50169
   (515) 967-4236
- 7 Iowa State Penitentiary
   Warden Randy Gibbs
   3 John Bennett Drive
   Fort Madison, Iowa 52627
   (319) 372-5432

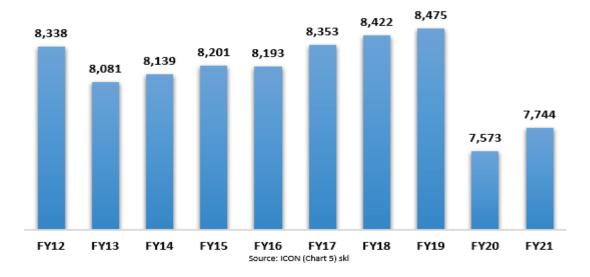
- North Central Correctional Facility
   Warden Bob Johnson
   313 Lanedale
   Rockwell City, Iowa 50579-7464
   (712) 297-7521
- Newton Correctional Facility Warden Kris Weitzell 307 South 60th Avenue, W Newton, Iowa 50208 (641) 792-7552
- 8 Iowa Medical and Classification Center 9 Warden Mike Heinricy 2700 Coral Ridge Avenue Coralville, Iowa 52241 (319) 626-2391

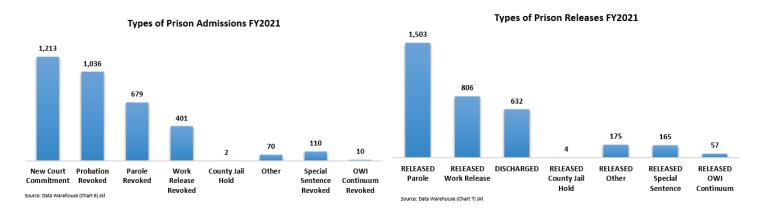
- 3 Clarinda Correctional Facility
   Warden Steve Weis
   2000 North 16th Street
   Clarinda, Iowa 51632
   (712) 542-5634
- Mount Pleasant Correctional Facility Warden Jay Nelson
   1200 East Washington Street Mount Pleasant, Iowa 52641 (319) 385-9511
- 9 Anamosa State Penitentiary Warden Jeremy Larson 406 North High Street Anamosa, Iowa 52205 (319) 462-3504



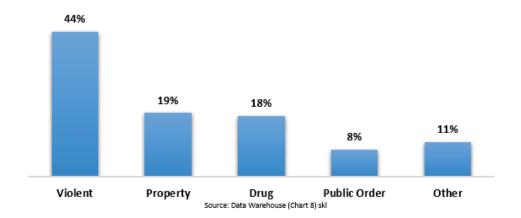
#### **Prison Population**

#### Prison Population - End of Fiscal Year





## Offense Types FY2021 Prison Offenders Served





	Perfo	rmance						
Performance Measure	Target	Actual	Performance Comments and Analysis					
Core Function	: Offende trea	r supervisio atment	n, custody and					
49-001 Number of Escapes (Prison and Residential)	0	Prison - 0 CBC - 776		0 FY18 R 860 FY18	FY19 Residential 969 FY19	1 FY20	776 FY21	
49-005 Number of Disturbances or Serious Incidents by Inmates (Prison)	0	1		Disturb 3 FY18		Serious Inc nates 3 FY20	ident by	
49-006 Number of Serious Injuries Caused to Staff (Prison)	0	12		Serio 7 FY18	7 7 FY19	Caused to S	taff 12 FY21	

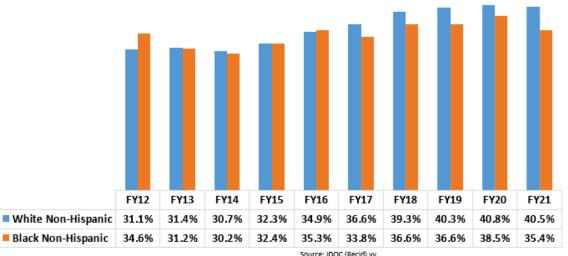


Performance							
Performance Measure	Target	Actual	Performance Comments and Analysis				
Service, Pro	duct or A	ctivity: R	isk Identification				
49100-002 Percent Inmates with Custody Assignment Per Risk Assessment Score (Prison)	90%	92%		Targe	et exceeded	by 2% in FY	′2021.
49100-004 Percent lowa Risk Assessments Completed	100%	100%			Target met	in FY2021.	
49100-005 Percent Required custody Classifications (Prison)	100%	100%		1	No change f	rom FY2020	).
Service, Proc	luct or A	ctivity: F	Risk Management				
49200-001 Recommendation Rate for Release by Parole Board (Prison)	85%	56%		100		dation Rate Parole Boo 57% FY20	
49200-002 Percent Technical Violations Resulting in Revocation to Prison	10%	20%				ns to Prison al Violation 27% FY20	



	Perfo	rmance		
Performance Measure	Target	Actual	Performance Comments and Analysis	
Service	, Product o	or Activity: Ba	asic Life Care	
49400-002 Number of Life Safety Violations (Prison, CBC and Central Office)	0	575		Safety violations were down from 802 in FY2020.
49400-003 Number of Serious Injuries, Accidents or Offender Deaths (Prison, CBC, Central Office and IPI)	0	309		Incidents remained about the same with 307 in FY2020 and 309 in FY2021.
49400-004 Number of Occurrences of Sexual Violence (Prison, CBC and Central Office)	0	48		Cases declined this fiscal year compared to 55 in FY2020.
Service, Product or Activ	vity: Pharm	aceuticals, C	vertime and Leased Farmland	
67200-001 Percent of Dollars Spent on Institution Pharmaceuticals (Prison)	3%	11%		Pharmaceuticals dramatically increased from 3% over the past 3 fiscal years.
67200-003 Correctional officer Overtime as a percentage of Payroll	2%	3%		Overtime ticked up 1% from FY2020.

#### Return Rate to Prison by Race



Source: IDOC (Recid) vv



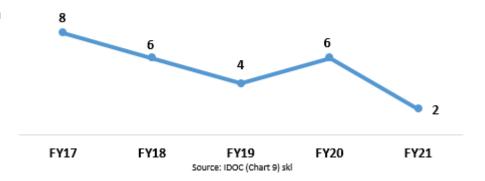
#### **Implementing the Prison Rape Elimination Act (PREA)**

Why this is important: It's about offender safety. PREA is a federal statute focused on sexual assault and victimization in juvenile facilities, prisons, jails, lockups, and other detention facilities. The goal of PREA is to prevent, detect, and respond to sexual abuser in detention and correctional facilities.

#### What we're doing about this:

All DOC institutions have completed and passed PREA audits that ensure compliance with PREA Standards. Audits are conducted every three years to ensure compliance.

#### Prison: Substantiated Offender on Offender Non-Consensual Sexual Acts



#### **Prison Suicides**

Why this is important: It's about providing basic life care for individuals in custody, and intervening effectively to prevent them from harming themselves.

#### What we're doing about this:

Staff training is key to prevention. Recognizing the warning signs of someone contemplating suicide, and intervening in an emergency situation are essential. Staff training goes beyond these basics to include recognition of and effective communication with individuals who have mental health issues. Regular screening for mental illness and provision of appropriate levels of care

#### **Prison Suicides**

ranging from acute units to integration within the general inmate population is also important in reducing suicide incidents.



#### lows Department of Corrections FY 2021 Financial Status Reports Through the Period Ending June 2021

		Department Revised Budget	Actual Revenues and Expenditures	Encumbrances	Actual Encumbrances	Percent (Actual of Budget)
	FTE Positions					
	Correctional Officer	1.384.00				
	Total Staffing	2,574.08				
	Resources Available					
048	Balance Brought Forward	633,465	120,573.00		120,573.00	0.19
05A	Appropriation	292,848,460	292,848,460.00		292,848,460.00	1.0
-	Appropriation Transfer					-
-	Legislative Adjustments	623,770	623,770.00	-	623,770.00	1.0
01R	Federal Support	34				
COOR .	Local Governments	287,000	221,603.11		221,603.11	0.7
OAR OGR	Intra State Receipts Reimbursement from Other Agencies	971,504	15,147,761.58 727,189.92		15,147,761,58 727,189,92	219.9
34R	Transfers - Other Agencies	462,147	1,022,372.61		1,022,372.61	2.00
01R	interest					_
01R	Fees, Licenses & Permits	607,640	746,698.36		746,698.36	1.2
01R	Refunds & Reimbursements	864,069	1,082,545.85		1,082,545.85	12
02R 03R	Sale of Equipment & Salvage Rents & Leases	105 631,286	430.96 311.526.78		430.96 311,526.78	0.4
04R	Agricultural Sales	-	310,463.70		311,02070	-
06R	Other Sales & Services					-
01R	Unearned Receipts			-		-
	Total Resources Available	297,932,786	312,852,932,17		312,852,932.17	1.0
	Funds Expended and Excumbered					
101	Personal Services-Salaries	236,553,630	230,757,043 13	-	230,757,043.13	0.9
02	Personal Travel (in State)	131,463	267,605.38		267,605.38	2.0
203	State Vehicle Operation	559,659	625,628 11	1,305.00	626,933,11	1.1
04	Depreciation	10,279	6,391.00		6,391.00	0.6
105	Personal Travel (Out of State) Office Supplies	18,374	4,631.15	2,490.00	4,631.15 257,449.63	12
02	Facility Maintenance Supplies	1,658,805	1,602,313.20	141,106.45	1,743,419.65	1.0
103	Equipment Maintenance Supplies	800,151	704,066.03	326,402.93	1,030,468,96	12
104	Professional & Scientific Supplies	936,079	1,421,958.15	50,592.28	1,472,550.41	1.5
106	Housing & Subsistence Supplies Ag Conservation & Horticulture Supply	2,188,973	2,537,069.07 77,359.06	122,030.36	2,650,096,43 77,788,66	1.2
908	Other Supplies	556,447	756,847.48	150,700.83	907,548.31	1.6
909	Printing & Binding	6	8.24		8.24	1.3
310	Drugs & Biologicals	8,347,927	8,652,039.59		8,652,039.59	1.0
311	Food Uniforms & Related Herrs	10,353,987	10,956,419.07	146,443.78	11,102,862.65	1.0
113	Postage	1,385,027	1,242,302.99	99,932.69	1,342,235,68 82,268,18	1.7
101	Communications	641,331	623,440.28	7,531.91	630,972.19	0.9
402	Rentalle	96,612	53,193.32	1,762.96	54,956.28	0.5
103	Utilities	9,219,301	8,705,246.98	258,232.47	8,963,479.43	0.9
105	Professional & Scientific Services  Outside Services	2,099,254 6,298,095	2,935,871.05 7,793,839.49	116,449.15 29,473.14	3,052,320.20 7,823,312.63	1.4
407	intra-State Transfers	256	4,731,367.28	20,473 14	4,731,367.28	18 481 9
408	Advertising & Publicity	21,852	29,490.30	173.08	29,663.38	1.3
409	Outside Repairs/Service	1,144,768	1,315,234.29	306,401.40	1,624,635.69	1.4
12	Auditor of State Reimbursements			24.505.00		
114	Reimbursement to Other Agencies ITD Reimbursements	6,200,246 2,135,400	5,608,834.26 1,642,979.28	31,505.00 7,040.00	5,640,339.26 1,650,019.28	0.9
17	Worker's Compensation	2,130,450	1,0-2,072.20	7,040.00		_
118	IT Outside Services	1,992,906	1,931,324.25		1,931,324.25	0.9
119	Intra Agency Reimbursement			-		-
133	Transfers - Auditor of State Transfers - Other Agencies Services	1,200	753.75 74,176.88		753.75 74,176.88	3.1
01	Equipment	74,784	820,648.19	180,681.75	1,001,329.94	13.3
8	Office Equipment	14,897	17,000.34		17,000.34	1.7
03	Equipment - Non-Inventory	177,485	903,768.25	240,311.08	1,144,079.33	6.4
10	IT Equipment	789,530	2,019,025.55	66,225.73	2,080,151.28	2.6
01	Other Expense & Obligations	2,827,086	464.13 2,551,022.85	36,081.48	454 13 2 588 004 33	0.9
04	Securities	6,233	(23,942.20)	30,901,40	(23,942.20)	(3.8
01	Licenses	11,636	9,777.60		9,777.60	0.8
8	Foes	116	120.00		120 00	1.0
05	Refunds-Other Capitals	100	1	1	**	-
-						
-	Balance Carry Forward Reversion	351,610				

## Iowa Department of Corrections FY 2021 Financial Status Reports Through the Period Ending June 2021

		Department Revised Budget	Actual Revenues and Expenditures	Encumbrances	Actual Encumbrances	Percent (Actual of Budget)
	FTE Positions					
	Correctional Officer Total Staffing	1,384.00 2,536.08				
	Resources Available					
048	Balance Brought Forward	118,181	118,181.00		116,181.00	1.00
05A	Appropriation	281,411,915	281,411,915.00		281,411,915.00	1.00
_	Appropriation Transfer Legislative Adjustments					_
201R	Federal Support	33				
202R	Local Governments	227,000	221,603.11		221,603.11	0.98
204R	Intra State Receipts	282,984	9,860,533.16		9,860,533,16	37.49
205R	Reimbursement from Other Agencies	3,306	053 630 50		053 600 00	2.00
234R 301R	Transfers - Other Agencies Interest	454,996	953,429.30	-	953,429,39	2.10
401R	Fees, Licenses & Permits	607,640	746,608,36		746,698.36	1.23
501R	Refunda & Reimbursements	819,069	1,061,945.85		1,061,945.85	1.30
602R 603R	Sale of Equipmers & Salvage Rents & Leases	105 631,286	430.96 311.526.78		430,96 311,526,78	0.49
604R	Agricultural Sales	55,450	211,000,10			_
606R	Other Sales & Services			-	-	-
701R	Unearned Receipts	•				-
	Total Resources Available	284,536,515	294,686,263.61		294,686,263.61	1.04
	Funds Expended and Encumbered					
101	Personal Services-Salaries	231,415,250	225,901,252.73		225,901,252.73	0.98
202	Personal Travel (in State)	116,718	264,664.79		264,864,79	2.27
203	State Vehicle Operation	540,111	609,738.63	1,305.00	611,043.63	1.13
204	Depreciation Personal Travel (Out of State)	10,278 5,868	6,391.00 4.631.15		6,391.00 4,631.15	0.60
301	Office Supplies	180,876	238,919.33	2,490.09	241,409,42	1.33
302	Facility Maintenance Supplies	1,658,805	1,602,313.20	141,106.45	1,743,419.65	1.05
303	Equipment Maintenance Supplies	800,151	704,066.03	326,402.93	1,030,468,96	1.25
304	Professional & Scientific Supplies Housing & Subsistence Supplies	936,079 2,188,973	1,421,958.15	50,592.26 122,030.36	1,472,550,41 2,650,099,43	1.57
307	Ag. Conservation & Hortsculture Supply	53,576	77,359.06	429.60	77,788.96	1.45
308	Other Supplies	556,080	748,085.44	150,700.83	898,786.27	1.60
300	Printing & Binding Oruge & Biologicals	8.347.927	8,652,039,50		8,652,039,59	1.04
311	Food	10,353,987	10,956,419.07	146,443.78	11,102,862.85	1.07
312	Uniforms & Related fame	1,385,027	1,242,302.99	90,932.69	1,342,235.66	0.97
313 401	Postage Communications	44,411 520,103	78,505.68 515,093.00	7,531,91	78,505.68 522,624.91	1.77
402	Rentals	98,612	53,193.32	1,762.96	54,956.28	0.56
403	Utilities	9,219,301	8,705,246.96	258,232.47	8,963,479,43	0.97
405	Professional & Scientific Services	2,089,253	2,895,855.65	116,449.15	3,012,304.80	1.44
406	Outside Services Intra-State Transfers	1,478,728	2,714,199.10	29,473,14	2,743,672.24	1.86
408	Advertising & Publicity	21,852	29,490.30	173.08	29,663.38	1.36
400	Outside Repairs/Service	1,144,768	1,318,234.29	306,401.40	1,624,635.60	1.42
412	Auditor of State Reimbursements	F 440 700	* *** *** ***	24 525 22	F 400 F34 30	
414	Reimbursement to Other Agencies ITD Reimbursements	5,410,720	5,458,026,39	31,505,00 7,040,00	5,489,531,39 1,619,856,50	0.77
417	Worker's Compensation	2,000,00		*,000		-
418	IT Outside Services	206				
419	Intra Agency Reimbursement		-	0.00		-
433	Transfers - Auditor of State Transfers - Other Agencies Services	3,840	60,280,47		60,280,47	15.70
501	Equipment	74,784	820,648,19	180,681.75	1,001,329,94	13.30
502	Office Equipment	14,895	17,000.34		17,000,34	1.14
503	Equipment - Non-Inventory IT Equipment	177,485 752,102	902,079.32 1,206,432.84	240,311.08 66,225,73	1,142,390,40	1.60
901	Claime	501	464 13	00,225.13	464.13	0.90
902	Other Expense & Obligations	2,827,011	2,550,907.10	36,981.48	2,587,688,58	0.90
804	Securities	*****	6.777.00			-
701	Licenses	11,636	9,777.60		9,777.60	1.04
705	Refunds-Other Capitals	100		:	-	-
						-
-	Belance Carry Forward Reversion					Ξ
	Total Expenses and Encumbrances	284,536,515	283,915,781.41	2,324,203.14	286,239,984,55	1.01
	Ending Balance				8,446,279.06	

**Ending Balance** 

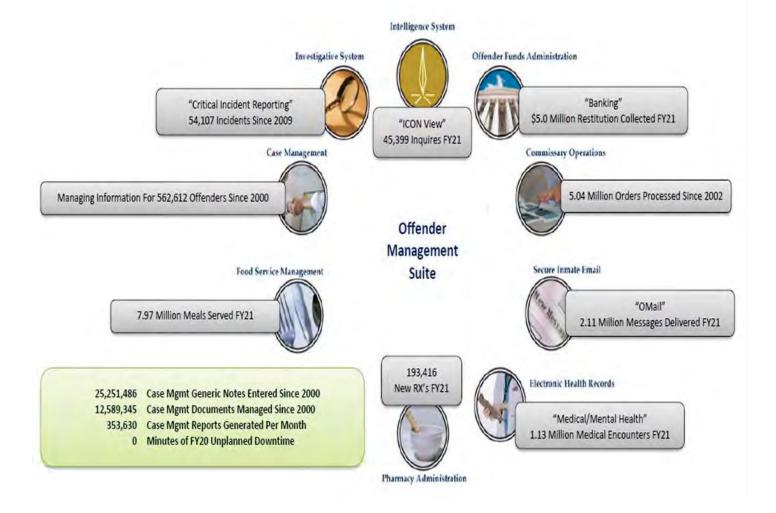
		Department Revised Budget	Actual Revenues and Expenditures	Encumbrances	Actual Revenues and Expenditures	Percent (Actual of Budget)
	FTE Positions					
	Residential Officer	291.62	282.17		282.17	100.12%
	Total Staffing	1,087.28	1,087.69		1,087.60	100.04%
	Resources Available					
04B	Balance Brought Forward	4,604,930.00	5,352,602.00	- 4	5,352,602.00	116.24%
05A	Appropriation	93,756,372.00	93,756,372.00		93,756,372.00	100,00%
=	Appropriation Transfer			-		-
-	Legislative Adjustments					_
201R	Federal Support	656,544.00	915,313.00		915,313.00	139.35%
2009	Local Governments	870,618.00	870,616.00		870,616.00	100.00%
204R 205R	Intra State Receipts	4,098,477.00 318,651.00	5,508,648.00		5,508,648.00	90.79%
234R	Reinbursement from Other Agencies Transfers - Other Agencies	318,001.00	269,300.00		282,300.00	90.79%
901R	Interest	45,600.00	30,120.00		30,120.00	66.05%
401R	Fees, Licenses & Permits	4,368,687.00	5,335,933.00	-	5,335,933.00	122.14%
400R	Tultion & Fees	15,000.00	******	-	*********	0.00%
501R 600R	Refunds & Reimbursements Sale of Equipment & Salvage	10,898,710.00	12,031,354.00	2	12,031,354.00	110.41%
503R	Rents & Leases		-		-	_
99408	Agricultural Sales		-			-
PROPER	Other Sales & Services		******	-		
704R	Other	254,000.00	861,894.00	-	861,694.00	339.25%
	Total Resources Available	119,885,887.00	125,014,025.00		125,014,025.00	104.28%
	Funds Expended					
101	Personal Services-Salaries	102,723,091.00	100,943,279.00	-	100,943,279.00	98.27%
202	Personal Travel (in State)	258,080.00	131,659.00	- 2	131,659.00	51.019
203	State Vehicle Operation	296,570.00	244,955.00	-	244,955.00	82.60%
204	Depreciation			-		-
205	Personal Travel (Out of State)	27,100.00	4,745.00	-	4,745.00	17.519
301 302	Office Supplies Facility Maintenance Supplies	292,000.00	232,119.00		232,119.00	79,409
303	Equipment Maintenance Supplies		-	-		_
304	Professional & Scientific Supplies	289,148.00	231,187.00		231,187.00	79.95%
306 307	Housing & Subsistence Supplies	336,500.00	342,694.00		342,694.00	101.849
308	Ag Conservation & Horisculture Supply Other Supplies	154,802.00	166,824.00	-	166,824.00	107.919
309	Printing & Binding					-
310	Druge & Biologicals			-		-
311	Food	1,810,641.00	1,423,486,00	-	1,423,486.00	78.629
312	Uniforms & Related herrs Postage	9,200.00	2,699.00		2,699.00	29.349
401	Communications	693,692.00	693,488.00		693,488.00	99.979
402	Rentals	718,862.00	709,550.00		709,550.00	98.70%
403	Utilities	1,357,539.00	1,266,724.00	-	1,268,724.00	93.46%
406	Professional & Scientific Services Outside Services	3,013,875.00	2,778,939.00 438,820.00	-	2,778,939.00 438,820.00	117.38%
407	Intra-State Transfers	*	-	-	-	-
408	Advertising & Publicity	3,800.00	7,239.00	-	7,239.00	190.50%
409	Outside Repairs/Service	1,657,173.00	1,629,131.00	-	1,629,131.00	98.319
412	Auditor of State Reimbursements Reimbursement to Other Agencies	900.00 444,822.00	410,386,00	-	410,386.00	92.269
416	ITS Reimbursements	433,805.00	451,339.00	-	451,339.00	104.049
417	Worker's Compensation	9,500.00	2,243.00		2,243.00	23.619
418	IT Outside Services			-		-
434 501	Transfers - Other Agencies Bervices Equipment	338,897.00	565,304.00		565,304.00	106,919
502	Office Equipment	17,700.00	21,500.00		21,500.00	121.479
503	Equipment - Non-Inventory	303,959.00	233,329.00	-	233,329.00	76.769
510	IT Equipment	1,154,077.00	1,013,584.00	-	1,013,584.00	87.839
801	Claims Other Eventure & Obligations	622 162.00	16,465.00	-	16,465.00	91.000
802 809	Other Expense & Obligations Bonds, Credit Union, Deferred Comp	522,152.00	427,949.00	0	427,949.00	81.901
705	Refunds-Other					
901	Capitale	676,606.00	431,221.00		491,221.00	63.53%
918	Balance Carry Forward	1,732,404.00	10,045,814.00		10,045,814.00	579.88%
	Reversion					



This represents an increase of \$12.46 average daily cost (11.7%) from FY2019. This is a result of the population reduction and increase in expenses due to COVID-19. During this pandemic, the population went from a high of 8,539 on March 13, 2020 to a low of 7,349 on September 2, 2020. Facilities also experienced an increase in various costs due to outbreaks including food, medical supplies and staff overtime.



#### **Iowa Corrections Offender Network (ICON)**



## Data Sharing Initiatives Federal, State and Local Agencies

County Attorneys (CJIS)

DPS Sex Offender Registry (CJIS)

DPS Rapsheet Records (CJIS)

DPS LiveScan Fingerprints

Law Enforcement Officer Photo (CJIS)

NLETS National Law Enforcement (CJIS)

SAS: Analytics Software and Solutions

Courts (CJIS)

VINE Victim Notification
DHS Child Care Assistance
DHS Child Support Recovery
DHS Family Investment
DHS Iowa Food Assistance
DHS Medicaid Fraud
Board of Parole

National Corrections Reporting Program
Internal Revenue Service
Social Security Administration
N-DEX FBI National Data Exchange
Immigration Services
Data Warehouse
Statewide Crime Code Table (CJIS)
County Jail Health Information Exchange



### **Iowa Corrections Offender Network (ICON)**

#### **Deployment Dates**

1999	Offender Funds Administration (Banking)
1999	Commissary Operations
2000	Case Management – Community
2002	Electronic Health Records
2003	Pharmacy Administration
2004	Case Management – Prisons
2007	Food Service Management
2008	Investigative System (CIRs)
2009	Intelligence System (ICON View)
2010	Secure Inmate Email (OMail)
2012	Case Management – PDA Integration
2013	Board of Parole Integration

#### **Active Offenders By Supervision**

27,771	Probation
8,396	Prison
4,922	Parole
2,721	Pretrial Release With Supervision
1,733	Special Sentence
1,118	Interstate Compact Probation
546	Work Release
359	Interstate Compact Parole
258	Federal
122	OWI Continuum
32	Prison Safekeeper
24	Prison Compact
7	Other

#### Outside Federal, State and Local Agencies with System Access

Governor's Office

Public Safety

Human Services (Child Support Recovery Unit)

**Attorney General** 

Board of Parole

Local Sheriff and Police Departments

Immigration and Customs Enforcement

Federal Probation/Parole Offices

Citizen's Aide/Ombudsman

Criminal and Juvenile Justice Planning

Inspection and Appeals

Insurance Fraud Bureau

Vocational Rehabilitation Services

Workforce Development

First Judicial District	Third Judicial District	Fifth Judicial District	Seventh Judicial District
314 East 6th Street	515 Water Street	1000 Washington Avenue	605 Main Street
Waterloo, Iowa 50704	Sioux City, Iowa 51103	Des Moines, Iowa 50314	Davenport, Iowa 52803
(319) 236-9626	(712) 252-0590	(515) 242-6600	(563) 322-7986
Second Judicial District	Fourth Judicial District	Sixth Judicial District	Eighth Judicial District
111 N. Sherman	801 South 10th Street	951 29th Avenue SW	1805 West Jefferson
Ames, IA 50010	Council Bluffs, IA 51501	Cedar Rapids, Iowa 52404	Fairfield, Iowa 52556
(515) 232-1810	(712) 325-4943	(319) 398-3675	(641) 472-4242

#### **2021 ANNUAL REPORT**

Iowa Department of Corrections Central Office 512 East 12th Street

Des Moines, IA 50139 Phone: 515-725-5701 Fax: 515-725-5799

E-mail: doc.information@iowa.gov DOC Web Address: www.doc.iowa.gov Annual Report prepared by: Johana Herdrich 515-725-0027

## **Mission:**

## **Creating Opportunities for Safer Communities**



Anamosa State Penitentiary	Iowa Correctional Institution for Women	Iowa State Penitentiary
406 North High Street	300 Elm Avenue SW	3 John Bennett Drive
Anamosa, Iowa 52205	Mitchellville, Iowa 50169	Fort Madison, Iowa 52627
(319) 462-3504	(515) 967-4236	(319) 372-5432
Clarinda Correctional Facility	Iowa Medical and Classification Center	Newton Correctional Facility
2000 North 16th Street	2700 Coral Ridge Avenue	307 South 60th Avenue, W
Clarinda, Iowa 51632	Coralville, Iowa 52241	Newton, Iowa 50208
(712) 542-5634	(319) 626-2391	(641) 792-7552
Fort Dodge Correctional Facility	Mount Pleasant Correctional Facility	North Central Correctional Facility
1550 L Street	1200 East Washington Street	313 Lanedale
Fort Dodge, Iowa 50501	Mount Pleasant, Iowa 52641	Rockwell City, Iowa 50579-7464
(515) 574-4700	(319) 385-9511	(712) 297-7521