

State of Iowa Hepatitis C Virus (HCV) End-of-Year 2020 Surveillance Report

Authorship - Bureau of HIV, STD, and Hepatitis



Acknowledgements

Suggested Citation:

Iowa Department of Public Health, Bureau of HIV, STD, and Hepatitis. *State of Iowa Hepatitis C Virus (HCV) End-of-Year 2020 Surveillance Report*. Des Moines: Iowa Dept. of Public Health, 2021. Web. https://idph.iowa.gov/hivstdhep/hep/resources.

Gov. Kim Reynolds Lt. Gov. Adam Gregg Kelly K. Garcia, Interim Director, IDPH

Report Contact Information:

Shane Sharer, M.S. Viral Hepatitis Epidemiologist

Phone: (515) 657-1129

Email: shane.sharer@idph.iowa.gov

Joyce Mbugua Data Program Manager

Phone: (515) 305-0225

Email: joyce.mbugua@idph.iowa.gov

Randy Mayer, M.S., M.P.H.

Chief, Bureau of HIV, STD, and Hepatitis

Phone: (515) 242-5150

Email: randy.mayer@idph.iowa.gov

Hepatitis C Virus (HCV) End-of-Year Surveillance Report: 2020 Table of Contents

Table of Contents

Executive Summary	4
Organization of the Surveillance Report	5
Definitions	5
Section 1: SOURCES OF DATA	6
Core HCV Surveillance Data	6
Co-infection with HIV and HCV	6
Population Data	7
Section 2: NARRATIVE SUMMARY	8
Iowans Diagnosed with Hepatitis C in 2020	8
Iowans Under 40 Diagnosed with Hepatitis C in 2020	9
Iowans Ever Diagnosed with HCV	9
Deaths of People with Hepatitis C	9
HIV and HCV Co-infection	9
Estimation of Prevalence of HCV in Iowa	10
Hepatitis C Surveillance Activities	10
Section 3: TABLES AND FIGURES	11
Table 3.1 Iowans Diagnosed and Reported with Chronic Hepatitis C in 2020	11
Table 3.2 Iowans Under 40 Diagnosed and Reported with Chronic Hepatitis C in 2020	12
Table 3.3 Iowans Diagnosed and Reported with Chronic HCV from 2000 through 2020	13
Table 3.4 Iowans Diagnosed & Reported with HIV and Chronic HCV, 2000 – 2020	14
Figure 3.1 Number of Iowans Diagnosed with Chronic HCV: 2000 - 2020	15
Figure 3.2 Number of Iowans Under 40 Years Old Diagnosed with Chronic HCV: 2000 - 2020	16
Figure 3.3 Number of Iowans Reported with Antibody-only or Confirmatory HCV Test Results	16
Figure 3.4 Diagnosis of HCV by Age Group in Iowans: 2000 through 2020	17
Figure 3.5 Iowans Diagnosed with HCV in 2020, by Age	18
Figure 3.6 lowans Diagnosed with HCV by Sex: 2000 through 2020	19
Figure 3.7 Deaths of HCV-positive Iowans: 2006 through 2020	20
Figure 3.8 Number of Iowans Diagnosed with HCV from 2000 through 2020	21
Figure 3.9 Rates of HCV per 100,000 Population by County of Residence at Diagnosis	22
Figure 3.10 Rates of Chronic HCV in Iowans Under 40 Years of Age per 100,000 Population	23
Section 4: Reporting patients with HCV in Iowa	25

Executive Summary

Here are a few points drawn from the 2020 hepatitis C (HCV) data:

- **lowans were diagnosed with chronic hepatitis C:** In 2020, 825 lowans were diagnosed with chronic hepatitis C, a 30% decrease in the number of people newly diagnosed with confirmed, chronic hepatitis C compared to 2019. The decrease was among people in the 'baby boomer' population as well as among those less than 40 years of age. The number of diagnoses in 2020 was well below the previous 5-year average of 1,502 diagnoses annually from 2015 to 2019.
- Sex: Approximately two-thirds (61%) of Iowans diagnosed with HCV in 2020 were males.
- **Birth cohort:** Forty-three (43) percent of people diagnosed with HCV in 2020 are 'baby boomers,' or those born between 1945 and 1965, while 30% of diagnoses were among people born after 1979.
- Race and ethnicity: Unlike for HIV and other sexually transmitted infections, there are no significant racial and ethnic disparities among Iowans diagnosed with HCV infection. Of all people diagnosed with HCV in 2020, 87% were non-Hispanic white, 4% of people were Hispanic/Latinx, 6% were non-Hispanic Black/African American, 2% were Asian, and less than 1% were other races. This closely mirrors the distribution of race and ethnicity in Iowa's population as a whole. Given the disparities seen in Iowa among other chronic diseases and infections, this lack of racial and ethnic disparities could indicate that minority populations may not have the same access to testing as white Iowans. Additionally, the lack of disparities may also reflect the increased association of HCV with use of methamphetamines in Iowa.
- People under 40 years of age diagnosed with hepatitis C: There were 250 people under 40 years of age diagnosed with chronic HCV in 2020, accounting for 30% of all diagnoses. This was similar to the rate reported in 2019. Total diagnoses among people under 40 decreased by 31% from the previous year. Diagnoses among people under the age of 40 are significant because they represent people more recently infected, and therefore more likely to be using drugs and in situations in which they could transmit HCV to drug-use partners. Of the 250 persons under the age of 40 who were eligible for follow up, 71% reported injection drug use as a mode of exposure.
- **Iowans diagnosed with HCV since 2000:** There have been 27,675 Iowans ever reported to IDPH with current or past HCV from 2000 through 2020. Of these, 20,780 had evidence of chronic HCV. The remaining 6,895 persons were reported to IDPH with a positive hepatitis C antibody result (indicating past or current infection) but no confirmation of chronic disease. Of those, it is estimated that 15% to 25% cleared the virus spontaneously, and the remaining 75% to 85% likely have or had chronic hepatitis C. Among Iowans ever diagnosed with chronic HCV, over a third (37%) were baby boomers at time of diagnosis, and 22% were under 40 years of age at diagnosis. Nearly two-thirds (64%) were male, and 89% were white, non-Hispanic people. It should be noted that race and ethnicity information were not reported for 34% of people diagnosed with HCV and reported to IDPH after 2000. However, the quality and completeness of reporting data have improved since 2015.
- **Iowans Diagnosed with HIV and HCV:** An analysis of co-infection of HIV and HCV revealed that 302 lowans had been reported to IDPH as having both HIV and chronic HCV. Among them, 227 (75%) were alive at the end of 2020, indicating that approximately 8% of people living with HIV have also been diagnosed with chronic HCV.

Organization of the Surveillance Report

This end-of-year report presents surveillance data on hepatitis C in Iowa. It describes hepatitis C for the state and of its population subgroups. There are four sections to the report: Section 1 describes data sources; Section 2 is a narrative summary with key highlights; Section 3 employs charts, graphs, and tables to illustrate trends; and Section 4 outlines the reporting requirements for hepatitis C in Iowa.

Definitions

Confirmed chronic HCV means the person has HCV RNA circulating in his or her blood, as confirmed by laboratory testing.

HCV antibody positive means that there is a presence of antibodies to HCV in a person's blood. This indicates that a person was exposed to viral hepatitis C and developed an infection, but approximately 15% to 25% of people will spontaneously clear the virus without treatment. Therefore, 75% to 85% of people with positive antibody tests likely have chronic HCV. An HCV RNA test (i.e., PCR) is needed to confirm chronic infection.

Section 1: SOURCES OF DATA

Core HCV Surveillance Data

<u>Iowa Disease Surveillance System (IDSS)</u>

HCV data are collected in the Iowa Disease Surveillance System, which is a web-based system designed to facilitate reporting, investigation, and surveillance of communicable diseases in Iowa. HCV is a reportable disease as defined by Iowa Code chapter 139A. Reports of HCV infection are submitted by local public health, private providers, laboratories, and others. IDSS is not a static database, as information on cases can be updated daily. Some records have incomplete data, which may include information about treatment, cure, or spontaneous clearing of the virus.

Hepatitis C test results in IDSS are defined by the following criteria:

Screening tests: (usually reported as positive or negative)

- HCV Antibody by enzyme immunoassay (EIA)
- Serology HCV antibody (EIA) (positive, negative, equivocal, or not reactive)
- Serology Anti-HCV antibody test (positive, negative, equivocal, or not reactive)
- Serology HCV IgG antibody (EIA) (positive, negative, equivocal, not reactive
- Serology HCV IgM antibody (EIA) (positive, negative, equivocal, not reactive

Confirmatory tests:

- Polymerase Chain Reaction (PCR) (detected, equivocal, indeterminate, not detected, not quantified, or not tested)
- Genotype (detected, not detected, or indeterminate)
- Serology RNA Qualitative (QL) (positive, negative, equivocal, or not reactive)
- Serology HCV RNA (positive, negative, or not done)
- Serology HCV DNA QL Log (positive, negative, equivocal, or indeterminate)

Diagnosis Date and Completeness of Surveillance Data

Only people diagnosed with hepatitis C in Iowa for whom last name, date of birth, sex, and date of diagnosis are known are included in this report. Evaluations of the surveillance system indicate that potentially significant numbers of Iowans with HCV may have never been reported to IDPH. In addition, these data do not include information on people who have contracted the virus, but who have not been diagnosed. Nationally, CDC estimates that approximately half of people with HCV are undiagnosed.

HIV and HCV Co-infection

lowans living with both HIV and HCV were determined by a match between IDSS and the Iowa enhanced HIV/AIDS Reporting System (eHARS). All people living with HIV who were first diagnosed while living in Iowa, or who have lived in Iowa at some point in time while living with HIV, or who have accessed care at an Iowa facility and have been reported to the IDPH, are included in eHARS. All reports of HCV as of December 31, 2020, were matched to HIV reports in eHARS. Matches were based on date of birth, last and first name. People reported in both databases were considered to be living with both HIV and HCV.

Population Data

The surveillance program has used the 2019 population estimates from the U.S. Census Bureau (http://www.census.gov) to calculate rates.

Section 2: NARRATIVE SUMMARY

Iowans Diagnosed with Hepatitis C in 2020

There were 825 lowans diagnosed with chronic hepatitis C (HCV) in 2020. This is a decrease of 348 people (30%) from 1,173 in 2019, and below the average of 1,502 for the previous five years (2015 through 2019). As seen in Figure 3.1, the annual number of people diagnosed with chronic HCV increased steadily from 2000 through 2015, and peaked at 1,697 diagnoses in 2015.

Case Status

Of the 825 lowans reported with past or current (chronic) HCV in 2020, 98% had evidence of a confirmatory (PCR) test indicating chronic HCV, while 17 (2%) had only antibody positive results reported to IDPH. An antibody test for HCV is essentially a screening test. It is estimated that 75% to 85% of lowans with positive antibody results developed chronic HCV, while 15% to 25% cleared the virus on their own. In addition, there were 2,034 lowans reported to the IDPH with a positive antibody result and a negative PCR result. These patients may have spontaneously cleared the virus, or had a false antibody positive result. For patients who had a positive antibody result, but were not exposed to HCV, the result was likely false positive. Patients with a rapid antibody result who were exposed to HCV, primarily through injection drug use, likely spontaneously cleared the virus during or after the acute infection phase.

<u>Sex</u>

In 2020, 61% of Iowans diagnosed with chronic HCV were males. An analysis of people diagnosed with HCV under the age of 40 reveals a similar distribution, with males representing 61% of diagnosed Iowans. Hepatitis C diagnoses among women under the age of 40 is important to note, as HCV can be transmitted perinatally by women to their infants.

Birth Cohort

Forty-one lowans (44%) diagnosed with HCV in 2020 were considered to be 'baby boomers,' or those born between 1945 and 1965, while 30% were people born after 1980 (under 40 years of age at diagnosis). About 28% of people diagnosed in 2020 were born between 1966 and 1979 (between the ages of 40 and 54 years of age at diagnosis). A significantly smaller percentage (1%) of people reported with HCV in 2020 were born before 1945.

Ethnicity and Race

Unlike for HIV and other sexually transmitted infections, there are not significant racial and ethnic disparities among lowans diagnosed with HCV. In 2020, 87% of people diagnosed with hepatitis C were non-Hispanic white, 6% were non-Hispanic Black/African American, 4% of people were Hispanic or Latinx, 2% were Asian, and 1% were other races. This closely matches the racial and ethnic distribution of lowans overall. However, given the racial disparities among people diagnosed with HCV reported nationally, it is possible that African Americans and other minorities are not being tested at the same rate as white lowans. On the other hand, HCV in lowa is associated with use of methamphetamine. People in lowa who were admitted for treatment of methamphetamine use at lowa's publicly funded treatment sites are more likely to be white than people who are treated for cocaine or heroin.

Iowans Under 40 Diagnosed with Hepatitis C in 2020

There were 250 lowans under the age of 40 who were diagnosed with chronic HCV in 2020, representing 30% of all lowans diagnosed. In 2019, people under the age of 40 with chronic HCV accounted for 31% of all diagnoses. Although the number of people under 40 decreased from 2019 to 2020, they accounted for a higher proportion of people with HCV diagnoses in 2020 indicating that diagnoses among baby boomers decreased more than diagnoses among people under 40. Among those under 40 years of age diagnosed in 2020, 3% were under 20 years of age, 10% were between the ages of 20 and 24, 26% were between 25 and 29 years of age, 30% were between 30 and 34 years of age, and 31% were between 35 and 39 years of age. An analysis of surveillance data indicated that, of the 250 persons under 40 who were eligible for follow up, 71% of people disclosed injection drug use to their health care providers. Race and ethnicity of lowans under 40 years of age diagnosed with HCV was similar to the overall population. Eighty-six percent of lowans under 40 diagnosed with HCV in 2020 identified as white, 5% identified as Latinx, 6% identified as Black/African American, and 2% identified as Asian.

Iowans Ever Diagnosed with HCV

There have been 27,675 Iowans ever reported to the IDPH with current or past HCV. Of these, 20,780 had evidence of chronic HCV. This means that a positive HCV RNA result was reported for these Iowans. Of the 6,895 Iowans reported to IDPH with only a positive hepatitis C antibody (screening) test result, it is estimated that 15 to 25% cleared the virus. The remaining 75 to 85% likely developed chronic hepatitis C. Among Iowans diagnosed with chronic HCV after 2000, over a third (37%) were 'baby boomers' at the time of diagnosis while 22% were under 40 years of age at diagnosis. Nearly two-thirds (64%) were male, and 89% were white and non-Hispanic. It should be noted that race and ethnicity information were not reported for 34% of people diagnosed with HCV and reported to IDPH since 2000. Active surveillance of hepatitis C did not begin at IDPH until 2015, and this limited the completeness of data reporting prior to that time.

Deaths of People with Hepatitis C

From 2000 to 2017, the number of Iowans with hepatitis C who died increased annually. There was a slight decrease in 2018, when there were 323 Iowans with hepatitis C who died. There were 3,439 Iowans with hepatitis C who died between 2000 and 2020. The number of deaths among Iowans diagnosed with hepatitis C decreased 7% from 2017 to 2018 and increased 15% from 2019 to 2020. The causes of deaths were not necessarily related to their hepatitis C diagnoses. Mortality related to HCV and among people living with HCV is likely to be underestimated, as death certificates often underreport HCV infection, and around half of people with HCV are undiagnosed.

HIV and HCV Co-infection

An analysis of Iowans with HIV and HCV revealed that 302 Iowans had been reported to the IDPH since 2000 as diagnosed with both HIV and chronic HCV. Among them, 227 (75%) were alive at the end of 2020, indicating that 8% of Iowans living with HIV have also been diagnosed with chronic HCV. Ryan White Part C clinics have been making concerted efforts to treat Iowans living with HIV for their HCV. HCV treatment is covered by the AIDS Drug Assistance Program (ADAP) for people who have HIV and meet the program's income guidelines (< 400% of Federal Poverty Level). Most people who have been diagnosed with HIV and HCV, 78%, were males, and white, non-Hispanic, 62%. It is important to note that while only 6% of Iowans diagnosed with HCV identify as Black or African American, 23% of Iowans

with both HIV and HCV are Black or African American. This may provide further evidence that testing for HCV among Black/African American Iowans needs to be increased.

Estimation of Prevalence of HCV in Iowa

As of December 31, 2020, there have been 27,675 Iowans reported to IDPH with past or current (chronic) hepatitis C infection. Among these Iowans, 20,780 had evidence of chronic infection, while 6,895 had only positive antibody (screening) results reported. The Centers for Disease Control and Prevention estimate that 15 to 25% of people with HCV clear the infection spontaneously, so it is likely that 75 to 85% of the 6,895 persons with only antibody results may actually have chronic HCV infection. In addition, CDC estimates that about 40% of people with HCV have not yet been diagnosed.¹ That gives a prevalence estimate of 64,878 Iowans with chronic hepatitis C infection. However, this estimate includes those who may have been treated and cured of chronic hepatitis infection.

Hepatitis C Surveillance Activities

Active public health surveillance of hepatitis C virus began in 2015 at the Iowa Department of Public Health in the Bureau of HIV, STD, and Hepatitis. At that time, the IDPH conducted surveillance follow up with healthcare providers of Iowans diagnosed with HCV who were 30 years of age or younger to collect information on injection drug use behavior. The cutoff age of 30 was chosen because other states were reporting increases in diagnoses in people 30 and under. However, analyses of Iowa's hepatitis C surveillance data indicate that Iowans aged 30 to 39 years were also experiencing increases in diagnoses, potentially associated with the expanding number of people who inject drugs related to the opioid epidemic. Therefore, the cutoff age for HCV surveillance follow up was increased to 39, effective January 1, 2017.

Starting January 1, 2018, the IDPH began surveillance follow up with healthcare providers for all lowans reported to IDPH with hepatitis C positive test results who did not have evidence of a confirmatory test. The purpose of this follow up is to educate health care providers on testing recommendations and encourage them to provide the confirmatory testing to patients. If health care providers cannot reach a patient, a viral hepatitis epidemiologist at IDPH will attempt to contact the patient directly to discuss options for confirmatory testing.

 $^{^1\,}https://www.cdc.gov/nchhstp/newsroom/docs/factsheets/Hepatitis-c-by-the-numbers.pdf~Published~online.$

^{2.} doi: 10.1371/journal.pone.0101554

Section 3: TABLES AND FIGURES

Table 3.1 Iowans Diagnosed and Reported with Chronic Hepatitis C in 2020

Characteristics	Iowans Diagnosed with Chronic HCV	
	Number	(%)
Sex at Birth		
Male	504	(61)
Female	321	(39)
Age at Diagnosis		
Under 20 years of age	7	(1)
20 – 29 years of age	90	(11)
30 – 39 years of age	153	(19)
40 – 49 years of age	140	(17)
50 – 59 years of age	211	(26)
60 – 69 years of age	183	(22)
70 years of age and older	41	(5)
Birth Cohort Year		
Under 40 years of age (0 – 39 years of age)	250	(30)
Baby Boomers (55 – 75 years of age)	334	(40)
Born before 1945 (76 years of age and older)	12	(2)
All other ages (40 – 54 years of age)	229	(28)
Ethnicity/Race		
Hispanic/Latino, All Races	33	(4)
Not Hispanic, White	720	(87)
Not Hispanic, Black/African American	51	(6)
Not Hispanic, Asian	15	(2)
Not Hispanic, Native Hawaiian/Pacific Islander	0	-
Not Hispanic, American Indian/Alaska Native	6	(1)
Not Hispanic, Multi-race	0	-
Totals – Confirmed HCV	825	(100)
Case Status		
Confirmed HCV (positive confirmatory result)	825	
Past or current HCV (positive screening test)	17*	
Totals – Confirmed and unconfirmed	842	

^{*} Data for 17 people are not included here as they have not been confirmed as living with HCV.

Table 3.2 Iowans under Age 40 Diagnosed and Reported with Chronic Hepatitis C in 2020

Characteristics	People reported with HCV Diagnosis	
	Number	(%)
Sex at Birth		
Male	153	(59)
Female	97	(41)
Age at Diagnosis		
Under 20	7	(3)
20 – 24	25	(10)
25 – 29	65	(26)
30 – 34	76	(30)
35 – 39	77	(31)
Reported Injection Drug Use		
Yes	177	(71)
No	45	(18)
Unknown	24	(10)
Not Assessed (patient under age 13)	4	(2)
Ethnicity/Race		
Hispanic/Latino, All Races	12	(5)
Not Hispanic, White	214	(86)
Not Hispanic, Black/African American	16	(6)
Not Hispanic, Asian	4	(2)
Not Hispanic, Native Hawaiian/Pacific Islander	0	(0)
Not Hispanic, American Indian/Alaska Native	4	(2)
Not Hispanic, Multi-race	0	(0)
TOTALS – CONFIRMED HCV	250	(100)
Case Status		
Confirmed HCV (positive confirmatory result)	250	
Past or current HCV (positive screening test)	2*	
TOTALS — CONFIRMED AND UNCONFIRMED	252	

^{*} Data for 2 people are not included here as they have not been confirmed as living with HCV.

Table 3.3 Iowans Diagnosed and Reported with Chronic HCV from 2000 through 2020

Characteristics	People reported	
	with HCV [
Const Plat	Number	(%)
Sex at Birth	42.242	(CA)
Male	13,313	(64)
Female	72,81	(35)
Unknown	182	(1)
Other	4	(<1)
Age at Diagnosis	4.540	(22)
Under 40 years of age	4,549	(22)
Under 20 years of age	203	(1)
20 – 29 years of age	1,710	(8)
30 – 39 years of age	2,636	(13)
40 – 49 years of age	4,408	(21)
50 – 59 years of age	7,586	(37)
60 – 69 years of age	3,596	(17)
70 years of age and above	641	(3)
Birth Year		
Under 40 (0 – 39 years of age)	4,549	(22)
Baby Boomers (55 – 75 years of age)	7,701	(37)
Born before 1945 (76 years of age and older)	316	(1)
All other ages (40 – 54 years of age)	8,214	(40)
Ethnicity/ Race*		
Hispanic/Latino, All Races	375	(3)
Not Hispanic, White	12,250	(89)
Not Hispanic, Black/African American	799	(6)
Not Hispanic, Asian	146	(1)
Not Hispanic, Native Hawaiian/Pacific Islander	8	(<1)
Not Hispanic, American Indian/Alaska Native	112	(1)
Not Hispanic, Multi-race	30	(<1)
Diagnosed with HIV and Chronic HCV		
Diagnosed with HIV and HCV, Alive	227	(75)
Diagnosed with HIV and HCV, Deceased	75	(25)
Case Status		
Confirmed HCV (positive confirmatory result)	20,780	-
Past or current HCV (positive screening test)	6,895	-
TOTAL	20,780	(100)

^{*}Race and ethnicity data were missing for 34% (n=7,060) of case reports from 2000 through 2019. The percentages for racial and ethnic groups were calculated using a denominator of 13,720.

Table 3.4 Iowans Diagnosed & Reported with HIV and Chronic HCV, 2000 – 2020

Characteristics	People Co-Infected	
	Number	(%)
Sex at Birth		
Male	236	(78)
Female	66	(22)
Birth Cohort Year		
Born after 1981	37	(12)
Born between 1966 and 1980	97	(32)
Born between 1945 and 1965 (Baby Boomers)	165	(55)
Born before 1945	3	(1)
Ethnicity/ Race		
Hispanic/Latino, All Races	23	(8)
Not Hispanic, White	188	(62)
Not Hispanic, Black/African American	70	(23)
Not Hispanic, Asian	4	(1)
Not Hispanic, Native Hawaiian/Pacific Islander	0	-
Not Hispanic, American Indian/Alaska Native	0	-
Not Hispanic, Multi-race	17	(7)
Vital Status (as of Dec. 31, 2020)		
Alive	227	(75)
Deceased	75	(25)
TOTALS	276	(100)

Trends in Iowans Diagnosed with Hepatitis C

Number of Iowans Diagnosed with Chronic HCV

Diagnoses of chronic hepatitis C infection peaked in 2015 at 1,697 cases. The number of lowans diagnosed with chronic, confirmed hepatitis C in 2020 (825) is well below the 5-year average of 1,502 (2015 through 2019), and a 30% decrease since 2019. The decreased experienced in 2020 was among all age cohorts.

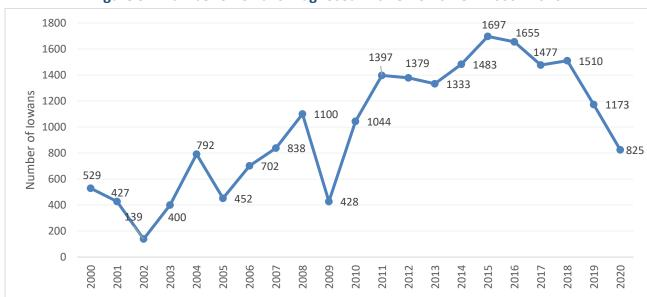


Figure 3.1 Number of Iowans Diagnosed with Chronic HCV: 2000 - 2020

Number of Iowans Under 40 Diagnosed with Chronic HCV

There were 250 lowans under 40 years of age diagnosed with chronic HCV in 2020, representing 30% of all lowans diagnosed. The number of diagnoses represents a 31% decrease compared to 2019, and it remains below the peak of 486 reached in 2016.

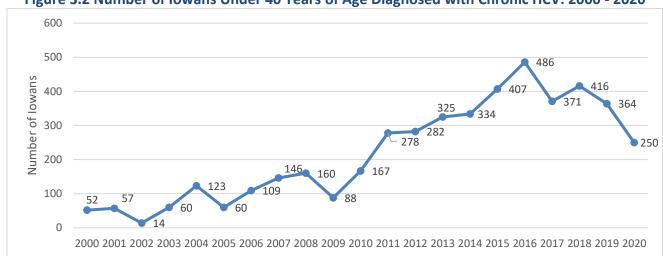


Figure 3.2 Number of Iowans Under 40 Years of Age Diagnosed with Chronic HCV: 2000 - 2020

Proportion of Iowans Reported with Confirmed or Unconfirmed (Antibody) HCV

To determine whether a person has chronic HCV, a confirmatory (i.e., RNA PCR) test must be administered. In 2020, 98% of the 825 Iowans reported to the IDPH with HCV had evidence of a positive confirmatory test, while 2% of Iowans had only screening (antibody) results reported. Beginning in January 2018, the IDPH began following up with medical providers who report patients with a hepatitis C antibody positive result without evidence of a confirmatory result. The purpose of this follow up is to inform providers of the testing algorithm for hepatitis C to ensure all Iowans with a hepatitis C positive screening result receive confirmatory testing.

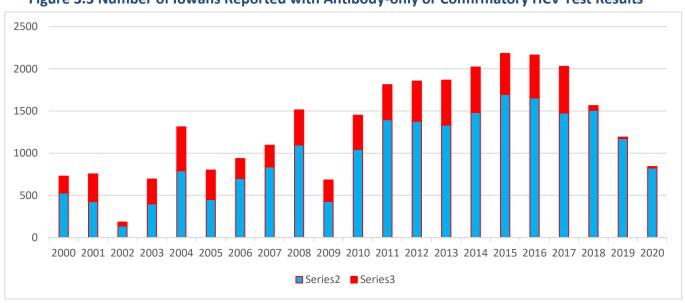


Figure 3.3 Number of Iowans Reported with Antibody-only or Confirmatory HCV Test Results

Number of Iowans Reported with Chronic HCV by Age Group

The largest single group of people who are diagnosed with hepatitis C had been those aged 50 to 59 years. However, this age group has seen a fairly continuous decrease in diagnoses since the peak in 2015. As of 2020, lowans under the age of 40 have become the group with the most diagnoses. There were 250 lowans under 40 diagnosed with chronic HCV in 2020, which was a 31% decrease compared to 2019, but still was the most of any age group represented below. There were 140 lowans ages 40 to 49 diagnosed with chronic HCV in 2020, representing a 20% decrease from 2019. lowans between 50 and 59 years of age experienced 211 diagnoses in 2020, representing a 37% decrease from 2019. lowans 60 to 69 older experienced a 29% decrease in diagnoses in 2020, with 183 diagnoses. lowans 70 years of age and above experienced no decrease in diagnoses from 2019 to 2020, with 41 diagnoses.

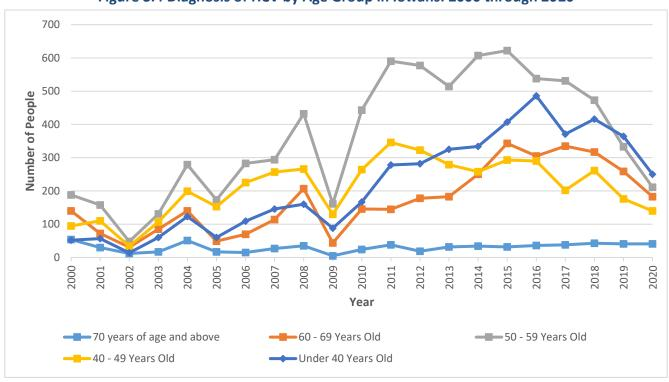
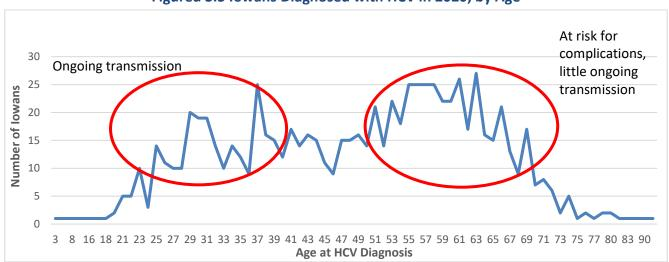


Figure 3.4 Diagnosis of HCV by Age Group in Iowans: 2000 through 2020

Age at Diagnosis of HCV in 2020

A distribution of Iowans diagnosed with HCV in 2020 by age reveals the two groups of Iowans on which we have focused in this report. Iowans under 40 years of age at diagnosis with HCV represent those who likely contracted the virus from current or recent injection drug use and who are likely at risk for transmitting to others, although they are less likely to have yet experienced health complications related to HCV. Iowans older than 50 years of age diagnosed with HCV are more likely to have acquired the virus decades ago and are at higher risk for immediate health complications. Many of these "baby boomers" may have ceased injecting drugs years previously.



Figured 3.5 Iowans Diagnosed with HCV in 2020, by Age

Number of Iowans Diagnosed with Chronic HCV in 2020, by Sex

Hepatitis C virus disproportionately impacts males in Iowa. From 2000 through 2020, there were about 1.9 males diagnosed for every female diagnosed. This gap has narrowed since 2016. It's important to note that this ratio varies by age, as well. For people aged 40 years and or younger, there were only 1.4 males diagnosed to every female diagnosed.

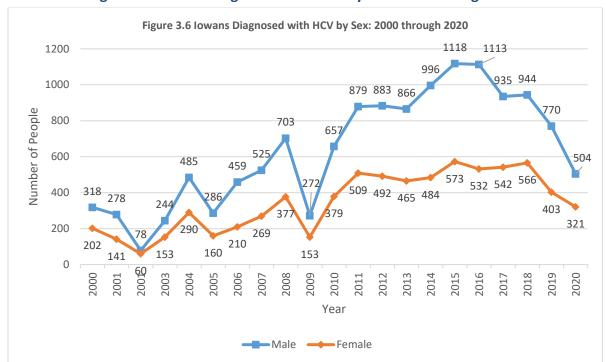


Figure 3.6 Iowans Diagnosed with HCV by Sex: 2000 through 2020

Deaths of Iowans with Hepatitis C

The number of Iowans with hepatitis C who died has increased fairly steadily since 2000. There was a slight decrease in 2018, when there were 323 Iowans with hepatitis C who died. Deaths are discovered by matching the HCV surveillance data with Vital Records at IDPH and with the National Death Index at CDC. An analysis of death certificate data indicated that between 2000 and 2020, there were 3,439 Iowans who died from hepatitis C-related causes, meaning that hepatitis C was listed on the death certificate. Mortality from hepatitis C is likely underestimated, as death certificates often underreport HCV infection, and approximately half of all people with hepatitis C are undiagnosed.

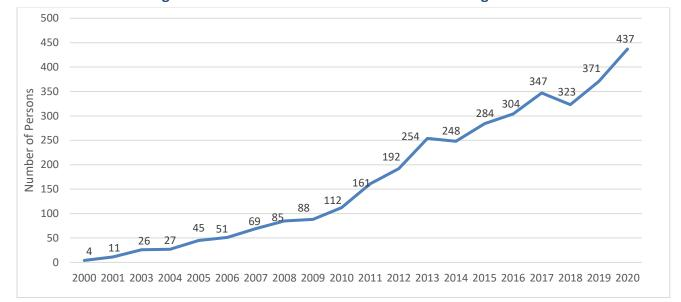


Figure 3.7 Deaths of Iowans with HCV: 2000 through 2020

Iowans Diagnosed with HIV and Chronic HCV

In the United States, it is estimated that 25% of people with HIV also have hepatitis C^2 . Co-infection with HIV and HCV is particularly common among people who inject drugs. Iowa is a low-prevalence state for HIV disease. At the end of 2020, there were 3,012 people diagnosed and living with HIV in Iowa. People who inject drugs represented 14% of people diagnosed with HIV in 2018, 14% in 2019, and 21% in 2020.

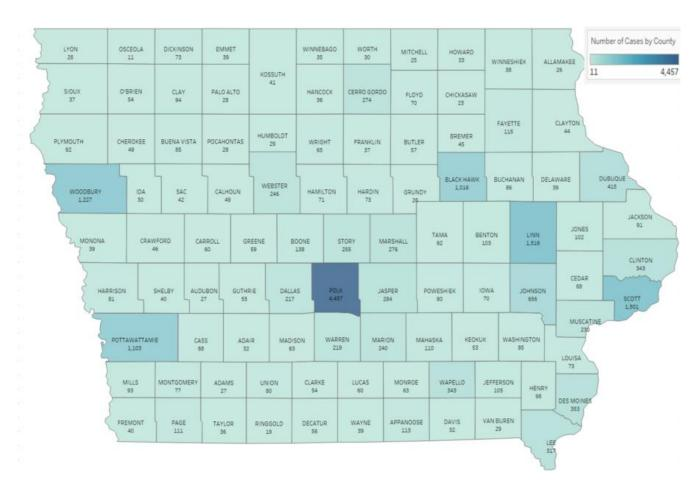
To ascertain co-infections of HIV and HCV among Iowans, the HIV surveillance system was matched with the HCV surveillance system for Iowans diagnosed through 2020. A total of 302 persons were ever reported to IDPH as having both HIV and chronic HCV. Of those people, 227 were alive at the end of 2019 and living in Iowa, indicating that 8% of Iowans with HIV have also been diagnosed with chronic HCV. This is likely an underestimate, as previous analyses have indicated that up to half of people co-infected have not been reported to IDPH as being diagnosed with HCV. The majority of people who have both HIV and HCV, 78%, were males, and white non-Hispanic, 62%. However, 23% of people who were co-infected with HIV and HCV were Black or African American. This relatively high proportion may indicate that HCV infections among Black/African American Iowans without HIV are being missed. This may be the case if Black and African American Iowans are not being tested for HCV at the same rate as white Iowans.

Distribution of Iowans Diagnosed with Chronic HCV

² Centers for Disease Control and Prevention. (2015) HIV/AIDS and Viral Hepatitis. Retrieved from www.cdc.gov.

The map below shows the county of residence for Iowans reported with chronic HCV from January 1, 2000, through December 31, 2020. It indicates the counties where people were living at the time of diagnosis. There were 772 Iowans reported without residence information, so this map reflects 20,008 out of the 20,780 Iowans who have been reported with hepatitis C. The ten most populous counties are home to 59% of Iowans who have been reported with HCV. This compares to 52% of Iowans who live in those ten counties (Black Hawk, Dallas, Dubuque, Johnson, Linn, Polk, Pottawattamie, Scott, Story, and Woodbury).

Figure 3.8 Number of Iowans Diagnosed with HCV from 2000 through 2020, by County of Residence at Diagnosis



Prevalence of HCV in Iowa

Figure 3.9 shows the prevalence of HCV per 100,000 population by county for people diagnosed from January 1, 2000, through December 31, 2020. Rates were calculated based on counties where persons were living at the time of diagnosis. Woodbury County (Sioux City) in northwest Iowa and Pottawattamie County (Council Bluffs) is southwest Iowa have the highest rates at 1,190 and 1,183 cases of HCV per 100,000 population, respectively. These are followed by Wapello County (Ottumwa) and Lee County (Keokuk) in far southeast Iowa. The state's overall prevalence is 634 cases per 100,000 population.

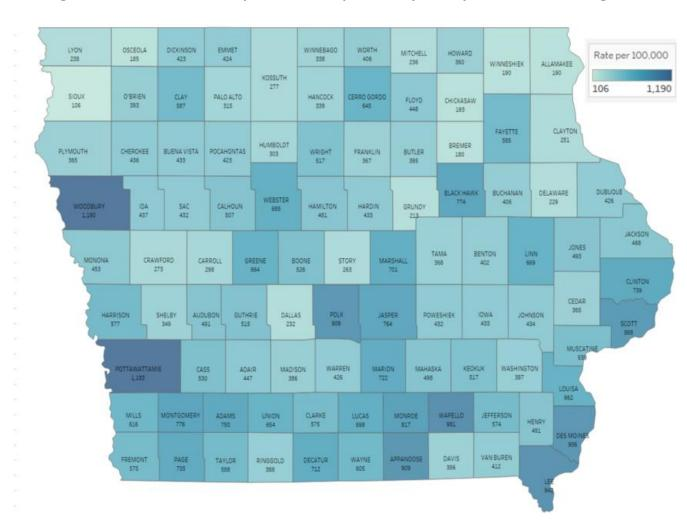


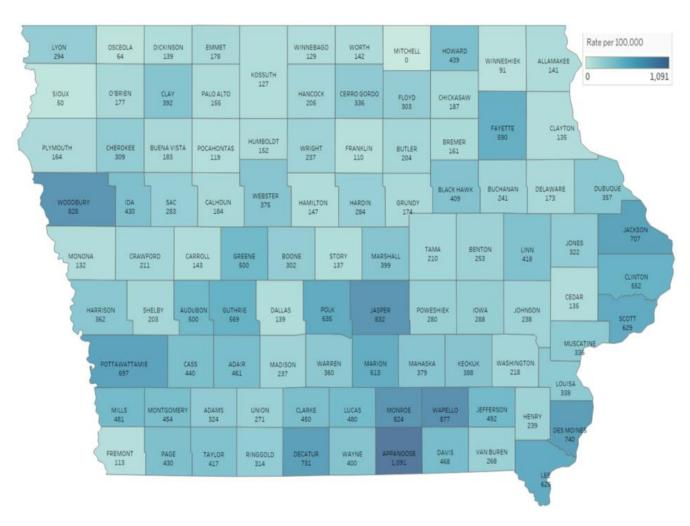
Figure 3.9 Prevalence of HCV per 100,000 Population by County of Residence at Diagnosis

State of Iowa Chronic HCV Rate: 638 per 100,000 population County populations are based on the 2019 U.S. Census estimates

Prevalence of HCV in Iowans Under 40 Years of Age

Figure 3.10 shows the prevalence of chronic HCV diagnoses per 100,000 population for Iowans between 15 and 39 years of age who were diagnosed from January 1, 2000, through December 31, 2020. It indicates counties where persons were living at the time of diagnosis. While Appanoose County (Centerville) in southcentral Iowa has the highest prevalence of people with HCV (1,091 per 100,000 pop), a slightly different pattern of counties emerges when only people under the age of 40 at time of diagnosis are considered. Woodbury County (Sioux City) in Northwest Iowa has the second highest prevalence at 828 per 100,000 population, followed by Wapello (Ottumwa) and Jasper (Newton) at 877 and 832 cases per 100,000 population, respectively.

Figure 3.10 Prevalence of Chronic HCV in Iowans Under 40 Years of Age per 100,000 Population by County of Residence at Diagnosis



Many of these counties with higher prevalence of HCV among people under the age of 40 are at higher risk of rapid dissemination of HIV and HCV. This could lead to an outbreak of HIV and HCV similar to what was observed in Scott County, Indiana, beginning in 2014. IDPH has conducted an assessment of counties that are most vulnerable to outbreaks of HIV and HCV. The study also looks at counties most vulnerable to opioid overdoses among their residents. The report, <u>lowa County-level Vulnerability Assessments for Risk of Opioid Overdoses and Rapid Dissemination of HIV and Hepatitis C</u>, ranks Iowa's 99 counties on their risks of outbreaks of HIV or HCV and on their risks to opioid overdoses among their residents. The study developed an index of risk using 17 indicators found to be associated with HCV diagnoses. Wapello, Appanoose, Des Moines, Lee, and Pottawattamie were the five counties found to be most at risk of HIV and HCV outbreaks.

Section 4: Reporting patients with HCV in Iowa

All forms of viral hepatitis are reportable to the Iowa Department of Public Health (IDPH), pursuant to <u>Iowa Code section 139A.3</u>. Below are detailed the reportable events related to hepatitis C.

What laboratory results should be reported?

- 1. Screening tests: Anti-HCV: Positive or reactive only
 - a. HCV Antibody by EIA antibody
 - b. Serology HCV antibody (EIA)
 - c. Serology Anti-HCV antibody test
 - d. Serology HCV IgG antibody (EIA)
 - e. Serology HCV IgM antibody (EIA)
- 2. Confirmatory Testing: HCV RNA, NAT, PCR, and Genotyping: All results
 - a. Polymerase Chain Reaction (PCR) (detected, equivocal, indeterminate, not detected, not quantified, or not tested)
 - b. Genotype (detected, not detected, or indeterminate)
 - c. Serology RNA Qualitative (QL) (positive, negative, equivocal, or not reactive)
 - d. Serology HCV RNA (positive, negative, or not done)
 - e. Serology HCV DNA QL Log (positive, negative, equivocal, or indeterminate)

Medical providers who diagnose people with HCV (acute or chronic) <u>and</u> laboratories who find positive results for viral are required to report. Many laboratories now have automated processes (e.g., Electronic Laboratory Reporting) to report their results. The technology for automated reporting from medical providers is not fully developed at this time.

The most common method of reporting by medical providers is by completing the form titled, "<u>lowa Disease Reporting Card</u>" located at <u>this link</u>. The form may be faxed in to the number located at the top of the form. For questions, please contact Shane Scharer at (515) 657-1129.

See http://idph.iowa.gov/hivstdhep/hep for this report.