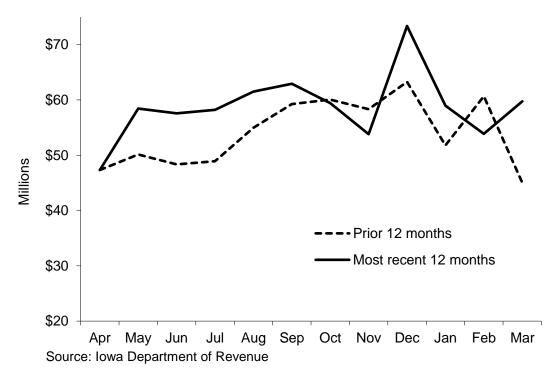


Fuel Tax Monthly Report for March 2022

The Iowa Fuel Tax Monthly Report presents the gross gallons of fuel delivered by Iowa licensed Suppliers, Blenders, Importers, Restrictive Suppliers, and Liquefied Petroleum Gas/Compressed Natural Gas Dealers and Users. The report is published on the Motor Fuel monthly reports page of the <u>Iowa Department of Revenue website</u>. Each month's report is available no later than the last working day of the month following the tax reporting period it covers.

Page 3 of the report shows monthly collections for ten fuel types and collections from prior tax periods reported as accounts receivable. Fiscal Year-To-Date and Prior Fiscal Year-To-Date collections, refunds, credits, and collections less refunds and credits are also provided. While refund claims can be filed throughout the year, credits are claimed once annually on income tax returns.

Figure 1 compares monthly net collections across the last 24 months. In March 2022, collections were \$48.7 million, 2.9 percent higher than March of last year. Year-over-year motor fuel net collections increased by 0.3 percent and collections on diesel increased by 7 percent. Monthly collections were higher than prior year numbers in 9 of the last twelve months. Because the number of taxable gallons may be reported in a month other than that for which taxes are remitted, net collections do not necessarily reflect the number of taxable gallons sold in the month. In March 2022, taxable gallons of motor fuel were 5.9 percent lower than in the previous March; taxable gallons of diesel were 2.9 percent lower than in the prior March.



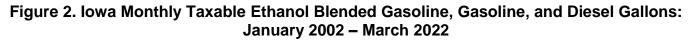


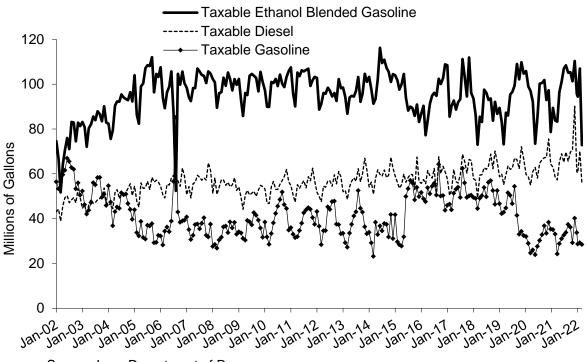
Collections and gallon amounts contained in this report are from the Supplier/Terminal or "Rack" level, not the retail level. Further blending of products may occur along the fuel distribution chain. This is the

case for most E15 or Higher (gasoline blended with 15 percent of ethanol or higher percentages) gallons, so the gallons reported for this fuel type are far below the number of retail gallons sold in Iowa.

Page 4 of the report shows gross gallons and taxable gallons by fuel type. Exported gallons account for most of the difference between gross and taxable amounts since lowa exports well over half of the ethanol blended gasoline produced in the state.

In 2002, taxable sales of ethanol blended gasoline and gasoline were roughly equal. As Figure 2 shows, demand shifted over the next several years to ethanol blended gasoline, except for September 2006 when a temporary price change drove a brief reversal. Between 2005 and early 2015, ethanol blended gasoline accounted for a monthly average of 73 percent of taxable gallons of motor fuel. For the period since June 2015, the monthly average percentage of taxable gallons reported as ethanol blended gasoline is 68.5 percent, reflecting a change in the manner in which the types of taxable gallons are reported by suppliers. Comparisons of ethanol blended gasoline's share of total taxable gallons over time should be made with attention to this limitation. In March 2022, gallons of ethanol blended gasoline represented 71.9 percent of motor fuel taxable gallons.





Source: Iowa Department of Revenue

The report also shows a breakdown of the refund dollar amounts by claim type for the month. Refunds are claimed against taxes paid on fuel that is used for non-taxable purposes, such as agricultural or commercial non-highway uses. Refunds are also claimed for excess tax on blended fuel and denaturing alcohol. The excess tax on blended fuel refund results when a blender purchases gasoline taxed at 30.4 cents per gallon and collects tax on the resulting ethanol blended gasoline at 24.0 cents per gallon. Therefore, the additional 6.4 cents paid on the gasoline is eligible for refund; similarly for the 2.4 cent gap between taxes on diesel and B11 or higher blends. The denaturing alcohol refund applies when the denaturant (gasoline) taxed at 30.4 cents per gallon is blended with food grade alcohol to produce ethanol blended gasoline E15 or Higher. When a refund of Iowa fuel tax is granted for non-taxable usage, those gallons become subject to Iowa sales tax, unless a sales tax exemption applies. Sales tax collected on those gallons is included at the bottom of the final page of the monthly report.

Iowa Department of Revenue Fuel Tax Monthly Report For Gallons Reported on Returns Filed in March 2022

MOTOR FUEL

Detailed Collections	Gasoline \$8,867,460	E10 to E14 \$23,941,076	E15 or Higher \$1,516,058	Aviation Gasoline \$7,963	
Collections	Total Remitted	\$34,332,557			
Permit Refunds	Total Refunded	\$3,865,351			
Collections Less Permit Refur	nds	Current Month \$30,467,206	Fiscal YTD \$344,889,922	Prior FYTD \$321,106,290	Change 7.41%
SPECIAL FUEL					
Detailed Collections		Aviation Jet	Diesel	B11 or Higher	
		\$130,842	\$18,529,604	\$1,118,994	
Collections	Total Remitted	\$19,779,440			
Permit Refunds	Total Refunded	\$666,110			
Collections Less Permit Refur	nds	Current Month \$19,113,330	Fiscal YTD \$188,943,166	Prior FYTD \$178,957,342	Change 5.58%
LPG, LNG, & CNG					
Detailed Collections		LPG	LNG	CNG	
		\$29,469	\$0	\$53,684	
Collections	Total Remitted	\$83,153			
Permit Refunds	Total Refunded	\$2,170			
Collections Less Permit Refur	nds	Current Month \$80,983	Fiscal YTD \$675,572	Prior FYTD \$644,525	Change 4.82%
MISC. & ACCOUNTS REC	EIVABLE				
Detailed Collections		Miscellaneous	s Accounts Receivable		
		\$0	\$0	-	
Collections	Total Remitted	\$0			
		Current Month	Fiscal YTD	Prior FYTD	Change
Misc. & Account Receivable		\$0	\$61,769	\$2,194,763	-97.19%
TOTAL					
Collections		Current Month \$54,195,150	Fiscal YTD \$572,238,616	Prior FYTD \$537,368,539	Change 6.49%
Refunds Permit Refunds Including Inte	rest	\$4,533,722	ψ072,200,010	<i>фоот</i> ,000,000	0.4070
Motor Fuel Individual/Corpora		\$939,234			
Total Refunds and Credits		\$5,472,956	\$39,847,037	\$36,648,299	8.73%
Collections Less Permit Refur	nds and Credits	\$48,722,194	\$532,391,579	\$500,720,240	6.33%

Iowa Department of Revenue Fuel Tax Monthly Report For Gallons Reported on Returns Filed in March 2022

MOTOR FUEL GALLONS SUMMARY

	Gasoline	E10 to E14	E15 or Higher	Aviation Gas	Motor Fuel Total
Gross Gallons Received	32,248,411	132,490,566	6,482,698	70,972	171,292,647
Exported Gallons	3,380,177	58,542,030	231,403	7,973	62,161,583
Distribution Allowance	461,048	1,170,888	99,811	0	1,731,747
Total Taxable Gallons	28,407,186	72,777,648	6,151,484	62,999	107,399,317
Remitted	\$8,867,460	\$23,941,076	\$1,516,058	\$7,963	\$34,332,557

SPECIAL FUEL GALLONS SUMMARY

Aviation Jet	Diesel	B11 or Higher	Special Fuel Total
3,616,802	59,058,288	11,043,148	73,718,238
1,004,768	6,734,004	7,359,453	15,098,225
17,846	363,213	7,435	388,494
2,594,188	51,961,071	3,676,260	58,231,519
\$130,842	\$18,529,604	\$1,118,994	\$19,779,440
	3,616,802 1,004,768 17,846 2,594,188	3,616,80259,058,2881,004,7686,734,00417,846363,2132,594,18851,961,071	3,616,802 59,058,288 11,043,148 1,004,768 6,734,004 7,359,453 17,846 363,213 7,435 2,594,188 51,961,071 3,676,260

LPG, LNG, & CNG GALLONS SUMMARY

	LPG	LNG	CNG
Total Taxable Gallons	71,876	0	194,542
Remitted	\$29,469	\$0	\$53,684

REFUND SUMMARY			DOL			
Number of Claims	Permit Type	Motor Fuel	Special Fuel	LPG & CNG	Interest Paid	Total
7	Agricultural	768	16,674	0	0	17,443
1	Federal Government	2,944	43	0	0	2,986
11	State Government	218,802	67,147	9	0	285,959
164	Other Political	261,570	145,191	2,162	2	408,925
0	Urban Transit	0	0	0	0	0
0	Regional Transit	0	0	0	0	0
0	Native American	0	0	0	0	0
0	Contract Carrier	0	0	0	0	0
0	Commercial Fisherman	0	0	0	0	0
0	Home Heating	0	0	0	0	0
1	Extract of Nat'l Deposits	320	400	0	0	720
26	Denaturing Alcohol	2,942,262	0	0	0	2,942,262
110	Commercial	296,296	348,886	0	89	645,271
0	Refund Agent	0	0	0	0	0
6	Transport Diversions	28,088	10,684	0	0	38,771
0	Casualty Losses	0	0	0	0	0
0 19	Special Fuel Blending Excess Tax on Blended	0	0	0	0	0
	Fuel	114,302	77,085	0	0	191,387
345	TOTALS	\$3,865,351	\$666,110	\$2,170	\$91	\$4,533,722
GALLONG	LIGED IN A MANNED	EVENDT ED/			Salas Tax	¢150 654

GALLONS USED IN A MANNER EXEMPT FROM FUEL TAX

Sales Tax \$158,654