EVALUATING RESULTS THROUGH DATA





ECI uses the Results-Based Accountability™ (RBA) framework for evaluating the results of the initiative. In Iowa law, the ECI Initiative has five desired results for improving the quality of life in Iowa for young children and their families.

State-Wide Indicators

DESIRED RESULTS

ECI uses measures, called state-wide indicators, to determine progress made toward achieving the result areas. State-wide indicators are population measurements and are usually collected by public agencies. Both the ECI State Board and ECI area boards select state-wide indicators to evaluate progress toward the five state result areas.

The information that follows provides trend data for state-wide indicators adopted by the ECI State Board.

State-Wide INDICATORS

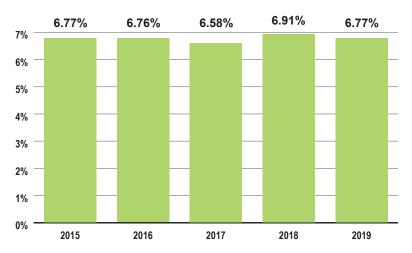
DESIRED RESULTS	State-wide indicators
HEALTHY CHILDREN	Low birth weight Immunized children Dental services
CHILDREN READY TO SUCCEED IN SCHOOL	Early Literacy Skills Educational attainment of women age 15-50 with a birth in the last 12 months
SAFE AND SUPPORTIVE COMMUNITIES	Crime Rate/Juvenile Crime Child Deaths due to Unintentional Injuries Unemployment rate Percent of children under age 6 living in poverty
SECURE AND NURTURING FAMILIES	Incidence of child abuse Teen births Domestic violence rate
SECURE AND NURTURING EARLY LEARNING ENVIRONMENTS	Quality early learning environments Availability of child care Percent of households with children under age six with all parents in the workforce

RESULT AREA: HEALTHY CHILDREN

Low Birth Weight

Live births of less than 2,500 grams

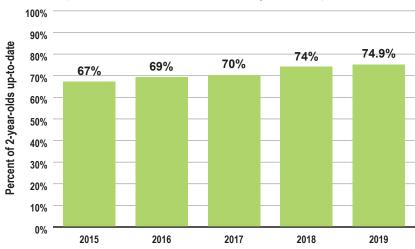
Source: Iowa Department of Public Health, Vital Statistics of Iowa Report



Immunized Children

Rate of lowa's children immunized by age two (2)

Source: Iowa Department of Public Health, Iowa Immunization Program Annual Report



Dental Services

Medicaid-enrolled children ages 0-5 who receive dental services

Source: Iowa Department of Public Health via CMS 416 data

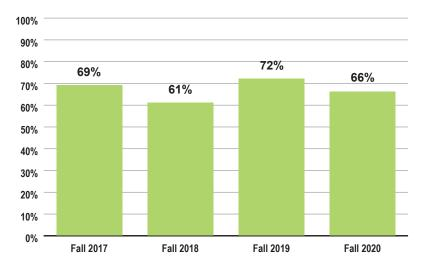




Beginning Reading Skills

Percent of kindergarten students proficient by kindergarten literacy assessment

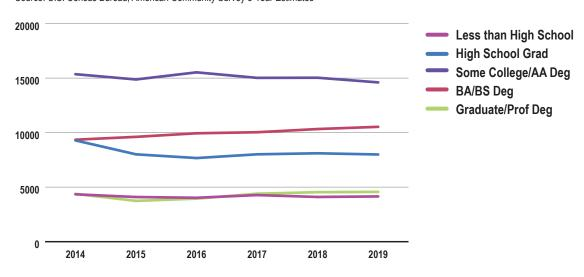
Source: Iowa Department of Education



Educational Attainment by Mothers

Women age 15-50 with a birth in the past 12 months by educational attainment

Source: U.S. Census Bureau, American Community Survey 5-Year Estimates

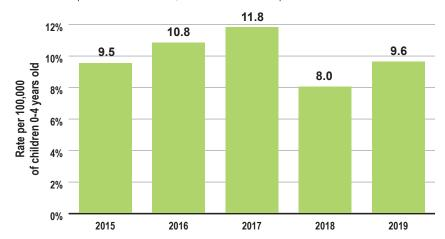


RESULT AREA: SAFE AND SUPPORTIVE COMMUNITIES



Child Deaths Due to Unintentional Injuries

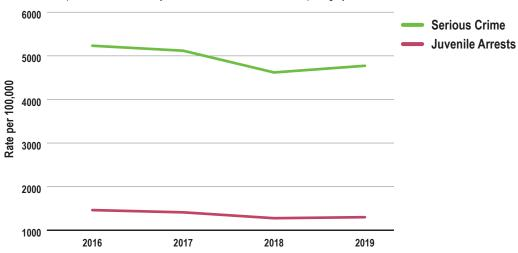
Source: Iowa Department of Public Health, Vital Statistics of Iowa Report



Serious Crime/Juvenile Arrests

Rate of serious crime per 100,000 population and rate of juvenile arrests per 100,000 population

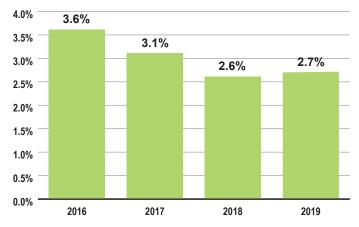
Source: Iowa Department of Public Safety, National Incidence Based Crime Reporting System



Unemployment

Percent of unemployed individuals

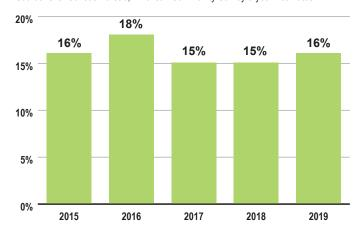
Source: Iowa Workforce Development, Annual Report and website



Children Living in Poverty

Percent of children under six years old living in poverty

Source: U.S. Census Bureau, American Community Survey 5-year Estimates



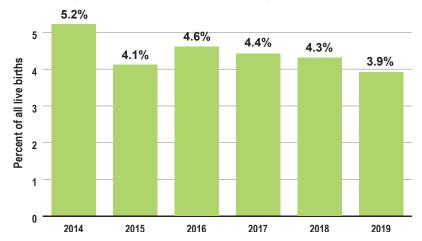
RESULT AREA: SECURE & NURTURING FAMILIES



Teen Births

Births to women under age 20

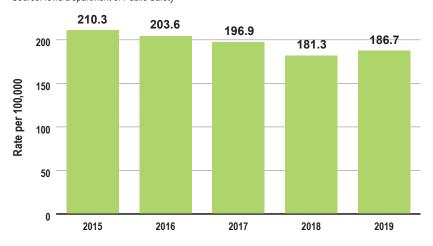
Source: Iowa Department of Public Health, Iowa Vital Statistics Report



Domestic Violence

Domestic abuse rate

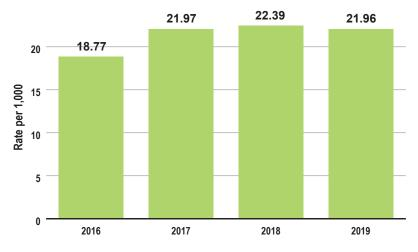
Source: Iowa Department of Public Safety



Incidence of Child Abuse

Children 0-5 years old

Source: Iowa Department of Human Services



Domestic Abuse Incident Characteristics

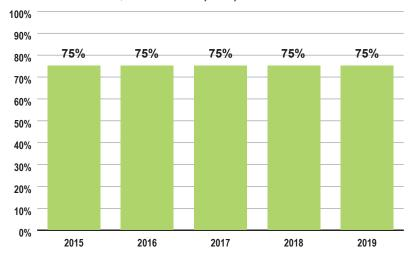
Based on how the data is collected and stored, meaningful data is not currently available. With database system enhancements, data will be available beginning with data entered in calendar year 2021.

RESULT AREA: SECURE & NURTURING EARLY LEARNING ENVIRONMENTS

Working Parents

Percent of households with children under age 6 and all parents in the household are in the workforce

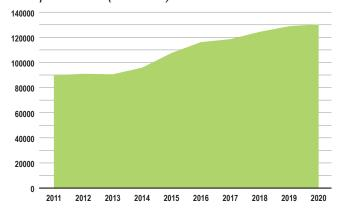
Source: U.S. Census Bureau, American Community Survey 5-Year Estimates



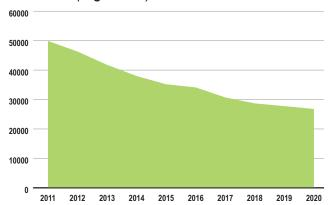
Availability of Child Care

Source: Iowa Department of Human Services

Number of child care center and preschool (licensed) slots

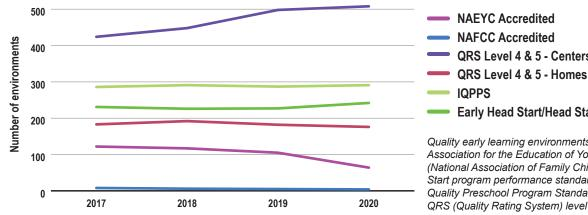


Number of home-based family child care (registered) slots



Quality Early Learning Environments

Source: NAEYC, NAFCC, Iowa Department of Education, Iowa Department of Human Services



NAEYC Accredited

NAFCC Accredited

QRS Level 4 & 5 - Centers

Early Head Start/Head Start Standards

Quality early learning environments that are NAEYC (National Association for the Education of Young Children) or NAFCC (National Association of Family Child Care) and/or meet Head Start program performance standards, and/or IQPPS (lowa Quality Preschool Program Standards), and/or have achieved QRS (Quality Rating System) level 4-5