

Medical Cannabidiol Program Update

March, 2021

lowa's medical cannabidiol program began distributing medical cannabis to certified patients on December 1, 2018. The data for this update, unless otherwise noted, comes from the Department's Secure Sales and Inventory Tracking System and Patient Registry, a secure, web-based application system. This document is updated monthly.

Healthcare Practitioners

A Healthcare Practitioner is defined as a physician (MD/DO), physician assistant (PA), advanced registered nurse practitioner (ARNP), or a podiatrist (DPM).

Figure 1 depicts the number of healthcare practitioners (HCPs) in a month who have certified their first unique patient, as well as the cumulative number of HCPs who have certified at least one patient since the beginning of the program.

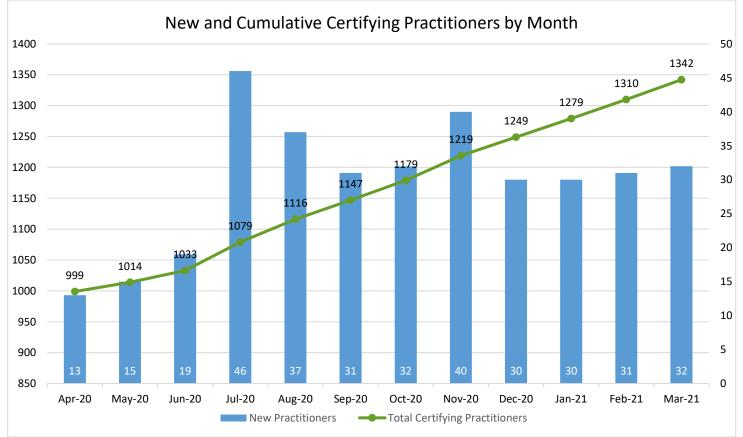


Figure 1.

Figure 2 depicts the number of ARNPs, DO/MDs, PAs and podiatrists who have certified their first unique patient. Prior to July 1, 2020, ARNPs, PAs and podiatrists were not allowed to certify patients.

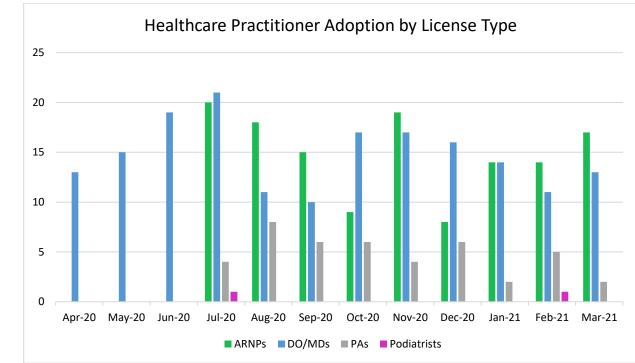


Figure 2.

Active Patient and Caregiver Registration Cards

In order to purchase medical cannabidiol products from Iowa's licensed dispensaries, patients must have their qualifying medical condition certified by a healthcare practitioner. Once certified, a patient can apply for a registration card that is valid for one year.

Figure 3 depicts the number of patients with active registration cards in each of the last 12 months. The total includes adult and minor patients. Prior to July 1, 2020 registration cards were issued by the Iowa Department of Transportation. IDPH began issuing cards on July 1, 2020.

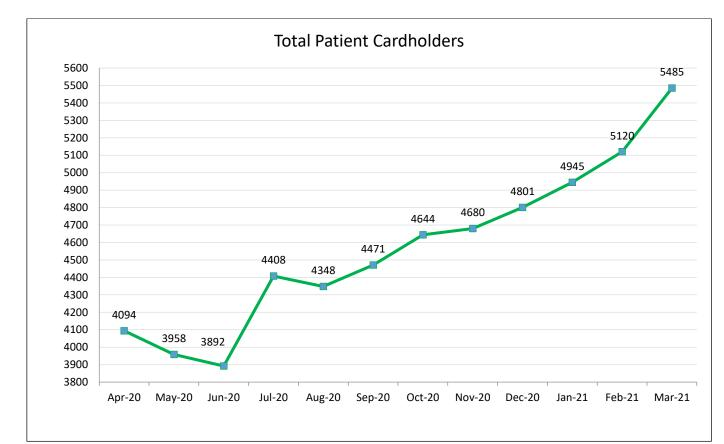


Figure 3.

Figure 4 depicts the number of registration cards issued to patients in each of the last 12 months. The monthly patient cards issued includes new patients, as well as patients who may have renewed their registration card. The cumulative numbers of patient cards issued since the beginning of the program are displayed using a trend line.

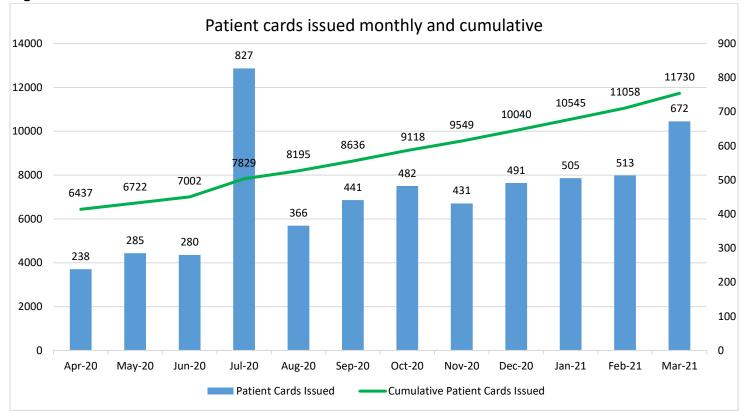


Figure 4.

Figure 5 depicts the certifications by age group for each qualifying debilitating medical condition for all active patient cardholders, by qualifying medical condition.

Age	AIDS/HIV	ALS	Autism	Cancer	Chronic Pain	Crohn's	MS	Parkinson's	PTSD	Seizures	Terminal Illness	Ulcerative Colitis	Total	% of Total
10 or under			65	2	4		1		2	20	1		95	1.73%
11 - 17			34	3	4		1		4	14			60	1.09%
18 - 30	2	1	23	10	223	20	5	1	103	42		9	439	7.98%
31 - 40	4	1	3	37	609	27	34	1	136	33	3	11	899	16.34%
41 - 50	9	1	2	55	757	22	49	6	99	23		9	1032	18.76%
51 - <mark>60</mark>	8	2	1	75	960	13	61	15	53	13	3	6	1210	21.99%
61 - 70	6	4		116	808	6	36	34	22	10	6	7	1055	19.17%
71 - 80		1		52	408	8	7	39	10	5	3	2	535	9.72%
81 - 90				9	120			19	1	2	5		156	2.84%
Over 90				2	16			1			2		21	0.38%
Total	29	10	128	361	3909	96	194	116	430	162	23	44	5502	
% of Total	0.53%	0.18%	2.33%	6.56%	71.05%	1.74%	3.53%	2.11%	7.82%	2.94%	0.42%	0.80%		

Figure 5.

Note: Patients may have more than one qualifying condition; however, the data reflected in this table represents unique certified patients and includes only the primary condition listed on each certification

Figure 6 represents the patient population percentage by gender.

Figure 6.

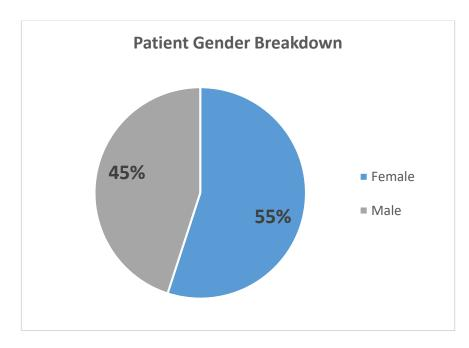


Figure 7 represents the density of active patient cardholders by county in lowa.

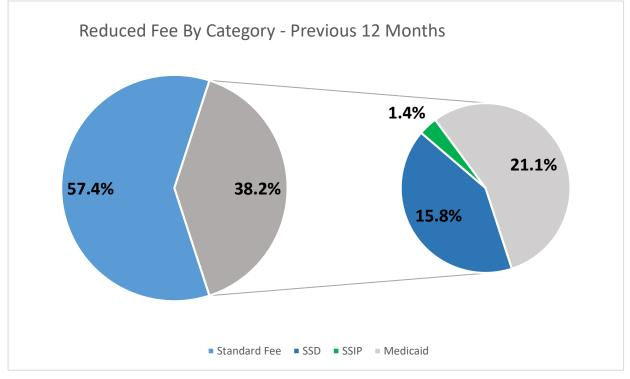
Figure	7.
--------	----

Ţ	15	17	26		13		20		•	8		7				3		
2	Lyon		a Dickin	son En	met	14	Winne	bago	Worth	Mitcl	Mitchell		ard	11 Winneshiel		8 Allamakee		
3	35 Sioux	19 Obrier	21 Clay		9 o Alto	Kossuth	1 1		53 rro Gord	19 • Floy) yd	14 Chickasav				9		
PI	59 Iymouth	26 Cheroke	27 Buena		12 honta	12 Humbold	t Wrig		15 Franklin	27 Butl		32 Bren		Faye		Clayton	ſ	~
nt (312 Woodbur	y Id			19 alhour	44 Webste	er Ham		47 Hardin	24 Gru			_	35 Bucha	-	20 elaware	-	52 uque
	34 Monor	na Cra	27 awford	30 Carrol			77 loone	16 Sto	-	94 rshall		21 ima	60 Ben	-	332 Linn		32 ines	Jackson 51
	Harr		19 Shelby A	14 Judubor	30 Guth			1,625 Polk	9 Jas			39 eshiek	3: Iov	-	170 Johnse	Ce	15 edar 	Clinton 159 Scott
	Z	132 ottawat		30 Cass	1 Ada		3 ison \	174 Warre	n Mari		54 ahas	ska K	28 eokul	k Was	34 shingto			ie -
	$\langle - \rangle$	37 Mills	24 Montgo		8 ams	62 Union	23 Clark		26 Lucas	22 Monro	e V	68 Napel	lo Je	21 fferso	on Hen	ry 43	3	
	(6 Eremon	t Pag		1 ylor	8 Ringgold	17 Decat		14 Vayne A	22 ppano	ose	11 Davis	Va	10 n Bur	en34	Des M	oiries	
ootN	lan	2													V-Lei Z	S		

Note: Values of < 5 are indicated by *

Patients in Iowa are eligible for a reduced fee when applying for their medical cannabidiol registration card. If a patient can provide proof of Social Security Disability Benefit (SSD), Supplemental Security Income (SSI), or Medicaid, they are eligible for a reduced fee. Figure 8 depicts the percentage of standard (\$100) or reduced (\$25) fee applications, as well as the percentage of each reduced fee type.

Figure 8.



A patient's medical cannabidiol registration card is valid for one year from the date of issuance.

Figure 9 represents the number of cards expiring each month as compared to the number of renewal applications.

Figure 10 represents patient renewals at different time periods within card expiration.

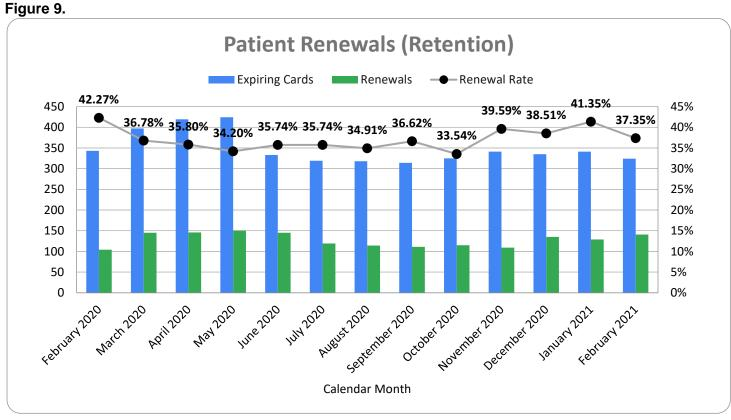
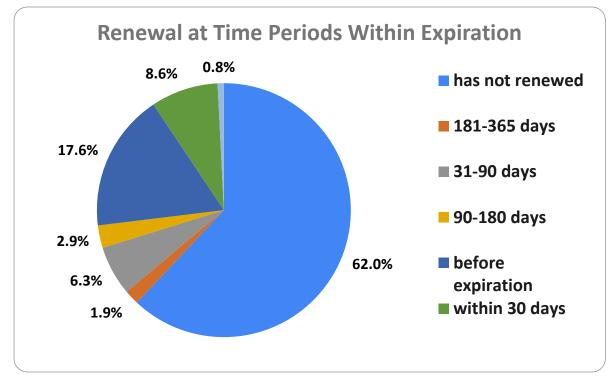


Figure 10.



Caregivers

Designated caregivers are those who are certified by a patient's healthcare practitioner to purchase and possess medical cannabidiol products on behalf of a patient. A caregiver is designated if a patient is too ill, immobilized or otherwise unable to visit a dispensary. Figure 11 depicts the number of caregiver registration cards issued in each of the last 12 months. The cumulative number of caregiver cards issued since the beginning of the program is also depicted.

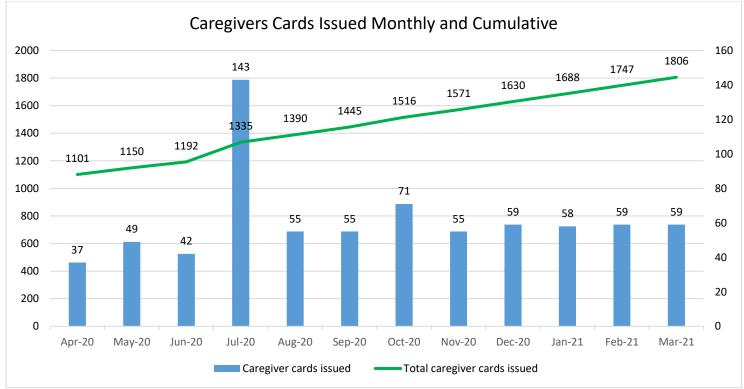


Figure 11.

Dispensary Sales

lowa's licensed dispensaries are required to transmit their medical cannabidiol dispensing data to the state's Secure Sales and Inventory Tracking System on a real-time basis.

Figure 12 depicts the number of unique patients who visited a dispensary in a given month in 2020, as well as the total dispensary visits each month during 2020.

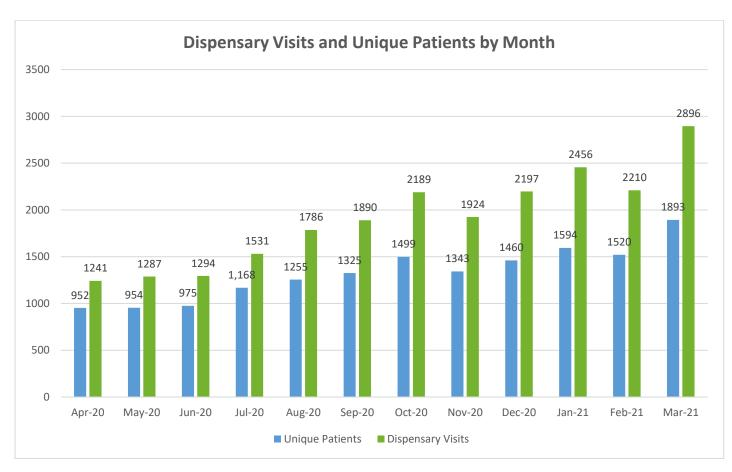


Figure 12.

Figure 13 represents the average transaction price (excluding tax) amongst Iowa's licensed dispensaries during 2020.

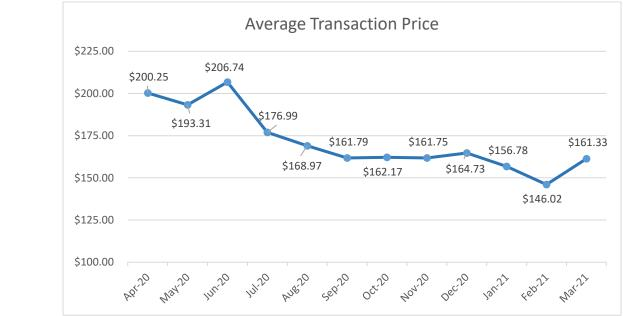


Figure 13.

Figure 14 represents the total sales (excluding tax) in each month of 2020 among lowa's licensed dispensaries.

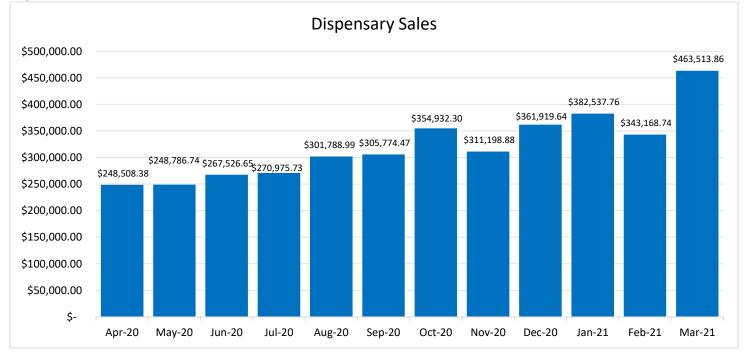


Figure 14.

Chapter 124E allows lowa's two licensed manufacturers to manufacture products in the following forms: oral forms (tinctures, capsules, tablets and sublingual forms), topical forms (gels, ointments, creams, lotions and transdermal patches), nebulizeable forms, suppository forms and vaporized forms (vaporized forms became available for sale on August 7, 2019).

Figures 15 & 16 depict the percentage of product sales in 2020 by formulation and product type.

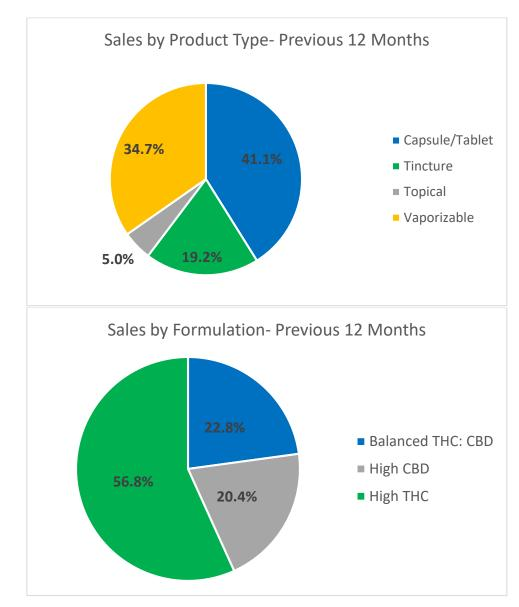


Figure 15 & 16.

Figure 17 provides percentage-based purchasing behaviors for a given product formulation and qualifying condition.

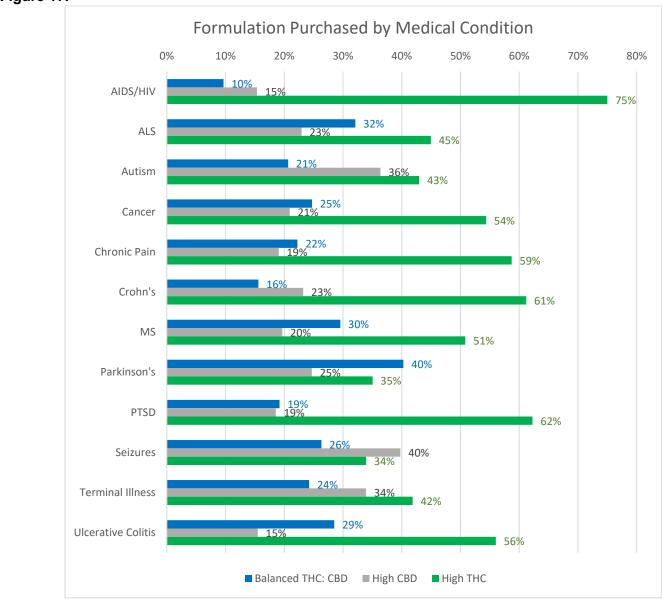


Figure 17.