

Medical Cannabidiol Program Update

November, 2020

lowa's medical cannabidiol program began distributing medical cannabis to certified patients on December 1, 2018. The data for this update, unless otherwise noted, comes from the Department's Secure Sales and Inventory Tracking System and Patient Registry, a secure, web-based application system. This document is updated monthly.

Healthcare Practitioners

To issue a certification for the use of medical cannabidiol to patients, there is no requirement for a Healthcare Practitioner to complete specific training on medical cannabis. A Healthcare Practitioner is defined as a physician (MD/DO), Physician Assistant (PA, Advanced Registered Nurse Practitioner (ARNP), or a Podiatrist (DPM).

Figure 1 depicts the number of healthcare practitioners (HCPs) in a month who have certified their first unique patient, as well as the cumulative number of HCPs who have certified at least one patient since the beginning of the program.

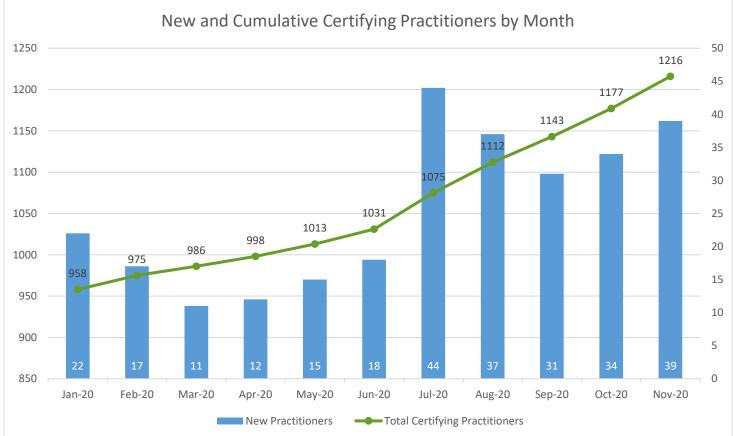


Figure 1.

Figure 2 depicts the number of ARNPs, DO/MDs, PAs and Podiatrists who have certified their first unique patient. Prior to July 1, 2020, ARNPs, PAs and Podiatrists were not allowed to certify patients.

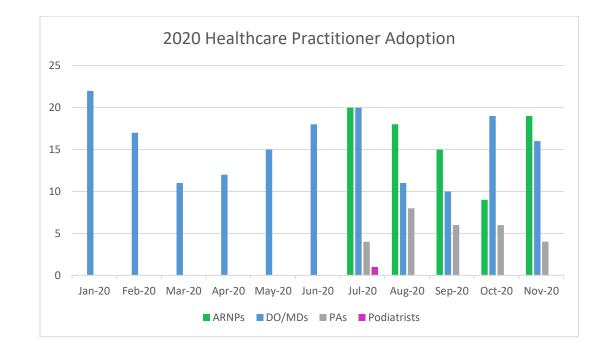


Figure 2.

Active Patient and Caregiver Registration Cards

In order to purchase medical cannabidiol products from Iowa's licensed dispensaries, patients must have their qualifying medical condition certified by a Healthcare Practitioner. Once certified, a patient can apply for a registration card that is valid for one year.

Figure 3 depicts the number of patients with active registration cards in each month of 2020. The total includes adult and minor patients (minors were not included in the July-October reports). Prior to July 1, 2020 registration cards were issued by the Iowa Department of Transportation. IDPH began issuing cards on July 1, 2020.

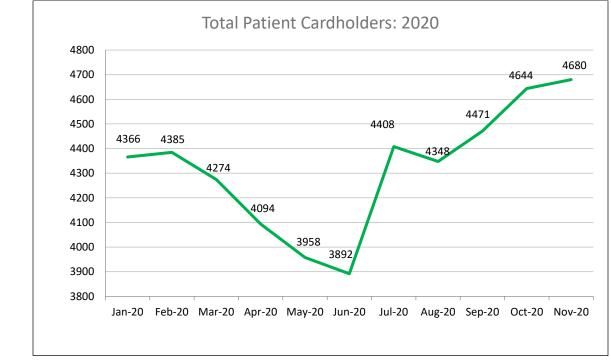


Figure 3.

Figure 4 depicts the number of registration cards issued to patients in each month of 2020. The monthly patient cards issued includes new patients, as well as patients who may have renewed their registration card. The cumulative numbers of patient cards issued since the beginning of the program are displayed using a trend line.

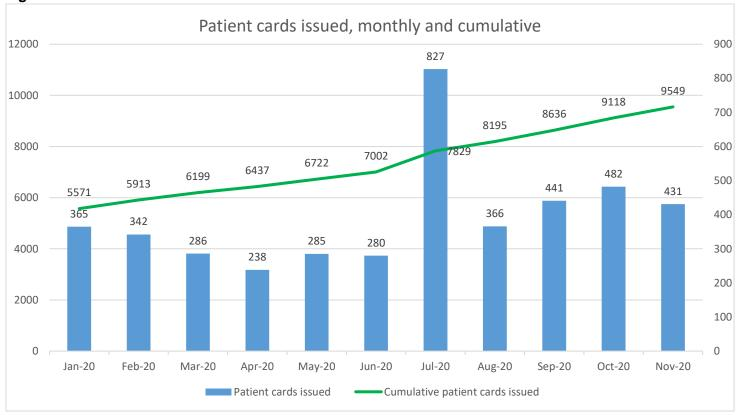


Figure 4.

Figure 5 depicts the certifications by age group for each qualifying debilitating medical condition for all active patient cardholders, by qualifying medical condition.

Age	AIDS/HIV	ALS	Autism	Cancer	Chronic Pain	Crohn's	MS	Parkinson's	PTSD	Seizures	Terminal	Ulcerative Colitis	Total
10 or under			56	3	6		2		2	20	1		90
11 - 17			31	4	4		1		3	16			59
18 - 30	2	1	19	8	180	21	6	1	54	43	1	8	344
31 - 40	2		2	32	451	20	34	1	66	28	2	11	649
41 - 50	9	3	1	44	618	23	49	5	40	27		8	827
51 - 60	7	3	1	67	814	13	59	20	25	11	3	6	1029
61 - 70	5	3		120	730	7	42	38	7	11	5	7	975
71 - 80		1		58	386	7	8	46	5	7	3	1	522
81 - 90				14	134		1	19	1	2	3		174
Over 90				3	22			2			2		29
Total	25	11	110	353	3345	91	202	132	203	165	20	41	4698
% of Total	0.53%	0.23%	2.34%	7.51%	71.20%	1.94%	4.30%	2.81%	4.32%	3.51%	0.43%	0.87%	100.00%

Figure 5.

Note: Patients may have more than one qualifying condition; however, the data reflected in this table represents unique certified patients and includes only the primary condition listed on each certification

Figure 6 represents the patient population percentage by gender.

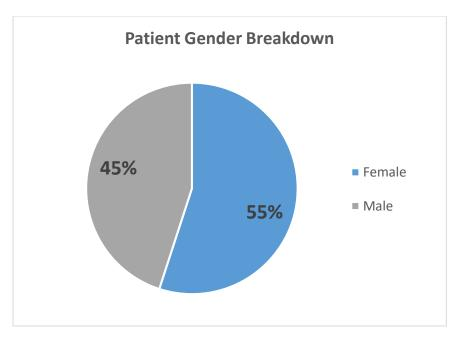


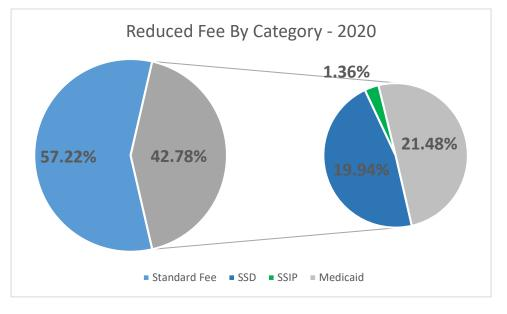
Figure 6.

Figure 7 represents the density of active patient cardholders by county in Iowa.

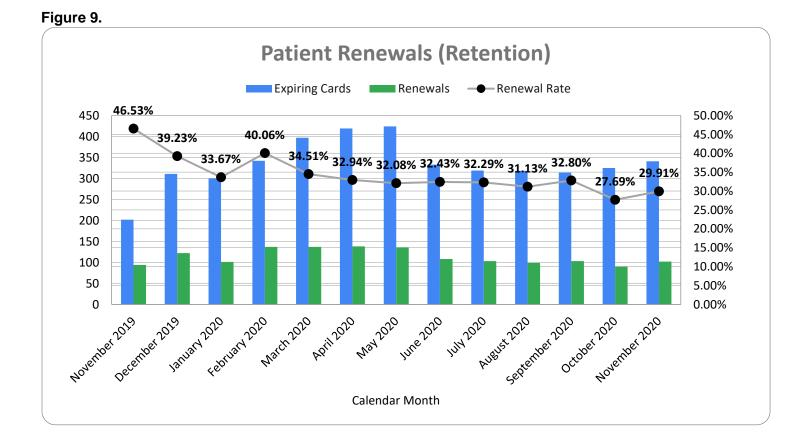
Figure 7.

							•					3	
Ş	12 Lyon	15 Osceola	24 Dickinsor	11 Emmet	11	15 Vinneba	5 go Worth	6 Mitchell	6 Howard	j 16 Winneshie	7	kaal	
2	25 Sioux	17 Obrien	20 Clay	8 Palo Alto	Kossuth	6	46 Cerro Gor	16	10 Chickasa			-	
E	51 Plymouth	24 CharokaB	22	9 Becahonta	8 Humbold	9	15 Franklin	20 Butler	24 Bremer	– 13 Fayette	12 Clayto	n	
53	274	15			42	1 21	1 41	1 21	315	30 wBuchapar	15 Delawa	61 areDubuque	<u> </u>
	Woodbur			Calhour	Webste	Hamilto	on Hardin	Grundy					20
	31 Monor	na Crav	-		22 eene Bo			81 1			88 inn	22 Jac Jones	46
	Harr	-		1 25 ubonGuth	5 149 rie Dall	-,-		1 per Pow			51 (nson	Cedar 1	Clinton L69 cott
	and the second sec	154 ottawatta	amie Ca				11 97 rren Mar			5 26 kukWashing		luscatine	
		39 Mills M	21 ontgome	6 ryAdams	57 Union	22 Clarke	20 Lucas	14 Monroe	68 Wapello		17 lenry	41	
	(6 Eremont	18 Page	9 Taylor	7 Ringgold	14 Decatur	10 Wayne A	19 ppanoose	13 Davis V	6 'an Buren	Des	Moines	
		Jan Jan				1					Lee		

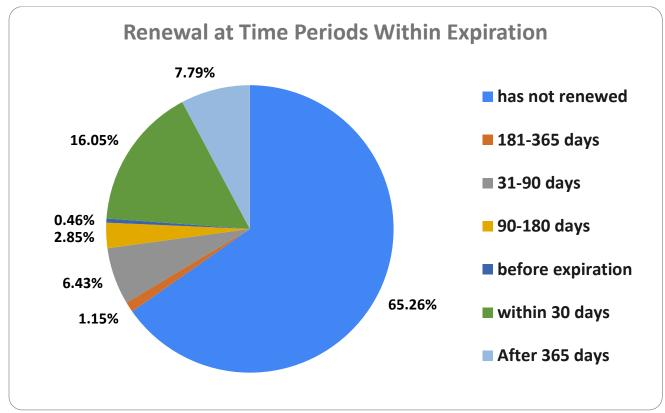
Patients in Iowa are eligible for a reduced fee when applying for their medical cannabidiol registration card. If a patient can provide proof of Social Security Disability Benefit (SSD), Supplemental Security Income (SSI), or Medicaid, they are eligible for a reduced fee. Figure 8 depicts the percentage of standard (\$100) or reduced (\$25) fee applications, as well as the percentage of each reduced fee type. **Figure 8**.



A patient's medical cannabidiol registration card is valid for one year from the date of issuance. **Figure 9** represents the number of cards expiring each month as compared to the number of renewal applications. **Figure 10** represents patient renewals at different time periods within card expiration.







Caregivers

Designated caregivers are those who are certified by a patient's healthcare practitioner to purchase and possess medical cannabidiol products on behalf of a patient. A caregiver is designated if a patient is too ill, immobilized or otherwise unable to visit a dispensary. Figure 11 depicts the number of caregiver registration cards issued in each month of 2020. The cumulative number of caregiver cards issued since the beginning of the program is also depicted.

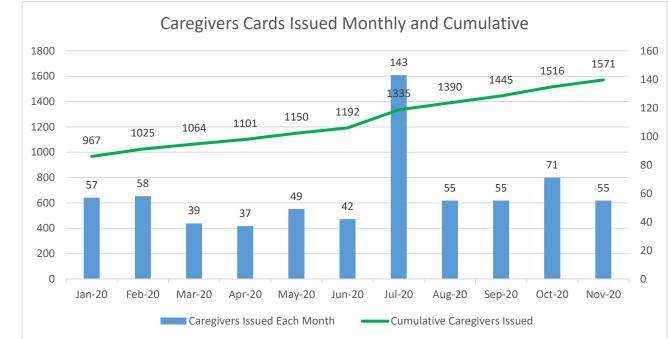


Figure 11.

Dispensary Sales

lowa's licensed dispensaries are required to transmit their medical cannabidiol dispensing data to the state's Secure Sales and Inventory Tracking System on a real-time basis.

Figure 12 depicts the number of unique patients who visited a dispensary in a given month in 2020, as well as the total dispensary visits each month during 2020.

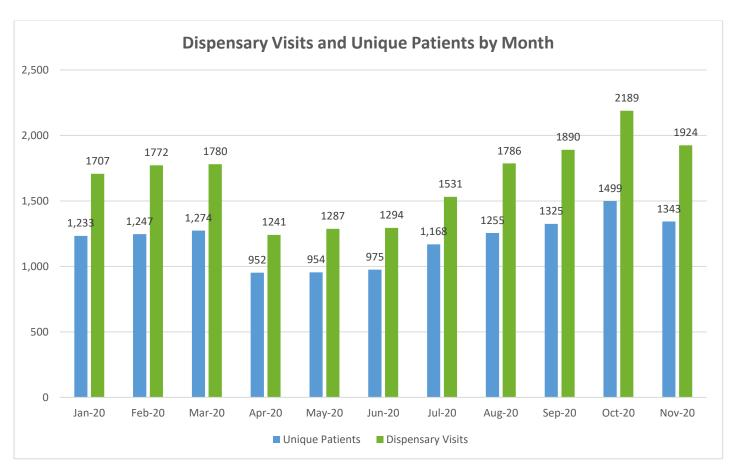


Figure 12.

Figure 13 represents the average transaction price (excluding tax) amongst Iowa's licensed dispensaries during 2020.

Figure 13.

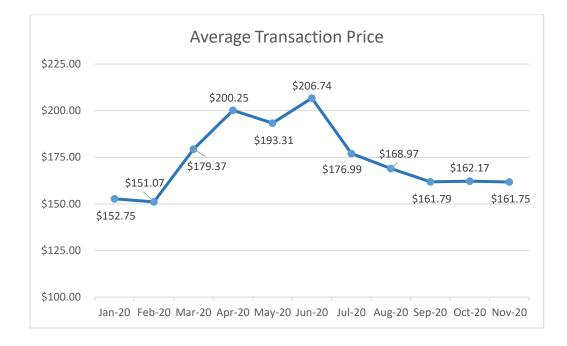


Figure 14 represents the total sales (excluding tax) in each month of 2020 among lowa's licensed dispensaries.

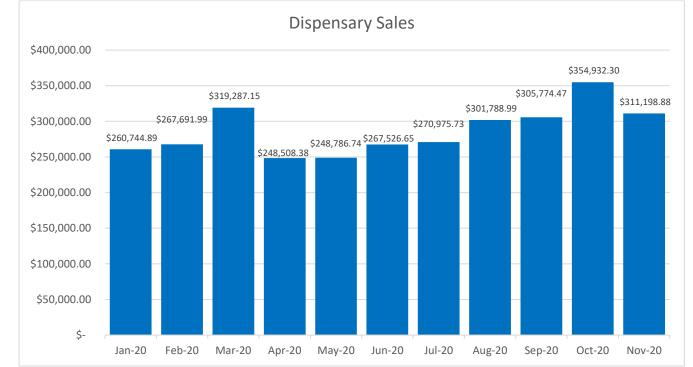


Figure 14.

Chapter 124E allows lowa's two licensed manufacturers to manufacture products in the following forms: oral forms (tinctures, capsules, tablets and sublingual forms), topical forms (gels, ointments, creams, lotions and transdermal patches), nebulizeable forms, suppository forms and vaporized forms (vaporized forms became available for sale on August 7, 2019).

Figures 15 & 16 depict the percentage of product sales in 2020 by formulation and product type.

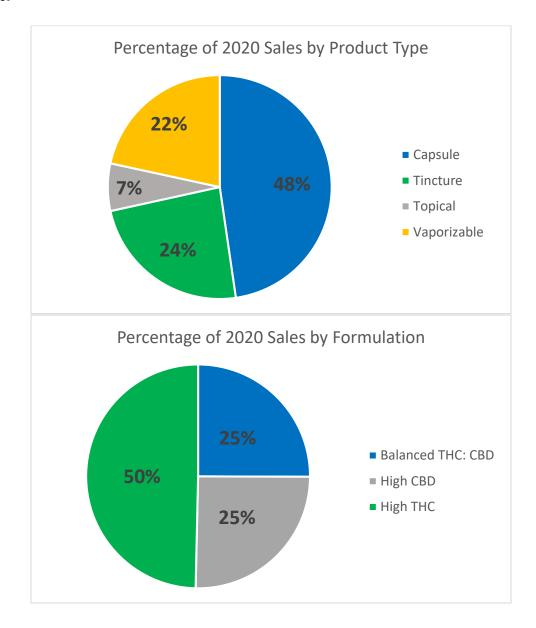


Figure 17 provides percentage-based purchasing behaviors for a given product formulation and qualifying condition.

Figure 17.

