



For the week ending December 5, 2020 - MMWR Week 49

All data presented in this report are provisional and may change as additional reports are received

Quick Stats Week for Week 49							
Predominant Flu at SHL	Lab Survey Flu Positive %	Hospitalization Rate per 10,000	Outpatient ILI %	Cumulative Flu Deaths All Ages 2			
No Flu Detected	Antigen 2.6% PCR 0.0%	2.00	1.05%				
Predominant Nonflu Virus	Schools Reporting 10% Illness	Weekly School Illness %	Long Term Care Outbreaks	Cumulative Pediatric Flu Deaths			
Rhinovirus/ Enterovirus PCR	· 1		0	0			

Flu Death Note: Deaths are considered influenza-associated when influenza is listed on the death certificate. This is an underestimate of influenza-related deaths. Cumulative mortality totals are from 9/27/2020 to the current week.

Iowa Statewide Activity Summary

- **Overview:** Overall infleunza activity remains low.
- **Flu Tests** : The State Hygienic Laboratory did not identify any influenza positive specimens from specimens submitted. Three influenza A positive and three influenza B positive antigen test results were reported on the Iowa respiratory virus survey, but 0 of 1301 molecular flu tests were positive.
- Hospitalizations: One influenza-related hospitalization was reported from sentinel sites.
- ILI: The proportion of outpatient visits due to influenza-like illness (ILI) was 1.05%, which is below the regional baseline of 1.7%.
- School Illness: One school reported 10% illness.
- Outbreaks: No long-term care influenza outbreaks were reported.
- Flu deaths: No influenza-associated deaths were reported for this week.
- Non-flu testing: Rhinovirus/enterovirus was the most frequently reported non-influenza and

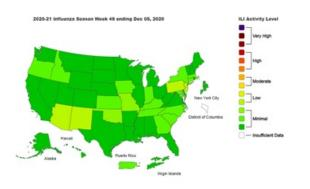
non-COVID-19 respiratory virus reported on the lowa respiratory virus testing survey.

International Activity Summary (WHO)

Globally, despite continued or even increasing testing for influenza in some countries influenza activity remained at lower levels than expected for this time of the year. In the temperate zone of the northern hemisphere, influenza activity remained below inter-seasonal levels though sporadic detections of influenza A and B viruses were reported in some countries. In the temperate zones of the southern hemisphere, influenza activity was reported at inter-seasonal level. Worldwide, influenza A and B viruses were detected in similar proportions.

Visit <u>https://www.who.int/influenza/surveillance_monitoring/updates/latest_update_GIP_surveillance/en/</u> for more information. It was last updated 12/7/2020.

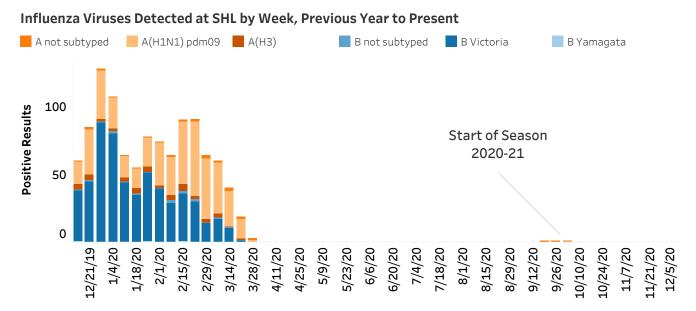
National activity summary - (CDC)-Last Updated in Week 49:



Detailed information can be found online at www.cdc.gov/flu/weekly/.

Note: This map shows influenza-like illness, which is determined by symptoms such as fever, cough, and sore throat that can be caused by a number of pathogens in addition to influenza (e.g., COVID-19).

Influenza Testing at the State Hygienic Laboratory at the University of Iowa (SHL)



Cumulative Influenza viruses detected by SHL by age group (9/29/19 – Current Week)

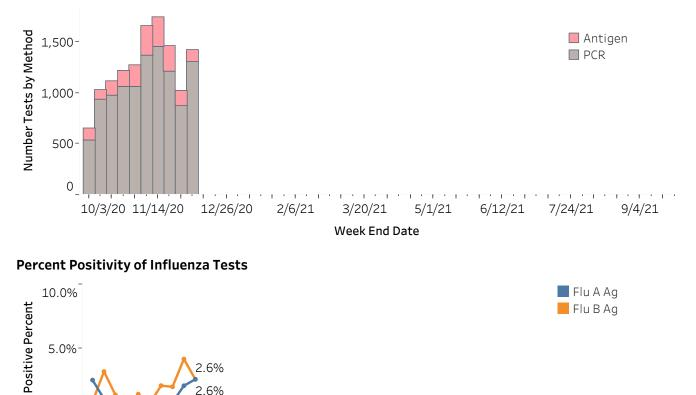
	Influenza A			Influenza B				
Age Group	A(H1N1)	A(H3)	A not sub	Total	B Victoria	B Yamagata	B not subt	Total
0-4	0	0	0	0	0	0	0	0
5-17	0	0	0	0	0	0	0	0
18-24	0	0	0	0	0	0	0	0
25-49	0	0	0	0	0	0	0	0
50-64	0	0	0	0	0	0	0	0
65 and over	1	0	0	1	0	0	0	0
Total	1	0	0	1	0	0	0	0

Cumulative Flu Test Table Note: Cell counts of three or less are sometimes suppressed to protect confidentiality. Totals by age may not add up to totals by subtype/lineage due to missing age information. Only cases of lowa residents are included. Specimens listed as "not subtyped" may be pending or were not able to be subtyped due to weak positive lab results. This can be due to poor collection, timing of collection or stage of infection.

SHL Flu Testing Note: The State Hygienic Laboratory (SHL) is the primary laboratory in Iowa characterizing specimens for influenza surveillance. SHL reports the number of tests performed and the type and subtype/lineage of positive tests to the influenza surveillance network daily. SHL also sends a portion of specimens to CDC for further characterization.

Influenza Antigen and Molecular Results from Respiratory Virus Survey

Number of Influenza Tests Reported By Method



10/3/20 11/14/20 12/26/20 2/6/21 3/20/21 5/1/21 6/12/21 7/24/21 9/4/21

Week End Date

Only tests with at least one positive result this season are shown.

Flu Tests by Region Week 49 (11/29/2020 - 12/5/20)

0.0%

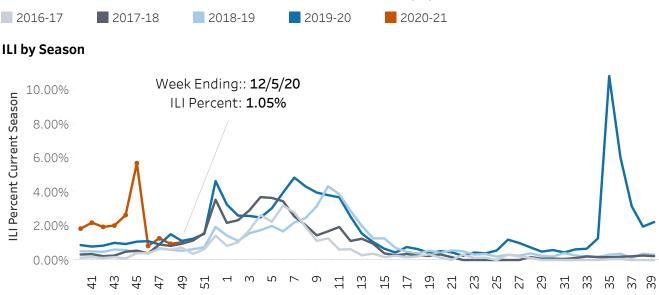
		Antigen	1		
	Flu A Ag		Flu B Ag		
Flu Region	Number Positives	Positive Percent	Number Positives	Positive Percent	
1-C	1	2.7%	2	5.4%	
2-NE	0	0.0%	0	0.0%	
3-NW	0		0		
4-SW	0	0.0%	0	0.0%	
5-SE	2	8.0%	1	4.0%	
6-E	0	0.0%	0	0.0%	
Total	3	2.6%	3	2.6%	

Only tests with at least one positive result are shown.

Respiratory Survey Note: IDPH and SHL run a weekly web-based survey program where laboratorians report the number of influenza and respiratory syncytial virus (RSV) rapid tests performed and the number of tests positive. Facilities reported the total number of tests and positive results not individual-level information.

Outpatient Health Care Provider Surveillance Program (ILINet)

Percent Of Outpatient Visits Attributed to Influenza-like Illness (ILI) as Reported by ILINet Sites



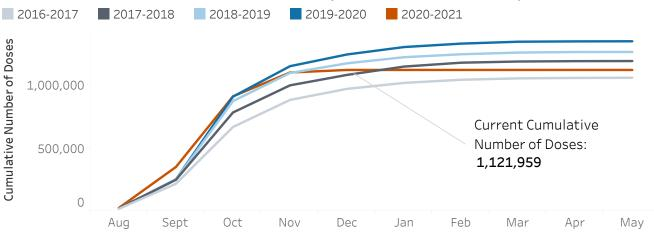
ILI Recent Weeks

MMWR Week	End Date	Age 0-4	Age 5-24	Age 25-49	Age 50-64	Age 65 and older	Total ILI	ILI Percent
47	11/21/20	10	32	16	3	5	66	1.27%
48	11/28/20	7	13	6	4	0	30	0.95%
49	12/5/20	9	22	7	2	1	41	1.05%

Outpatient ILI Note: Outpatient health care providers who participate in the ILINet (a national influenza surveillance program) report the number of patients seen with influenza-like illness and the total number of patient visits each week. This system is a key part of lowa's influenza surveillance. Iowa health care providers interested in joining this surveillance program should contact Andy Weigel at 515-322-1937 or <u>andy.weigel@idph.iowa.gov</u> for more information.

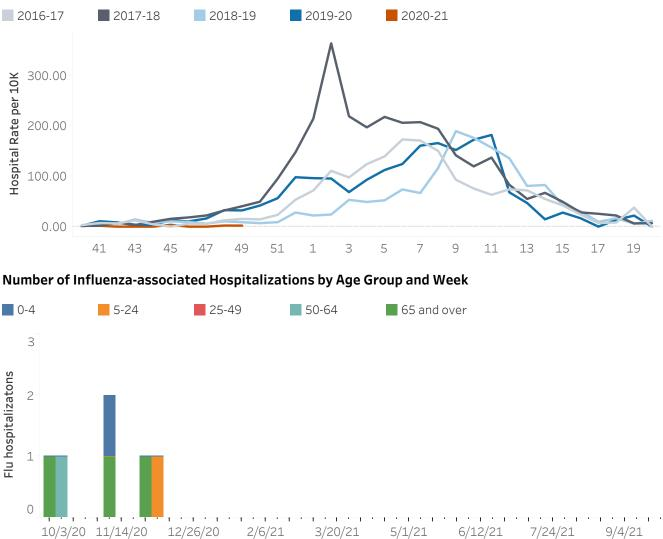
Week 46 note: IDPH worked with sites reporting high ILI last week to exclude reported influenza-like illness due to COVID which greatly reduced the ILI% from week 45.

Administered Doses of Season Influenza Vaccine Reported to IRIS, Year to Date by Season



Influenza-associated Hospitalizations

Influenza-associated Hospitalization Rate Reported by Hospital Surveillance Sites - by Season



Week Ending

5/1/21

6/12/21

7/24/21

9/4/21

Number of Influenza-Associated Hospitalizations by Age Group - Current Week and Cumulative

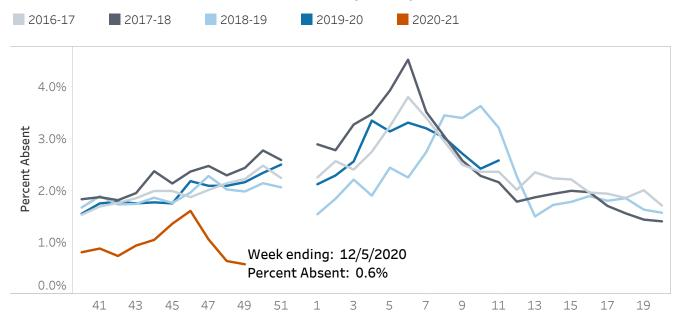
3/20/21

Age Group	Current Week Flu Hospitalizations	Cumulative Flu Hospitalizations
0-4	0	1
5-24	1	1
25-49	0	0
50-64	0	1
65 and over	0	3
Total	1	6

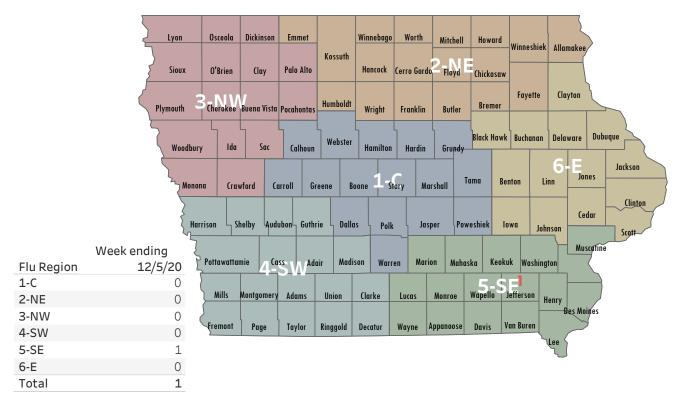
Hospital Surveillance Note: Sentinel hospitals that participate in IISN voluntarily track and report the number of influenza-associated hospitalizations and the total number of inpatients each week. Iowa hospitals interested in joining this surveillance program should contact Andy Weigel at 515-322-1937 or andy.weigel@idph.iowa.gov for more information.

School Surveillance Program

Percent of Enrolled Students Absent Due to Illness Reported by Sentinel Schools

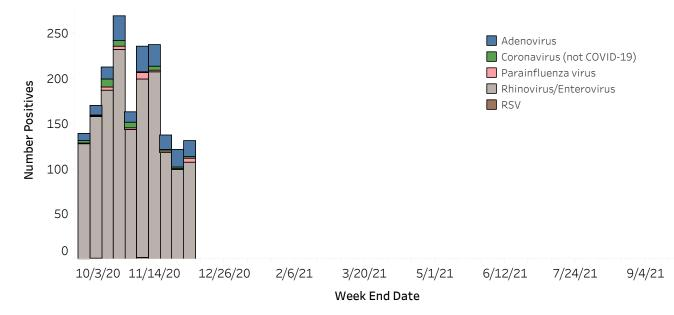


Number of Schools Reporting > 10% Absenteeism Due to Any Illness



School Illness Note: IDPH monitors illnesses in schools from two different types of reporting: 10 percent school absence reports and weekly sentinel illness reporting. Iowa schools (K-12) track and report when the number of students absent with any illness reaches or exceeds 10 percent of total student enrollment. Iowa sentinel schools that participate in IISN voluntarily track and report absence due to all illness and the total enrollment each week.

Non-influenza Respiratory Viruses



Number of Positive Non-influenza Respiratory Viruses by Pathogen and Week

Number of Non-influenza Positive Results for Current Week and Cumulative

Pathogen	Current Week Positives	Cumulative Positives
Adenovirus PCR	18	177
Coronairus PCR HKU1	0	7
Coronavirus PCR 229E	0	1
Coronavirus PCR NL63	1	18
Coronavirus PCR not typed	1	10
HMPV PCR	0	1
PIV1 PCR	0	1
PIV2 PCR	2	5
PIV3 PCR	0	4
PIV4 PCR	2	14
Rhinovirus / Enterovirus PCR	107	1,574
RSV Ag	0	1
RSV PČR unknown	0	3

Respiratory Survey note: IDPH and SHL run a weekly web-based survey program where laboratorians report the number of non-influenza respiratory virus tests performed and the number of positive results. Facilities reported the total number of tests and positive results not individual-level information. Only pathogens with at least one positive result are shown.

Other Resources:

Influenza vaccine recommendation: <u>https://idph.iowa.gov/immtb/immunization/influenza/recommendations</u> CDC vaccine information: <u>https://www.cdc.gov/flu/prevent/keyfacts.htm</u> Vaccine finder: <u>https://vaccinefinder.org/</u>

Neighboring states' influenza information:

Illinois: https://dph.illinois.gov/topics-services/diseases-and-conditions/influenza/influenza-surveillance Minnesota: https://www.health.state.mn.us/diseases/flu/stats/index.html Missouri: https://health.mo.gov/living/healthcondiseases/communicable/influenza/reports.php Nebraska: http://dhhs.ne.gov/Pages/Flu-Activity.aspx South Dakota: https://doh.sd.gov/diseases/infectious/flu/ Wisconsin: https://dhs.wisconsin.gov/influenza/index.htm