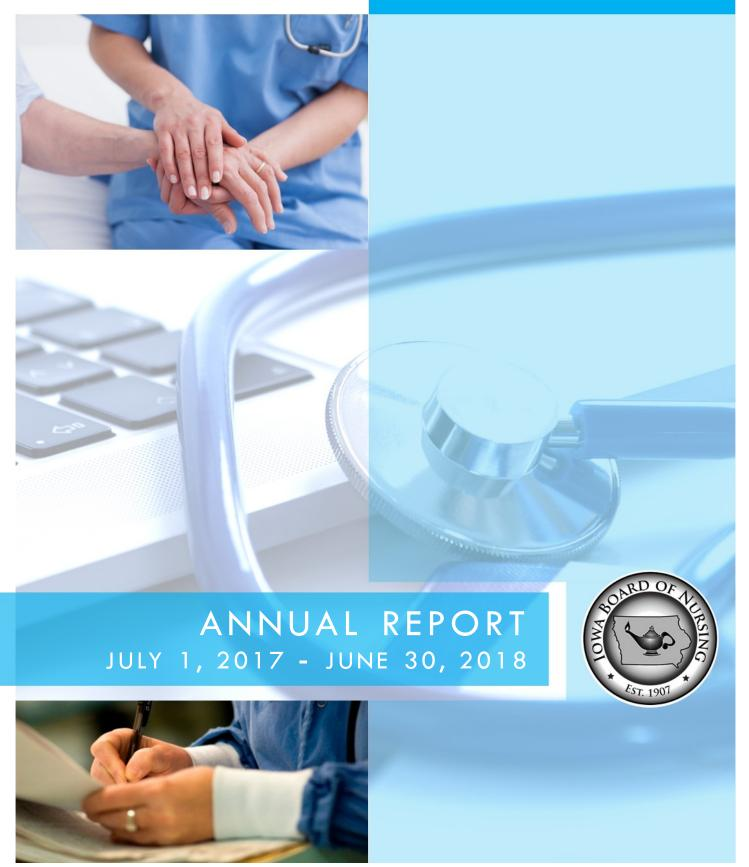
IOWA BOARD OF NURSING

Kathleen R. Weinberg, MSN, RN, Executive Director



A Publication of:



MISSION STATEMENT

The mission of the board is to protect the public health, safety and welfare by regulating the licensure of nurses, the practice of nurses, nursing education and continuing education.

For more information contact:

lowa Board of Nursing
Laura R. Hudson, MSN, RN
Associate Director
515.281.3255
laura.hudson@iowa.gov
nursing.iowa.gov

TABLE OF CONTENTS

Section Page	е
lowa Board of Nursing: Members3	
lowa Board of Nursing: Staff4	
Introduction 5	
Nursing Education6	
Approved Programs by Degree Type7	
Enrollment Data12	
Graduation Data13	
Faculty14	
Nursing Practice15	
Nursing Workforce17	
Nurse Assistance Program19	
Continuing Education21	
Licensure23	
Examination Statistics25	
Testing Accommodations27	
ARNP Licensees28	
Renewals29	
Reactivations and Reinstatements30	
Endorsements31	
Veteran Application Processing32	
Verifications33	
Number of Licensees34	
Duplicates and Licensure Compact35	
Employment Statistics36	
Age Profile37	
Statistical Overview	

TABLE OF CONTENTS

CONTINUED

Sect	rion	Page
Enfo	rcement	39
D	Disciplinary Statistics	40
C	Case Statistics	42
Admi	inistration	45
S	Staffing	45
Р	Presentations	45
S	Staff Representation on Committees and Organizations	45
٨	Meetings, Conferences and Training Attended by Staff	.45
٧	Website	46
١	Newsletter	46
F	ees	47
F	inancial Report	.48
C	Organizational Chart	50
Appe	endices	51
Δ	Appendix A: Active RN Licenses by County	51
	Highest-Level Education: Diploma	52
	Highest-Level Education: Associate Degree	53
	Highest-Level Education: Baccalaureate	54
	Highest-Level Education: Master's	55
A	Appendix B: Active LPN Licenses by County	56
Δ	Appendix C: Active ARNP Licenses by County	57

IOWA BOARD OF NURSING: MEMBERS

MAY 1, 2018 - APRIL 30, 2019

Board Member	Term Ends
Nancy Kramer, EdD, ARNP, CPNP, CNE Vice Chairperson Independence, IA Representing Nursing Education	2019
Mark G. Odden, BSN, MBA, CRNA, ARNP Manchester, IA Representing Nursing Practice	2019
Patrick Mooney Pocahontas, IA Representing the Public	2019
Gwen Suntken, MS, RN Chairperson Mason City, IA Representing Nursing Practice	2020
B.J. Hoffman Liscomb, IA Representing the Public	2020
Sue Ann Putnam, LPNGriswold, IA Representing Nursing Practice	2020
Kathryn Dolter, PhD, RN Dubuque, IA Representing Nursing Education	2021

IOWA BOARD OF NURSING: STAFF

JUNE 30, 2018

Staff Member Title
Kathleen R. Weinberg, MSN, RNExecutive Director
Laura R. Hudson, MSN, RN Associate Director Continuing Education/Workforce
Jimmy A. Reyes, DNP, AGNP, RNAssociate Director Practice/Education
Doug Bartels, BA Associate Director Enforcement
Maggie Schwarck, MSN, RNAssociate Director Licensing Administration
Gail BeebeInformation Technology Specialist
Taunya Cunningham, BSN, RNHealth Professions Investigator
Kathleen Beebout, JD, RNHealth Professions Investigator
Bill Hansen, BAHealth Professions Investigator
Diane Burkert, BSN, RNHealth Professions Investigator
Eric Holsapple, BAHealth Professions Investigator
Kris Watson, BSN, RNHealth Professions Investigator
Lucas Bee, BAHealth Professions Investigator
Anne Ryan, BSN, RNHealth Professions Investigator
Rhonda Ruby, MSM, RN Iowa Nurse Assistance Program Coordinator
Margaret ArmagostAdministrative Assistant 2
Kathy ClaytonAdministrative Assistant 1
Vacant Secretary 3
Tracey Westby Secretary 2
David BrunkClerk Specialist
Darlene RodgersClerk Specialist
Kerry BellClerk Specialist
Vicki CarlsonClerk Advanced

INTRODUCTION

The mission of the board is to protect the public health, safety, and welfare by regulating the licensure of nurses, the practice of nurses, nursing education, and continuing education.

The members of the lowa Board of Nursing conduct their business in accordance with the lowa Code chapters 17A, 21, 22, 147, 147A, 152, 152E, and 272C; and the lowa Administrative Code, Nursing Board [655].

Functions of the Board as provided by regulations include:

Promulgation of rules and regulations to carry out the mandate of the laws.

Approval of all lowa nursing education programs preparing a person to be a registered nurse or a licensed practical nurse. Approval of all lowa advanced formal academic nursing education programs.

Defining the practice of nursing through standards of practice for the registered nurse, licensed practical nurse and the advanced registered nurse practitioner.

Oversight of continuing education for nurses for license renewal and reactivation of licenses.

Oversight of licensure examination administration.

Licensure of registered nurses, licensed practical nurses, and advanced registered nurse practitioners. Renewal, reactivation, and reinstatement of licenses.

Verification of licensure to and from other jurisdictions.

Enforcement of the laws and rules applicable to the practice of nursing including the use of disciplinary proceedings and disciplinary action.

Maintenance of a database management system which allows the retrieval of both individual and statistical data.

Maintenance of records of all Board proceedings.

Establishment of fees based on the cost of sustaining the Board and the actual costs of licensing.

Operation within sound fiscal management principles.

The collection, analysis, and dissemination of nursing workforce data.

NURSING EDUCATION

Nursing Education Programs

The lowa Code requires the lowa Board of Nursing to approve nursing education programs preparing registered nurse and practical nurse candidates and all advanced formal academic nursing education programs.

Between July 1, 2017 and June 30, 2018, site visits were made to 12 programs in 7 institutions.

For the purposes of this report, nursing programs are listed separately by site and type. In some instances, more than one site may share administration by a single program, a common philosophy, curriculum, and faculty.

Figure 1, below, provides an overall summary of the number of approved nursing education programs available in lowa by type.

Figure 1: Total Number of Approved Nursing Education Programs by Type

Type of Program	Number
Practical Nursing	26
Associate Degree	34
Baccalaureate	20
Master's (academic)	8
Post-Master's	6
Doctoral (DNP)	6
Doctoral (PhD)	1
Total	101

A listing of Nursing Education Programs is provided on the following pages and is organized by type of degree.

Practical Nursing Programs

Des Moines Area Community CollegeBoone
Eastern Iowa Community College DistrictBettendorf Scott Community College
Eastern Iowa Community College DistrictClinton Clinton Community College
Hawkeye Community CollegeWaterloo
Indian Hills Community CollegeCenterville
Indian Hills Community College Ottumwa
Indian Hills Community College Ottumwa Evening
lowa Central Community CollegeFort Dodge
lowa Central Community CollegeStorm Lake
lowa Central Community CollegeWebster City/Eagle Grove
lowa Lakes Community College Emmetsburg
lowa Valley Community College Districtlowa Falls Ellsworth Community College
lowa Valley Community College District
lowa Western Community CollegeCouncil Bluffs
lowa Western Community CollegeClarinda
lowa Western Community CollegeAlegent
Kirkwood Community CollegeCedar Rapids
North Iowa Area Community CollegeMason City

CONTINUED

Practical Nursing Programs (continued)

Northeast Iowa Community CollegeCalmar
Northeast Iowa Community CollegePeosta
Northwest Iowa Community CollegeSheldon
Southeastern Community CollegeKeokuk
Southeastern Community CollegeWest Burlington
Southwestern Community College Creston
Western Iowa Tech Community CollegeDenison
Western Iowa Tech Community CollegeSioux City
Associate Degree Nursing Programs
Des Moines Area Community CollegeAnkeny
Des Moines Area Community CollegeBoone
Des Moines Area Community CollegeCarroll
Des Moines Area Community College Des Moines
Des Moines Area Community CollegeNewton
Eastern Iowa Community College DistrictBettendorf Scott Community College
Eastern Iowa Community College DistrictClinton Clinton Community College
Hawkeye Community CollegeWaterloo
Indian Hills Community CollegeCenterville
Indian Hills Community College Ottumwa
Indian Hills Community CollegeOnline/Hybrid
Iowa Central Community CollegeFort Dodge
Iowa Central Community CollegeStorm Lake
lowa Central Community CollegeWebster City/Eagle Grove
lowa Lakes Community College Emmetsburg

CONTINUED

Associate Degree Nursing Programs (continued)

Iowa Valley Community College Districtlowa Falls Ellsworth Community College
Iowa Valley Community College DistrictMarshalltown Marshalltown Community College
Iowa Western Community CollegeCouncil Bluffs
Iowa Western Community CollegeClarinda
Purdue University Global (formerly Kaplan University) Cedar Falls
Purdue University Global (formerly Kaplan University)Cedar Rapids
Purdue University Global (formerly Kaplan University)Des Moines
Kirkwood Community CollegeCedar Rapids
Mercy College of Health Sciences
North Iowa Area Community CollegeMason City
Northeast Iowa Community CollegeCalmar
Northeast Iowa Community CollegePeosta
Northwest Iowa Community CollegeSheldon
Southeastern Community CollegeKeokuk
Southeastern Community CollegeWest Burlington
Southwestern Community CollegeCreston
Southwestern Community CollegeRed Oak
St. Luke's CollegeSioux City
Western Iowa Tech Community CollegeSioux City
Baccalaureate Nursing Programs
Allen CollegeWaterloo
Briar Cliff UniversitySioux City
Clarke UniversityDubuque
Coe CollegeCedar Rapids
Dordt CollegeSioux Center

CONTINUED

Baccalaureate Nursing Programs (continued)

Graceland UniversityLamoni
Grand View University Des Moines
lowa Wesleyan University Mount Pleasant
Purdue University Global (formerly Kaplan University)Davenport
Luther CollegeDecorah
Mercy College of Health Sciences Des Moines
Morningside CollegeSioux City
Mount Mercy UniversityCedar Rapids
Northwestern CollegeOrange City
St. Ambrose UniversityDavenport
St. Luke's CollegeSioux City
University of DubuqueDubuque
University of Iowalowa City
Upper Iowa UniversityFayette
William Penn UniversityOskaloosa
Master's in Nursing Programs
Allen CollegeWaterloo
Briar Cliff UniversitySioux City
Graceland UniversityLamoni
Grand View University Des Moines
Purdue University Global (formerly Kaplan University)Davenport
Morningside CollegeSioux City
Mount Mercy UniversityCedar Rapids
University of Iowalowa City

CONTINUED

Post-Master's Nursing Certificate Programs

Allen CollegeWaterloo
Briar Cliff UniversitySioux City
Graceland UniversityLamon
Purdue University Global (formerly Kaplan University)Davenpor
Morningside CollegeSioux City
University of Iowalowa City
Doctorate in Nursing Practice Programs (DNP)
Allen CollegeWaterloo
Briar Cliff UniversitySioux City
Clarke UniversityDubuque
Graceland UniversityLamon
Purdue University Global (formerly Kaplan University)Davenpor
University of Iowalowa City
Doctorate in Nursing (PhD)
Jniversity of Iowalowa City

NURSING EDUCATION: ENROLLMENT DATA

Figure 2: Nursing Education Enrollment Data, 2013-2017

	ENROLLMENT ON OCTOBER 15 OF EACH YEAR					
	2012-2013	2013-2014	2014-2015	2015-2016	2016-2017	
Associate Degree (34)	2,260	2,572	2,095	2,240	2,130	
Baccalaureate (20)	4,239	4,616	4,728	4,257	3,534	
Pre-Licensure	1 <i>,777</i>	1,830	2,144	2,240	2,135	
Registered Nurse	2,462	2,786	2,584	2 , 01 <i>7</i>	1,399	
Total	6,499	7 ,188	6,823	6,497	5,664	
Practical Nursing Programs (26)	1,680	1,436	1,354	1,225	1,240	
GRADUATE PROGRAMS IN NURSING						
Doctoral - PhD (1)	33	27	30	23	22	
Doctoral - Doctor of Nursing Practice (6)	305	280	292	333	320	
Master's (8)	1,618	2,130	2,257	2,281	1,966	
ADVANCED PRACTICE PROGRAMS IN NURSING						
Post-Master's Certificate (6)	214	214	214	242	230	

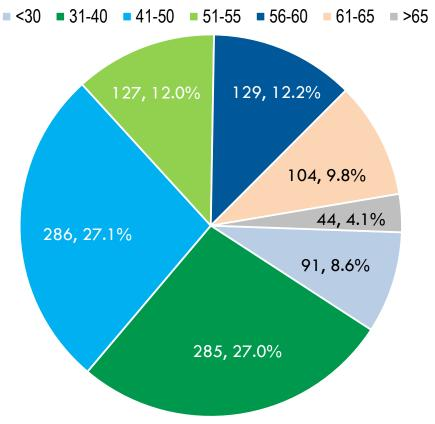
JURSING EDUCATION: GRADUATION DATA

Figure 3: Nursing Education Graduation Data, 2013-2017

	GRADUATIONS BETWEEN 8/1 AND 7/31 OF EACH SCHOOL YEAR					
	2012-2013	2013-2014	2014-2015	2015-2016	2016-2017	
Associate Degree (32)	1,700	1,689	1 , 597	1,411	1,183	
Baccalaureate (20)	1,418	1 , 753	1,951	2,133	1,830	
Pre-Licensure	615	716	610	668	741	
Registered Nurse	803	1 , 037	1,341	1,465	1,089	
Total	3,118	3,442	3,548	3,544	3,013	
Practical Nursing Programs (26)	1,332	1,218	1,131	977	718	
GRADUATE PROGRAMS IN NURSING						
Doctoral - PhD (1)	6	7	2	5	3	
Doctoral - Doctor of Nursing Practice (6)	70	81	65	68	96	
Master's (8)	400	358	591	589	525	
ADVANCED PRACTICE PROGRAMS IN NURSING						
Post-Master's Certificate (6)	25	45	55	85	84	

NURSING EDUCATION: FACULTY DATA

Figure 4: Age Range of Nursing Education Faculty, 2017



In 2017, over 54 percent of nursing education faculty were 31 to 50 years old compared to just over 37 percent that are over the age of 50.

2017 FACULTY AND VACANCIES

Figure 5: Total Number of Faculty and Vacancies Across All Programs, 2017

Status	Current Faculty	Faculty Vacancies
Full-Time	440	14
Part-Time	148.5	2
Adjunct	551	28
Total	1,139.5	44

NURSING PRACTICE

Iowa ARNP Advisory Committee

Committee Member

The Iowa Advanced Registered Nurse Practitioner (ARNP) Advisory Committee was formed on September 22, 2015, in response to the Institute of Medicine's landmark report examining the emerging role and responsibility of the Advanced Registered Nurse Practitioner (2010) and the National Council of State Boards of Nursing (NCSBN) Consensus Model report (2008). The lowa Board of Nursing charged the ARNP Advisory Committee to examine education, practice, legislative, and regulatory trends and issues that may have an impact on patient safety and quality of care in accordance with its mission of public protection. The Advisory Committee meets on a quarterly basis.

Based on the Consensus Model, there are four advanced practice roles and six population foci. The four roles include the Clinical Nurse Specialist, Certified Nurse Midwife, Certified Nurse Practitioner, and Certified Registered Nurse Anesthetist. The six population foci include Women's Health and Gender-related, Family Individual across the Lifespan, Psychiatric Mental Health, Adult/Gerontology, Pediatrics, and Neonatal. The ARNP Advisory Committee is composed of the following individuals, which represent the four advanced practice roles:

W. Keith Barnhill, Ph.D., CRNA, ARNPlowa Anesthesia LC Manchester
Jennifer Burds, DNP, FNP-BC, ARNPRegional Medical Center Manchester
Jill Duffy, ARNP, AGPCNP, RN-BCCentral States Medicine West Des Moines
Lynne Himmelreich, CNM, MPH, FACNMThe University of Iowa Hospitals and Clinics Department of OB/GYN Iowa City
Cheryll Jones, CPNP, ARNPDivision of Child & Community Health Child Health Specialty Clinics Bloomfield
Belinda Lassen, CNM, ARNPPromise Community Health Center

Sioux Center

Affiliation

NURSING PRACTICE

Committee Member

Affiliation

Maria Lofgren, DNP, ARNP, NNP-BC, CPNP...... The University of Iowa
Hospitals and Clinics
Iowa City

Mindy Miller, MSN, CRNA, ARNP......Heartland Anesthesia & Consulting
Ankeny

Laura Murphy Dellos, MSN, CNMCovenant Midwives & Women's

Health Center

The University of Iowa Hospitals and Clinics

Department of OB/GYN

Iowa City

Susan Pair, MSN, CRNA, ARNP......Skiff Medical Center
Newton

Sharon Scandrett Hibdon, Ph.D., CNS, Genesis Mental Health Clinic FNP, MS, BSN Perry

Sue Whitty, MA, ARNP, CNS.....Hillcrest Mental Health Center
Dubuque

References:

Institute of Medicine of the National Academies. (2010). The future of nursing leading change, advancing heath: Report Recommendations. Retrieved from http://www.nationalacademies.org/hmd/~/media/Files/Report%20Files/2010/The-Future-of-Nursing/Future%20of%20Nursing%202010%20Recommendations.pdf

National Council of State Boards of Nursing. (NCSBN). (2008). Consensus Model for APRN Regulation: Licensure, accreditation, certification, and education. Retrieved from https://www.ncsbn.org/FINAL Consensus Report 070708 w. Ends 013009.pdf

Nursing Workforce



Iowa Center for Nursing Workforce

The lowa Center for Nursing Workforce is staffed by an associate director employed by the lowa Board of Nursing. lowa is a subscriber/member of the National Forum of State Nursing Workforce Centers, which includes 37 participating nurse workforce entities across the nation. The National Forum focuses on data collection and research to address predicted nursing shortages, and works to assure that an adequate supply of qualified nurses will be available to meet the future health and wellness needs of the U.S. population. lowa participates in this research.

The lowa Center was represented at the 2017-2018 annual and midyear meetings of the National Forum, with the associate director taking part in the conference planning committee this year.

The lowa Center for Nursing Workforce committee met three times and updated the strategic plan for 2017-2020. Plans include expanding the work of the Center through collaborative efforts already taking place in the state, including: the Healthiest State initiative, the lowa Action Coalition, and the lowa STEM initiative. The advisory committee consists of the following individuals:

Committee Member

Affiliation

Julie Adair, RNVice President, Home Care and Workforce lowa Health Care Association/Iowa Center for Assisted Living West Des Moines
Lisa Baumhover, MS, GCNS-BC,Geriatric Clinical Nurse Specialist ARNP UnityPoint Health Des Moines
Stephanie Capesius, BSN, RN
Megan Hartwig, MHAProgram Manager Office of Rural Health, Iowa Department of Public Health Des Moines
Tonya Johannes, DNP, MSN, ARNP-BC, RNFamily Practice NP Mahaska Health Partnership
Tami Lund, RN, BSN, MSARN Consultant Immanuel Omaha, NE
Beverly McLinden Public Member, Healthcare Consumer, Rotary Club of Des Moines, A.M. Administrator

Adel

Nursing Workforce



Committee Member Affiliation Ryan M. Murphy, MPA, BA......Bureau Chief Labor Market Information Division, Iowa Workforce Development **Des Moines** Jennifer Nutt, DNP, RN......Director of Nursing & Clinical Services Iowa Hospital Association Des Moines Anne Ott, RN......Emergency Room Nurse Regional Health Services of Howard County Cresco Michelle Snitselaar, MSN, RN......Director of Health Services Mount Mercy University Cedar Rapids Zoë Thorton, PhD......Education Program Consultant Bureau of Career & Technical Education, lowa Department of Education **Des Moines** Ginny Wangerin, MSN, PhD, RN, CNEClinical Assistant Professor Iowa State University, Ames Nursing Practice & Education Consultant

The Center's website can be found under the Board of Nursing's main page at <u>nursing.iowa.gov</u>.

lowa is currently collecting standardized minimum dataset (MDS) information about the LPN/RN/APRN workforce through the lowa Board of Nursing's online registration process. The data collected through the online registration process assists the state with forecasting nursing workforce supply. Collaboration efforts with other state workforce agencies assists with demand projections. All lowa nurse licensees have reported initial level of education, highest level of education, primary practice areas, and information about employment status (full-time, part-time, or unemployed). With every three-year renewal, this information is updated for each individual licensee. Future iterations of the *Trends in Nursing* report published by the Center will include reporting and analysis about the data being collected in the licensure process.

Clive

Nurse Assistance Program



Recovering Nurse Program/Monitoring

The lowa Nurse Assistance Program (INAP) was established in 2016 through the lowa Board of Nursing. It is a confidential monitoring program for nurses who are impaired as a result of a substance use disorder or by a mental or physical condition. INAP is a voluntary program that provides an opportunity for licensed professionals to receive treatment while maintaining their licensure status. The program operates within the lowa Administrative Code 655, Chapter 19.

INAP shares the mission of the lowa Board of Nursing which is to protect the public health, safety and welfare by regulating the licensure of nurses, the practice of nurses, nursing education and continuing education. INAP also maintains a working relationship with the lowa Board of Nursing. Participation in INAP is confidential as long as the nurse remains in compliance with their individualized INAP contract. Participants who satisfy the requirements of their contracts will not be reported to the Board.

INAP Advisory Committee (INAPC)

INAP is managed by a committee who works with the program coordinator. Committee members include the director of the lowa Board of Nursing, substance and mental health professionals, nurses recovering from substance use, and a public member.

The INAP committee conducts meetings on a quarterly basis. During non-meeting months the co-chairs serve as resources on all cases. The committee held four meetings in 2018 (June, September, December, March). All participants seeking entry into INAP need approval from the INAP committee. Program and contract noncompliance are also reviewed by the INAPC. INAP also works with an Assistant Attorney General, who provides legal counsel for the program.

NURSE **ASSISTANCE PROGRAM**



INAP Committee Member (2016-2019)	Affiliation
Robert Colin, Co-Chair	Public Consumer
Misstie Day, RN, CARN	Crisis Stabilization Unit Unity Point Rock Island, Illinois
Karen Ganzer, MSN, RNEastern	Department Chair lowa Community College Davenport, Iowa
Kevin Moeckly, BSN, RN, Co-Chair Woodlands Cree	Director of Nursing ek Retirement Community Clive, Iowa
Alicia Rivera, BSN, RNAdult Behavioral Healt	Nurse Manager h Unit, St. Luke's Hospital Cedar Rapids, Iowa
•	ate Chief Nursing Officer on Oversight Workgroup f Iowa Hospitals & Clinics Iowa City, Iowa
Kathleen Weinberg, MSN, RN	Executive Director lowa Board of Nursing Des Moines, lowa
INAP Staff	

Rhonda Ruby, MS, RN operates as the INAP Coordinator. Jordan Esbrook, an Assistant Attorney General, provides legal counsel for the program.

INAP Cases (June 30, 2018)		Case Diagnosis	
Active cases	83	Substance use	76
Eligibility Review	4	Mental health	8
Closed	19	Co-occuring	26
Total number in INAP process	111	Physical	1

CONTINUING EDUCATION

Approved Providers

One (1) provider application was received during FY 2018, and two (2) applicants were awarded lowa Board of Nursing provider approval. One denial was made due to the application not meeting provider criteria within three committee reviews or within the 12-month deadline of filing the initial application. A total of 380 providers have been approved since continuing education became mandatory for nurses in lowa. The total number of approved providers as of June 30, 2018, was 138 (118 in state and 20 out of state).

Nine (9) providers voluntarily relinquished provider approval during FY 2018. A total of 235 approved providers have voluntarily relinquished or withdrawn their approved provider status since continuing education became mandatory.

During FY 2018, 25 providers were re-evaluated and all were reapproved for five years. No re-evaluations for FY 2018 remain pending.

Board staff had no complaints about approved providers this fiscal year.

Changes to the 655 lowa Administrative Code (IAC), chapter 5, Continuing Education rules became effective on January 1, 2018. All licensee are required to have 36 contact hours of continuing education to renew their license, regardless of the term of the license. American Nurses Credentialing Center coursework is now acceptable in lowa for live classes, including webinars.

Updates were also made to the rules for approved providers of nursing continuing education in lowa.

Audits

Routine random audits were performed for this fiscal year. There were 794 licensees randomly selected by the nursing database program during FY 2018. During FY 2018, 744 random audits were received and approved. There were 16 random audits that were directed to the Enforcement Division for noncompliance.

Late renewals are automatically audited. The total number of late renewal audits for FY 2018 was 645. During FY 2018, 663 late audits were received and approved. There were 47 late renewal audits that were directed to the Enforcement Division for noncompliance.

CONTINUING EDUCATION

During FY 2018, there were 410 audits scheduled to be re-audited. Of the 410 re-audits, 308 were received and approved. There were 19 reaudits that were directed to the Enforcement Division for noncompliance.

Six (6) requests were approved to accept make-up credit for self-reported errors of the continuing education credit required for license renewal. These requests were handled administratively.

A total of 82 audits were directed to the Enforcement Division for noncompliance with continuing education requirements during FY 2018.

Fluoroscopy Audits

Auditing of Advanced Registered Nurse Practitioner (ARNP) fluoroscopy continuing education was implemented on January 12, 2015. During FY 2018 fluoroscopy audits were performed on 20 ARNPs through June 30, 2018. All of the audits were received and approved.

Rulings

Approved nine (9) requests to recognize the clock hours for programs attended outside of lowa for nursing continuing education credit.

LICENSURE

Examinations

The lowa Board of Nursing, in cooperation with other state boards of nursing, contracts to use the National Council Licensure Examination (NCLEX®) for registered nurse and practical nurse licensure. The licensing examinations are owned by the National Council of State Boards of Nursing and are prepared by item writers and content experts recommended by boards of nursing and the National Council.

The purpose of the licensure examination is to determine minimal competence to practice nursing as defined by legally constituted authorities. The most recent passing standard was adopted for the licensure examination for registered nurses in April 2016; and for licensed practical nurses in April 2017. Results of the NCLEX® examination are reported to candidates as pass-fail.

There are three types of nursing programs leading to licensure as a registered nurse in the State of Iowa. Graduates of Associate degree, Baccalaureate and prelicensure Master's degree programs are eligible to take the national examination for registered nurse licensure. In Iowa, all nursing programs that prepare registered nurse candidates maintain current approval by the Iowa Board of Nursing.

Graduates of a licensed practical nurse program are eligible to take the national examination for practical nurse licensure. In lowa, all nursing programs that prepare practical nurse candidates maintain current approval by the lowa Board of Nursing.

The rules and regulations of the lowa Board of Nursing require nurses educated and licensed in a foreign country to take the NCLEX® for registered nurse or practical nurse licensure. A prerequisite for taking the registered nurse or practical nurse licensing examination is completion of the Professional Report application of the Commission on Graduates of Foreign Nursing Schools (CGFNS) Credentials Evaluation Service (CES). The countries and non-member board territories that currently administer the NCLEX® Examinations are Australia, Canada (considered international for candidates seeking U.S. licensure), England, Germany (not available), Hong Kong, India, Japan, Mexico, Philippines, Puerto Rico, and Taiwan.

LICENSURE

The NCLEX® examinations are provided using computerized adaptive testing. NCS Pearson VUE serves as the vendor to provide testing and administration services for NCLEX®. Computerized adaptive testing is conducted at four (4) sites in lowa: Coralville, Davenport, Des Moines, and Sioux City on a year-round basis. Candidates may self-schedule the time and site of choice for the examination when qualifications for licensure and test registration are complete.

There is no provision for temporary licensure of candidates for licensure by examination in lowa.

License status information may be accessed through the Iowa Board of Nursing online license verification systems or through the National Council State Boards of Nursing, NURSYS database.

LICENSURE: EXAMINATION STATISTICS

Figure 6, below, delineates the performance of candidates, educated both nationally and in lowa programs, on the National Council Licensure Examination (NCLEX®). The tables display the passing percentage for first-time test takers among registered nurses as well as licensed practical nurses.

Figure 6: NCLEX® Passing Rates Among First-Time Test Takers, FY 2014-2018

	NCLEX® RESULTS: REGISTERED NURSES						
	FY 2014	FY 2015	FY 2016	FY 2017	FY 2018		
NATIONAL							
Total Number of Test Takers	155,335	159,528	161,156	159,137	1 <i>57,</i> 734		
Number Passing the Exam	128,243	131,666	135,276	137,135	137,410		
Passing Percentage	82.56%	82.53%	83.94%	86.17%	87.12%		
IOWA							
Total Number of Test Takers	2,206	2,332	2,268	2,043	2,091		
Number Passing the Exam	1,814	1,822	1,829	1,730	1,798		
Passing Percentage	82.23%	78.13%	80.64%	84.68%	85.99%		

	NCLEX® RESULTS: LICENSED PRACTICAL NURSES							
	FY 2014	FY 2015	FY 2016	FY 2017	FY 2018			
NATIONAL								
Total Number of Test Takers	58,007	53,021	49,085	47,849	46,945			
Number Passing the Exam	48,818	43,091	40,704	40,094	39,363			
Passing Percentage	84.16%	81.27%	82.93%	83.79%	83.85%			
IOWA								
Total Number of Test Takers	1 , 0 <i>57</i>	1,101	990	789	767			
Number Passing the Exam	989	1,001	905	728	718			
Passing Percentage	93.57%	90.92%	91.41%	92.27%	93.61%			

FISCAL YEAR 2018 RESULTS

During FY 2018, lowa had a first-time passing rate among registered nurses of 85.99 percent. This is slightly lower than the national passing rate (87.12%). Licensed practical nurses in lowa had a first-time passing rate of 93.61 percent which outpaced the nation (83.85%) by approximately 9.8 percent.

EXAMINATION STATISTICS

Figure 7, below, delineates the performance of lowa graduates taking the NCLEX® for the first time. The table displays the passing percentage among both registered nurses and licensed practical nurses in any jurisdiction by type of education.

Figure 7: NCLEX® Passing Rates Among lowa's First-Time Test Takers by Education Type, FY 2014-2018

	NCLEX® RESULTS: RNS AND LPNS IN IOWA BY DEGREE TYPE						
	FY 2014	FY 2015	FY 2016	FY 201 <i>7</i>	FY 2018		
BACCALAUREATE							
Total Number of Test Takers	646	636	652	776	766		
Number Passing the Exam	572	559	558	696	690		
Passing Percentage	88.54%	87.89%	85.58%	89.69%	90.08%		
ASSOCIATE DEGREE							
Total Number of Test Takers	1,560	1,695	1,620	1,267	1,324		
Number Passing the Exam	1,242	1,263	1,276	1,034	1,107		
Passing Percentage	79.62%	74.51%	78.77%	81.61%	83.61%		
PRACTICAL NURSING							
Total Number of Test Takers	1 , 0 <i>57</i>	1,101	990	789	767		
Number Passing the Exam	989	1,001	905	728	718		
Passing Percentage	93.57%	90.92%	91.41%	92.27%	93.61%		

NCLEX® RESULTS AND PROGRAM INSTITUTIONAL PLANS

Pursuant to 655 lowa Administrative Code 2.16 (152) Results of graduates who take the licensure examination for the first time. The program shall notify the board when the program's NCLEX® passing percentage is lower than 95 percent of the national NCLEX® passing percentage for one calendar year. A program whose NCLEX® passing percentage is lower than 95 percent of the national NCLEX® passing percentage shall submit an institutional plan using the board's template and appear before the board as directed.

Figure 8 gives the number of programs which have submitted institutional plans by fiscal year.

Figure 8: Programs with Institutional Plans, FY 2014-2018

FISCAL YEAR	2014	2015	2016	2017	2018
NUMBER OF PROGRAMS	5	5	4	5	4

EXAMINATION STATISTICS

Figure 9: Number of Iowa Candidates Educated in a Foreign Country that Passed the NCLEX®, FY 2018

Country	Registered Nurses	Licensed Practical Nurses
Chile	1	0
Ghana	1	0
Iran, Islamic Republic of	1	0
Japan	1	0
Jordan	1	0
Lebanon	Ī	0
Nepal	3	Ō
Netherlands	1	0
Taiwan	1	0
Canada	0	1
Malawi	0	1
Total	11	2

TESTING ACCOMMODATIONS

Pursuant to IAC 655 IAC 3.4(5), individuals with diagnosed disabilities, as defined in the Americans with Disabilities Act, shall be provided modifications/accommodations during administration of the NCLEX $^{\odot}$. During FY 2018, a total of eighteen (18) candidates were approved for testing accommodations and zero (0) were denied. **Figure 10** indicates the specific type of accommodation granted and the number of candidates who passed and failed by fiscal year.

Figure 10: NCLEX® Testing Accommodations and Results, FY 2009-2018

	NCLEX® TESTING ACCOMMODATIONS AND RESULTS*									
	2009	2010	2011	2012	2013	2014	2015	2016	2017	2018
Separate Room	3	1	1	3	0	2	3	3	2	0
Additional Testing Time	1	0	1	1	0	0	1	1	1	0
Separate Room and Reader	1	0	0	0	0	0	0	0	0	1
Separate Room and Additional Testing Time	11	11	8	20	6	8	11	26	12	12
Separate Room, Reader, and Additional Testing Time	4	3	1	1	2	2	5	1	2	0
Separate Room and Double Time	0	0	0	0	2	1	0	0	2	2
Other	0	0	0	0	0	0	0	1	0	3
Number Passed	16	11	11	19	19	10	16	26	17	12
Number Failed	5	7	5	14	9	7	18	24	19	2

^{*}Number passed and number failed data, for 2009-2018, includes candidates who were approved for testing accommodations in a previous fiscal year and tested in the following fiscal year. These numbers will also include candidates who retested due to a previous failure.

LICENSURE: ARNP LICENSEES

Figure 11, below, delineates the total number of licensees currently registered to practice at the advanced level, Advanced Registered Nurse Practitioners (ARNP). The number of ARNP licenses increased by 598 between FY 2017 and FY 2018. ARNP licenses have increased by 54.1 percent since FY 2014.

Figure 11: ARNP Licensees by Certification Type, FY 2014-2018

	ARNP LICENSEES								
	FY 2014	FY 2015	FY 2016	FY 2017	FY 2018				
CERTIFICATION TYPE									
Certified Family Nurse Practitioner	1,274	1,458	1,709	1,928	2,303				
Family/Individual Across the Lifespan CNP	NA	2	3	2	1				
Certified Nurse Midwife	113	110	114	124	138				
Certified Pediatric Nurse Practitioner	203	170	118	65	42				
Pediatric Acute Care CNP	1	5	8	13	1 <i>7</i>				
Pediatric Primary Care CNP	1	40	94	1 <i>57</i>	187				
Certified Registered Nurse Anesthetist	542	551	594	591	618				
Certified School Nurse Practitioner	1	-	-	-	-				
Certified Women's Health Care Nurse Practitioner	160	163	167	162	163				
Women's Health/Gender Related CNP	NA	-	1	1	-				
Certified Psych/Mental Health Nurse Practitioner	146	147	167	184	243				
Psych Mental Health Across the Lifespan CNP	NA	21	38	49	38				
Adult/Gerontology Acute CNP	4	22	53	69	93				
Adult/Gerontology Primary CNP	14	37	70	104	148				
Certified Adult Nurse Practitioner	163	1 <i>57</i>	166	1 <i>57</i>	1 <i>7</i> 5				
Certified Clinical Nurse Specialist	88	84	85	80	82				
Certified Gerontological Nurse Practitioner	70	63	57	52	54				
Certified Neonatal Nurse Practitioner	50	52	55	55	76				
Neonatal CNP	NA	4	5	6	13				
Acute Care Nurse Practitioner	94	99	107	109	115				
Perinatal Nurse Practitioner	-	-	-	-	-				
TOTAL	2,924	3,185	3,611	3,908	4,506				

LICENSURE: RENEWALS

A licensee is considered in good standing if currently licensed (active) or officially inactive. **Figure 12** shows the license renewal numbers for FY 2014 through FY 2018 for both RNs and LPNs. Licenses that became inactive each year are also indicated.

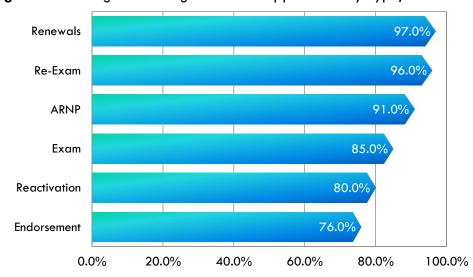
A license is automatically placed on inactive status 30 days after expiration. Requests for inactive status are only accepted when the licensee has changed primary state of residence to another compact state.

Figure 12: License Renewal Numbers for RNs and LPNs, FY 2014-2018

	RN AND LPN LICENSE RENEWALS					
	FY 2014	FY 2015	FY 2016	FY 201 <i>7</i>	FY 2018	
REGISTERED NURSES						
Licenses Renewed	13,350	14,245	14,584	14,213	15,260	
Licenses Renewed with Late Penalty	476	474	485	493	490	
Licenses that Became Inactive	2,319	2,452	2,766	2,631	2,773	
LICENSED PRACTICAL NURSES						
Licenses Renewed	2,534	2,579	2,535	2,393	2,441	
Licenses Renewed with Late Penalty	154	154	156	159	153	
Licenses that Became Inactive	1,510	1,459	1,464	1,410	1,248	

FY 2018 ONLINE APPLICATIONS

Figure 13: Average Percentage of Online Applications by Type, FY 2018



REACTIVATIONS AND REINSTATEMENTS

Inactive licensees regain active status by reactivation. Licensees who have been encumbered for disciplinary reasons are returned to good standing by reinstatement after board approval. All licenses automatically convert to inactive status 30 days after expiration.

Figure 14: Reactivations and Reinstatements for RNs and LPNs, FY 2014-2018

		RN AND LPN LICENSE REACTIVATIONS/REINSTATEMENTS				
		FY 2014	FY 2015	FY 2016	FY 2017	FY 2018
REACTIVATIONS						
RN		501	574	597	509	500
LPN		206	172	183	1 <i>75</i>	153
	TOTAL	707	746	780	684	653
REINSTATEMENTS						
RN		9	10	7	11	9
LPN		5	2	6	5	2
	TOTAL	14	12	13	16	11

The lowa Code provides that the lowa Board of Nursing may recognize a registered nurse or practical nurse license issued by another state under the condition that the licensee meets all the qualifications required in lowa.

Figure 15: Total Endorsements for RNs and LPNs, FY 2014-2018

		RN AND LPN LICENSE ENDORSEMENTS				
		FY 2014	FY 2015	FY 2016	FY 201 <i>7</i>	FY 2018
LICENSE TYPE						
RN		1,218	1,355	1,765	1,628	1,413
LPN		126	148	132	128	135
	TOTAL	1,344	1,503	1 , 897	1 , 756	1,548

FISCAL YEAR 2018 RESULTS

In FY 2018, there were a total of 1,548 total endorsements (RN and LPN combined) representing a decrease of 208 total endorsements over the previous year. Since 2014, the total number of endorsements grew by 15.2 percent.

VETERAN APPLICATION PROCESSING

Chapter 18 of 655 IAC provides that veterans shall be given priority and applications shall be expedited.

Figure 16: Veteran Application Processing Results, FY 2018

VETERAN APPLICATION PROCESSING					
APPLICATION TYPE	NUMBER OF APPLICATIONS	AVERAGE DAYS TO PROCESS			
ARNP					
Initial	89	19			
Reactivation	13	8			
Renewal	181	7			
RN					
Exam/Re-Exam	77	61			
Endorsement	126	41			
Renewal	1,932	-			
Reactivation	48	37			
LPN					
Exam/Re-Exam	19	47			
Endorsement	13	54			
Renewal	320	1			
Reactivation	16	42			
TOTAL	2,834	29			

APPLICATION PROCESS SUMMARY

In FY 2018, a total of 2,834 veteran applications were processed. This included: 283 ARNP licenses, 2,183 RN licenses, and 368 LPN licenses. Overall, the average length of time spent processing each request was 29 days. Initial license applications, on average, took the longest to process while renewals took the least amount of time.

All required materials need to be submitted before any application can be processed and a license is issued. The lowa Code provides that the lowa Board of Nursing may verify licensure of registered nurses or licensed practical nurses in this state to another state, territory, or foreign country. The lowa Board of Nursing verified 170 licenses for other states, employers, territories or foreign countries during FY 2018.

The lowa Board of Nursing implemented participation in the National Council of State Boards of Nursing NURSYS® verification of licensure system in January 2001. NURSYS® processes license verification requests sent to the National Council of State Boards of Nursing by nurses. The implementation of the NURSYS® verification system has affected the lowa Board of Nursing as follows:

Figure 17: License Verification, FY 2008-2018

LICENSE VERIFICATION					
FISCAL YEAR	VERIFICATIONS COMPLETED BY IBON	VERIFICATIONS REFERRED TO NURSYS			
2008	561	194			
2009	432	252			
2010	580	207			
2011	326	129			
2012	162	131			
2013	157	163			
2014	149	118			
2015	201	123			
2016	165	171			
2017	221	56			
2018	170	27			

LICENSURE: NUMBER OF LICENSEES

Figure 18, below, indicates the total number of active licenses in the State of lowa by fiscal year for both RNs and LPNs.

Figure 18: Total Number of Licenses (RN and LPN), FY 2014-2018

	NUMBER OF LICENSES, RN AND LPN				
	FY 2014	FY 2015	FY 2016	FY 201 <i>7</i>	FY 2018
REGISTERED NURSES					
Active	49,929	51,338	52,895	54,183	54,921
LICENSED PRACTICAL NURSES					
Active	11,544	11,371	11,11 <i>7</i>	10,721	10,366
RN AND LPN COMBINED					
Active	62,709	62,709	64,012	64,904	65,287

FISCAL YEAR 2018 RESULTS

In FY 2018, there were a total of 65,287 active licenses (RN and LPN combined). This reflects an increase of 383 active licenses over the previous year and a percentage increase of 4.1 percent since FY 2014.

DUPLICATES AND LICENSURE COMPACT

If current wallet cards are lost or destroyed a duplicate license must be issued. Licensees may also request a reissued wallet card in the event of a name, address change, or a change in multi-state privilege.

Figure 19: Duplicate and Reissued Licenses, FY 2014-2018

		DUPLI	CATES AND RE	SSUES	
	FY 2014	FY 2015	FY 2016	FY 201 <i>7</i>	FY 2018
DUPLICATES					
RN	267	228	237	245	222
LPN	55	59	51	52	55
ARNP	15	12	23	25	20
TOTAL	337	299	311	322	297
REISSUES					
RN	1 <i>7</i> 8	1 <i>87</i>	172	153	141
LPN	52	61	45	30	48
ARNP	18	15	15	24	12
TOTAL	248	263	232	207	201

NURSE LICENSURE COMPACT

Legislation enacting the Nurse Licensure Compact became effective on July 1, 2000. The compact provides for a state-based nursing license that is mutually recognized among all party states.

On April 21, 2017, Governor Terry Branstad signed legislation adopting the Enhanced Nurse Licensure Compact (eNLC). The eNLC replaces the current nurse licensure compact. The eNLC was implemented on January 19, 2018.

To date, there are 31 states which have adopted the eNLC.

LICENSURE: EMPLOYMENT STATISTICS

Figure 20 provides the employment statistics of RNs and LPNs licensed in lowa from FY 2014 through FY 2018.

Figure 20: Employed Statistics of Nurses Licensed in Iowa (RNs and LPNs), FY 2014-2018

	EMPLO	OYMENT STATIS	STICS OF NURSI	ES LICENSED IN	IOWA
	FY 2014	FY 2015	FY 2016	FY 201 <i>7</i>	FY 2018
REGISTERED NURSES					
Located in State	44,228	45,196	46,194	46,749	47,182
Employed in Nursing	42,557	44,719	44,751	41,033	41,797
Full-Time	32,759	34,739	34,952	31,838	32,737
Part-Time	9,798	9,980	9,799	9,195	9,060
Employed Outside of Nursing	2,093	2,593	2,801	1 , 887	1,716
Unemployed	4,421	3,412	3,076	1,541	1,456
Student	*	*	*	*	*
Retired	1,443	1,653	1 <i>,757</i>	1 <i>,</i> 751	1 ,7 91
Volunteer	159	254	293	281	265
LICENSED PRACTICAL NURSES					
Located in State	10,865	10,762	10,586	10,180	9,804
Employed in Nursing	8,710	9,320	9,195	8,066	<i>7</i> ,91 <i>7</i>
Full-Time	6,665	<i>7</i> ,105	7,034	6,058	5,979
Part-Time	2,045	2,215	2,161	2,008	1,938
Employed Outside of Nursing	1,020	1,375	1 , 497	999	913
Unemployed	1,900	1,556	1,561	604	530
Student	*	*	*	*	*
Retired	175	208	225	220	221
Volunteer	25	33	43	38	39

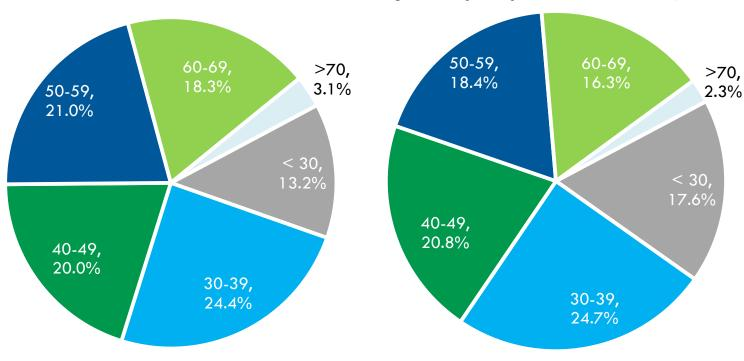
^{*}Students are included within 'unemployed' beginning FY 2013.

^{**}There are an additional 7,738 registered nurse licensees who reside out of the state/country. There are an additional 562 licensed practical nurses who reside out of the state/country. Details about their employment information is not available. Tables may not reconcile due to information that may be missing from the paper application submissions.

Figures 21 and **22** breakdown active in-state RNs and LPNs, respectively, by age range during FY 2018.

Figure 21: Age Range of Active In-State RNs, FY 2018

Figure 22: Age Range of Active In-State LPNs, FY 2018



AGE RANGE OF ACTIVE NURSES

In 2018, nearly half (42.4%) of registered nurses were 50 years old or older. This represents approximately 19,985 active in-state RNs.

In addition, nearly two-fifths (37.0%) of licensed practical nurses were 50 years old or older. This represents approximately 3,623 active instate LPNs.

STATISTICAL OVERVIEW

Figure 23 breaks down the number of active nurses who reside in lowa as well as by education level among registered nurses in lowa for FY 2018.

Figure 23: Active Nurse Demographics, FY 2018

	ACTIVE NURSE DEMOGRAPHICS						
	IOWA RESIDENCE	% OF TOTAL					
ACTIVE NURSES							
RN	47,182	82.8%					
LPN	9,804	17.2%					
TOTAL	56,986	-					
BASIC RN EDUCATION							
DIPLOMA	5,506	11.7%					
ADN	26,435	56.1%					
BSN	14,339	30.4%					
OTHER	857	1.8%					
TOTAL	47,137	-					
HIGHEST DEGREE HELD BY RNs							
DIPLOMA	3,569	7.6%					
ADN	19,546	41.4%					
BSN	15,639	33.2%					
OTHER BACCALAUREATE	2,515	5.3%					
MASTER'S IN NURSING	4,121	8.7%					
OTHER MASTER'S	1,112	2.4%					
DOCTORATE IN NURSING	513	1.1%					
OTHER DOCTORATE	1 <i>57</i>	0.3%					
TOTAL	47,172	-					

GENDER BREAKDOWN OF NURSES

Figure 24: Active RN and LPN Licensees by Gender, FY 2018

ACTIVE LICENSEES BY GENDER*	RN	LPN	TOTAL	% OF TOTAL
MALES	2,705	522	3,227	5.7%
FEMALES	44,476	9,282	<i>53,75</i> 8	94.3%
TOTAL	47,181	9,804	56,985	

^{*}Totals may include deceased licensees for whom the board has not been notified.

ENFORCEMENT

Investigators and staff logged 18,890 miles on agency-owned vehicles while traveling the State in the course of conducting investigations and nursing board business.

At the end of FY 2016, there were a total of 68 licensees who are being actively monitored by the enforcement division.

Sanctions and other discipline related board actions are reported to the National Council of State Boards of Nursing (NCSBN). Acting as the board's agent, the NCSBN then disseminates the information to the National Practitioner Data Bank and Healthcare Integrity and Protection Data Bank as required by law.

Quarterly reports were prepared after each board meeting that outline disciplinary actions taken by the Board. These statistics are published in the Board's newsletter and were submitted to the licensing authorities of the other states through the Disciplinary Report of the National Council of State Boards of Nursing.

DISCIPLINARY STATISTICS

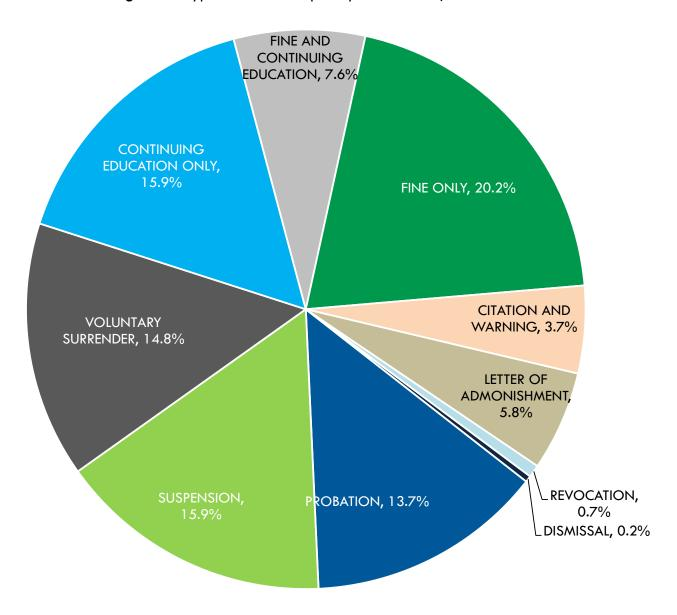
A total of 716 complaints were opened in FY 2018. During FY 2018, 497 cases were closed due to No Probable Cause.

Figure 25: Disciplinary Statistics, FY 2018

COMPLAINTS FILED	7 16
BOARD DISCIPLINARY ACTION	
PROBATION	38
SUSPENSION	44
VOLUNTARY SURRENDER	41
CONTINUING EDUCATION ONLY	44
FINE AND CONTINUING EDUCATION	21
FINE ONLY	56
CITATION AND WARNING	14
LETTER OF ADMONISHMENT	16
REVOCATION	2
DISMISSAL	1
TOTAL	277
TOTAL FINES ORDERED	\$18,400
CASES CLOSED WITHOUT ACTION	497
CRIMINAL CONVICTION/OUT OF STATE DISCIPLINARY	APPLICANTS
APPROVED	25
DENIED	2
LICENSE REINSTATEMENT REQUESTS	
APPROVED	11
DENIED	0

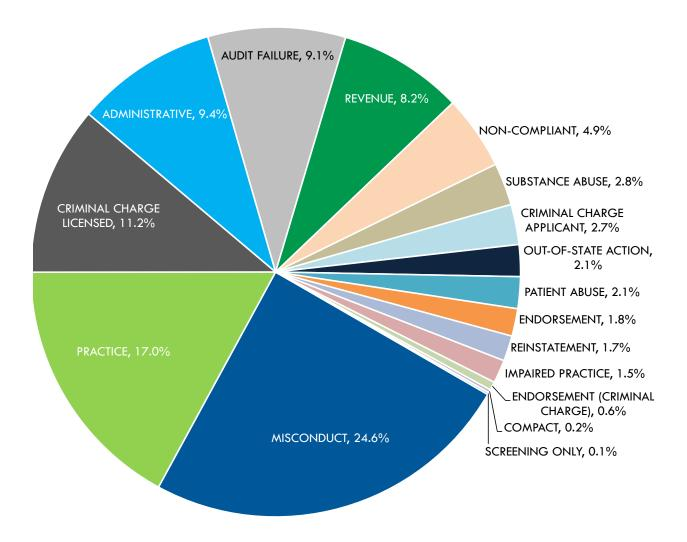
During FY 2018, 277 disciplinary actions were ordered by the Board. **Figure 26** breaks down, by percentage, what type of action was taken.

Figure 26: Type of Board Disciplinary Action Taken, FY 2018



ENFORCEMENT: CASE STATISTICS

Figure 27: Type of Enforcement Cases Opened, FY 2018

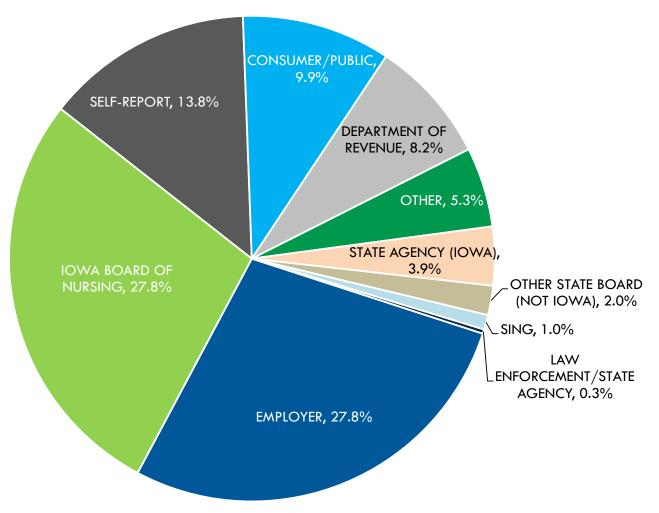


CASE TYPE SUMMARY

Of the 716 complaints filed in FY 2018, 24.6 percent of cases opened were misconduct, followed by: practice (17.0%), criminal charge licensed (11.2%), administrative (9.4%), audit failure (9.1%), and revenue (8.2%).

ENFORCEMENT: CASE STATISTICS

Figure 28: Type of Complainant by Cases Opened, FY 2018



The lowa Board of Nursing opens cases regarding audit failures, working without proper license status, reinstatement of license, and anonymous complaints.

CASE COMPLAINANT SUMMARY

Of the 716 complaints filed in FY 2018, 27.8 percent of cases were opened with the lowa Board of Nursing as the complainant. Additionally, 27.8 percent of cases were opened by an employer. Each of these complainants represent 199 of cases opened in FY 2018. The next largest complainant category was self-report which filed 13.8 percent of the total complaints in FY 2018, representing 99 cases.

CASE STATISTICS

1,200 1,000 1,020 970 800 852 779 764 758 749 716 600 640 646 633 588 400 200 0 2005 2006 2007 2008 2009 2010 2011 2012 2013 2014 2015 2016 2017 2018

Figure 29: Enforcement Cases Opened by Fiscal Year, 2005-2018

ENFORCEMENT CASE TRENDS

There was a substantial increase in the number of enforcement cases between the years 2006 and 2011 with the largest percentage increase occurring between 2010 and 2011 (26.1%).

Since 2011, however, enforcement cases have declined. The largest percentage decrease during this time period was between 2013 and 2014 (-21.9%). There was an 8.1 percent decrease of enforcement cases between FY 2017 and 2018.

ADMINISTRATION

Staffing

Kathy Cornwell, Secretary 3, retired in January 2018.

Presentations

The professional staff continued its efforts to acquaint nurses with the laws affecting nursing practice, education, and licensee/licensure regulations. During FY 2018 staff provided presentations to a variety of audiences including: nursing education programs, continuing education programs, facilities, and professional groups regarding: legal rights and responsibilities, impaired practice of chemically dependent nurses, workforce, and licensing issues.

Staff Representation on Committees and Organizations

- Iowa Action Coalition Steering Committee
- Iowa Association of Colleges of Nursing
- Iowa Association for Nursing Continuing Education
- Iowa Community College Nurse Educator Directors' Association
- Iowa Nurses' Association
- Iowa Online Nurse Residency Program Advisory Committee
- Iowa Organization of Nurse Leaders
- The National Forum of State Nursing Workforce Centers
- Nurse Licensure Compact Commission Executive Committee

Meetings, Conferences, and Training Attended by Staff

- CLEAR Training
- 2018 National Forum of State Nursing Workforce Centers Annual Conference
- NCSBN Annual Institute of Regulatory Excellence Conference
- Forum of State Nursing Workforce Centers' Executive Meeting
- NCSBN Annual Meeting
- National Healthcare Facility Rx Diversion Summit
- CLEAR National Certified Investigator and Inspector Training
- CLEAR/CAC Modernizing the Regulatory Framework for Telehealth
- NCSBN Discipline Case Management Conference
- NCSBN Mid-Year Meeting
- NLCA Executive Committee
- NCSBN Nursys Training
- 2018 NCSBN Executive Officer Summit
- NCSBN eNLC Transition Commission Meeting
- 2018 eNLC Legal Forum
- NCSBN IT Conference

ADMINISTRATION

Website

Staff continues updating the board website, which provides current information to licensees and the public. The home page also serves as the primary access site for online services, licensure, practice, continuing education, nursing education programs, enforcement, about the board, lowa Nurse Assistance Program, lowa law and administrative rules, and nursing workforce. An updated website was launched May 2, 2018.

The IBON Online Services continues to serve as the primary access site for online applications, verifications, ordering rosters, and updating contact information.

Social media features were launched in May 2018, including Facebook and Twitter.

Newsletter

The *Nursing Newsletter* is the official publication of the lowa Board of Nursing for the dissemination of all information, including: board action, rule revision, procedural requirements, and disciplinary action.

Four issues of the newsletter were published in FY 2018, with a total electronic distribution of 198,000 and approximately 61,600 copies distributed in print format.

The Board's publisher of the digital format of the newsletter is Capture Marketing, located in Des Moines, IA.

FEES

Licensing fees have been approved to support regulatory activities of the lowa Board of Nursing.

Fees are collected based upon the cost of sustaining the Board's mission to protect the public health, safety, and welfare. The renewal fee covers a three-year period. The last increase in licensing fees was FY 2004.

Figure 30: Licensing Fees of the Iowa Board of Nursing, FY 2018

Application for Examination	\$143.00
Application for Licenses by	\$169.00
Endorsement	Ψ107.00
Applicaton for Advanced	\$81.00
Registered Nurse Practitioner	\$61.00
Renewal of RN/LPN License	\$99.00
Renewal of ARNP License	\$81.00
Late Renewal of RN/LPN	\$149.00
License	\$149.00
Reactivation of RN/LPN	\$225.00
License	\$225.00
Certified Verification of	\$25.00
License	\$25.00
Duplicate/Re-Issue of Wallet	¢20.00
Card or Certificate	\$20.00
Non-Certified Employer	¢2.00
Verification of License	\$3.00
Returned Check	\$15.00

ADMINISTRATION: FINANCIAL REPORT

Figure 31: Financial Report - Receipts Table I, FY 2017-2018

	RECEIPTS					
	FY 2017	FY 2018				
TABLE I						
RECEIPTS						
0285 Reimbursement from Other Agencies	1,464					
0304 Other Agency Billings	<i>7</i> 11	377				
0515 Copy Fees	60	60				
0538 Examination Fees	325,630	307,470				
0566 Nursing Licenses	4,071,161	3,661,195				
0629 Hearing Fees	525	450				
0643 Refunds	130	110				
0642 Miscellaneous (DCI Fees)	303,568	274,365				
0649 Late Penalties (Retained)	32,815	32,440				
0650 Return Check Service Fee	15	45				
SUBTOTAL	\$4,736,079	\$4,276,512				
0649 Fines (to General Fund)	33,155	20,400				
TOTAL	\$4,769,234	\$4,296,912				

ADMINISTRATION: FINANCIAL REPORT

Figure 32: Financial Report - Disbursements Table II, FY 2017-2018

	DISBURSEMENTS				
TABLE II	FY 201 <i>7</i>	FY 2018			
DISBURSEMENTS					
101 Personal Services	2,193,988	2,151,499			
202 Personal Travel In-State	19,552	20,831			
203 State Vehicle Operation	3,720	2,791			
204 State Vehicle Depreciation	5,148	4,500			
205 Out-of-State Travel	23,228	23,509			
301 Office Supplies	35,161	18,395			
309 Printing and Binding	5,033	8,232			
313 Postage	29,767	28,670			
401 Communications	31,235	24,267			
402 Rentals	94,997	89,980			
405 Professional Services	0	600			
406 Outside Services	16,593	23,866			
407 Intra-State Transfers	3,380	1,433			
408 Advertising	3,634	699			
409 Outside Repairs	1,694	7,306			
414 Reimbursements to Other Agencies	10,443	12,473			
416 ITD Reimbursement	87,769	<i>57,</i> 300			
418 IT Outside Services	327,295	308,054			
432 Gov Transfer Attorney General	90,422	90,402			
433 Gov Transfer Auditor of State	873	1,073			
434 Gov Transfer Other Agencies	236,551	218,126			
503 Equipment Non-Inventory	589	1,51 <i>7</i>			
510 IT Equipment and Software	106,816	42,462			
602 Other (Credit Card Processing)	37 , 81 <i>5</i>	38,556			
705 Refunds	330	2,302			
TOTAL	\$3,366,033	\$3,178,843			

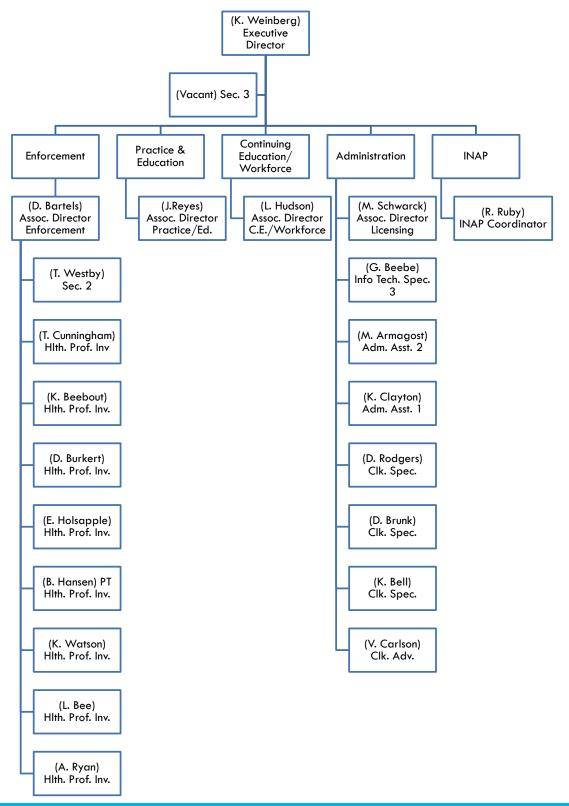
Totals may vary due to rounding.

Appropriation

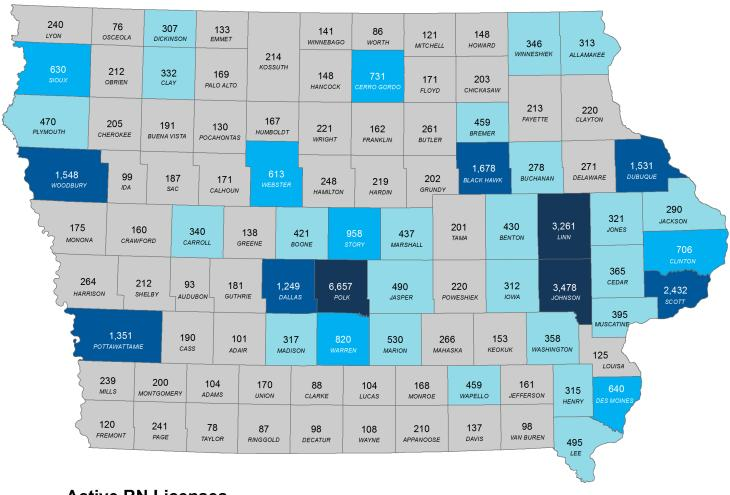
The Board's expense budget for FY 2018 was based on its revenue; no funds were appropriated to the Board by the Legislature. The Board of Nursing's FY 2018 budget, both on the revenue and expenditure side, was \$4,295,000. On the revenue side, the Board was \$18,683 short of the projected budget. On the expenditure side, the Board spent \$3,178,840 which was \$1,116,160 less than budgeted.

ADMINISTRATION: ORGANIZATIONAL CHART

Figure 33: Iowa Board of Nursing Staff, FY 2018



APPENDIX A ACTIVE RN LICENSES BY COUNTY



Active RN Licenses by County of Residence

76 - 271

272 - 530

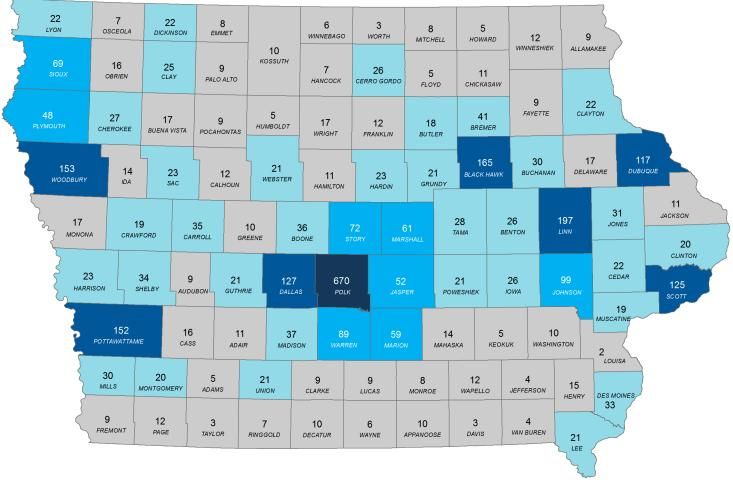
531 - 958

959 - 2,432


2,433 - 6,657

This map reflects the number of active RN licenses in lowa by county of residence.

APPENDIX A ACTIVE RN LICENSES HIGHEST-LEVEL EDUCATION: DIPLOMA



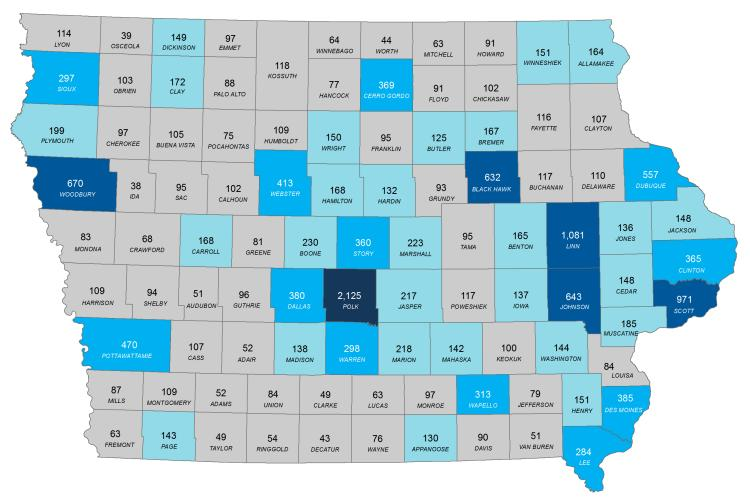
Diploma as Highest Level of Education for Active RNs by County of Residence



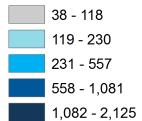
This map reflects the number of active RN licenses in lowa that have an education level of a diploma. The data is illustrated by county of residence.

ACTIVE RN LICENSES

HIGHEST-LEVEL EDUCATION: ASSOCIATE DEGREE



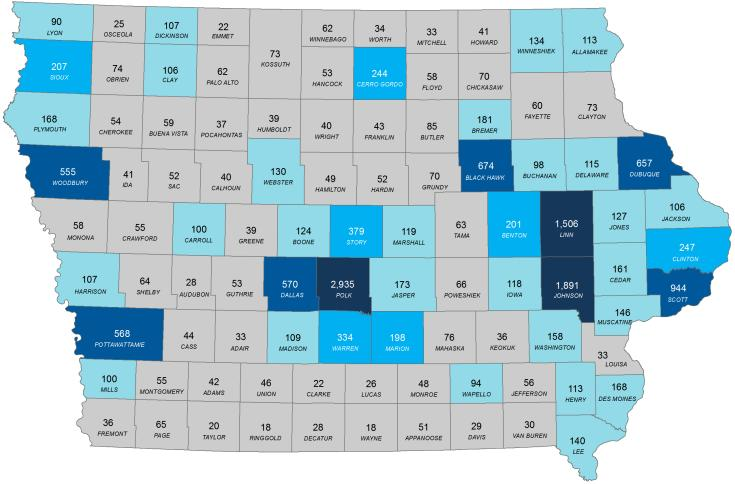
Associate Degree as Highest Level of Education for Active RNs by County of Residence



This map reflects the number of active RN licenses in lowa that have an education level of an associate degree. The data is illustrated by county of residence.

APPENDIX A ACTIVE RN LICENSES

HIGHEST-LEVEL EDUCATION: BACCALAUREATE



Baccalureate Degree as Highest Level of Education for Active RNs by County of Residence






This map reflects the number of active RN licenses in lowa that have an education level of a Baccalaureate degree. The data is illustrated by county of residence.

APPENDIX A ACTIVE RN LICENSES

HIGHEST-LEVEL EDUCATION: MASTER'S

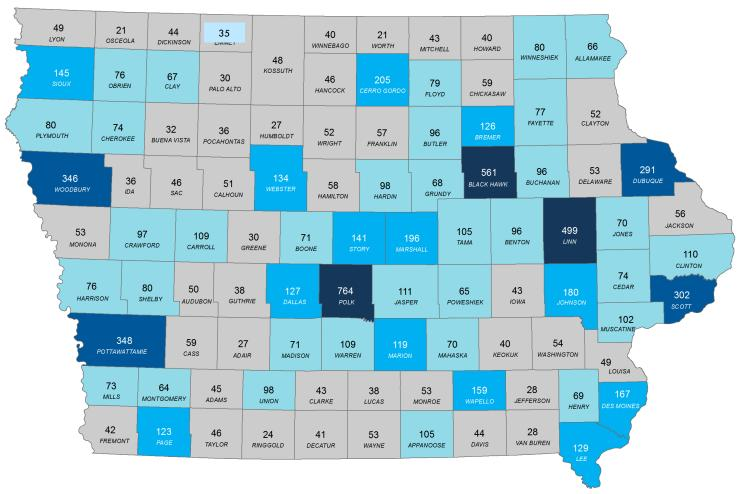
14 LYON	4 OSCEOLA	26 DICKIN		5 EMMET	11		8 INNEBAGO		5 ORTH	14 мітсня		9 HOWARD		40 INESHIEK	23 ALLAM	7	
50 sioux	17 OBRIEN	26 CLA		10 PALO ALTO	KOSSUTI		11 ANCOCK		81 O GORDO	17 FLOY		19 CHICKASA	w				
52 PLYMOUTH	26 CHEROKEE	9 BUENA	/ISTA	7 POCAHONTAS	13 HUMBOLD		14 WRIGHT		12 NKLIN	31 BUTLE		65 BREMER		24 FAYETTE		6 YTON	
153 WOODBURY	6 IDA		4	16 CALHOUN	46 WEBSTE		18 HAMILTON	j.	10 ARDIN	17 GRUN		184 BLACK HAI	WK B	27 UCHANAN	2 DELA		75 JUQUE
17 MONON	1	16 WFORD		35 RROLL G	8 REENE	29 BOONE		144 TORY		29 SHALL	14 TAM.		37 BENTON		431 LINN	23 JONES	20 JACKSON
22 HARR		17 SHELBY	5 AUDU	10 GUTH		54 Llas	834 POLA		44 JASP		14 POWES		27 IOWA		677 ohnson	31 CEDAR	347 scott
	143 POTTAWATTAN	ИΕ	20 CASS	5 ADA		31 Dison	90 WARR		50 MARIOI	v .	31 MAHASKA		11 :окик	41 washind		38 MUSCATINE 6 LOUISA	
}	21 MILLS	15	ERY	4 ADAMS	15 UNION	J.	6 ARKE	6 LUCA	AS	14 MONROE	и	38 APELLO		22 ERSON	31 HENRY	DES MOINES 46	
	11 FREMONT	19 PAGE		6 TAYLOR	8 RINGGOLD		15 ATUR	8 WAYN	NE ,	18 appanoos	E	13 DAVIS	1	13 BUREN	41 LEE	and the same of th	
															Lover		

Master's Degree as Highest Level of Education for Active RNs by County of Residence



This map reflects the number of active RN licenses in lowa that have an education level of a Master's degree. The data is illustrated by county of residence.

APPENDIX B ACTIVE LPN LICENSES BY COUNTY

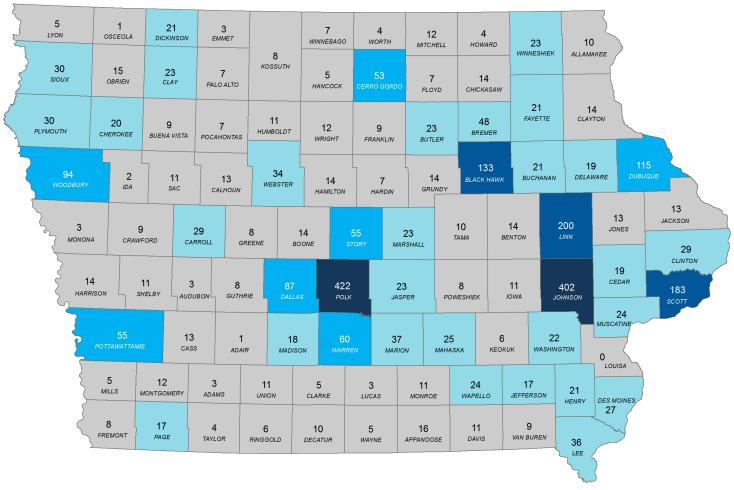


Active LPN Licenses by County of Residence



This map reflects the number of active LPN licenses in lowa by county of residence.

APPENDIX C ACTIVE ARNP LICENSES BY COUNTY



Active ARNP Licenses by County of Residence

0 - 16

17 - 48

49 - 115

116 - 200

201 - 422

This map reflects the number of active ARNP licenses in lowa by county of residence.



Iowa Board of Nursing

400 S.W. 8th Street, Suite B Des Moines, IA 50309-4685

Tel: (515) 281-3255 Fax: (515) 281-4825

nursing.iowa.gov

Report produced with assistance of:

lowa Workforce Development Labor Market Information Division

