2015 Annual Report of the Superintendent

Division of Credit Unions
Department of Commerce
State of Iowa

Published by The State of Iowa



STATE OF IOWA

TERRY E. BRANSTAD, GOVERNOR KIM REYNOLDS, LT. GOVERNOR

IOWA DEPARTMENT OF COMMERCE DIVISION OF CREDIT UNIONS JOANN JOHNSON, SUPERINTENDENT

THE HONORABLE TERRY E. BRANSTAD Governor of Iowa State Capitol Des Moines, Iowa 50319

Governor Branstad:

In accordance with Iowa Code § 533.114, it is my privilege to submit the annual report on the condition of Iowa's credit unions. The information contained in the 2015 Iowa Annual Report of the Superintendent is compiled from year-end call reports filed with this office and with the National Credit Union Administration, the U.S. Government agency insuring deposits in all Iowa credit unions. The statement of condition of Iowa's credit unions, included within this Report, represents the 95 state-chartered credit unions whose principal place of business is in this state. Continuing the trend of previous years, Iowa credit unions' financial stability remains strong and demonstrates that credit unions are favorably positioned to serve the financial needs of the citizens of this state. The aggregate net worth of Iowa's natural person state-chartered credit unions remains strong at 10.53% of total assets. This ratio is an important indicator of credit union preparedness to meet and withstand the financial challenges of today and into the foreseeable future.

Iowa credit unions are not-for-profit financial cooperatives with over 1,059,303 member-owners. Membership grew by 28,986 in 2015, indicating credit unions are offering the products and services to meet the borrowing and savings needs of their member-owners. Total assets grew 10.3%, loans grew 12.7%, and the year ended with a respectable 86.9% loan-to-savings ratio. Credit unions returned 13.1% of total income to their members last year in the form of dividends and interest on savings and deposits, while increasing total equity by 9.2%. These figures indicate Iowa credit unions are continuing to contribute to the financial well-being of their members and improving the economy in their communities. It remains the Division of Credit Union's policy to perform its regulatory and supervisory responsibilities in a diligent manner, while maintaining a responsive attitude to the needs of Iowa's credit unions and the citizens of this state.

Respectfully submitted,

JoAnn M. Johnson

Superintendent of Credit Unions

Jo Ann M. Johnson

Table of Contents

General Information	
Letter of Transmittal, Superintendent of Credit Unions	2
Table of Contents	3
Division of Credit Unions Review Board Gubernatorial Appointees	4
Division of Credit Unions Staff	4
Division of Credit Unions Revenue and Expenses	5
Credit Union Changes	
Credit Union Name Changes During 2015	6
Credit Union Mergers and Dissolutions in 2015	6
Financial Statements	
Consolidated Financial Condition of Iowa State Chartered Credit Unions	7
Consolidated Income Statement of Iowa State Chartered Credit Unions	8
Summary of Key Information	
Asset Growth Graph	9
Number of Credit Unions	9
Net Worth Graph	10
Net Worth Growth vs. Asset Growth Graph	10
Credit Union Statistics	
Iowa Credit Unions by City	11
Asset Ranking of Iowa State Chartered Credit Unions	17

Division of Credit Unions Review Board Gubernatorial Appointees

Board Member	City	Term Begining	Term Ending
Dave J. Cale	West Des Moines	May 1, 2012	April 30, 2018
Timothy J. Marcsisak	Atlantic	May 1, 2015	April 30, 2018
Becky L. Zemlicka	Clive	May 1, 2012	April 30, 2018
Janet C. Pepper **	Des Moines	May 1, 2011	April 30, 2017
Lorraine Groves **	Des Moines	May 1, 2015	April 30, 2016
Jeffrey L. Hayes *	Cherokee	May 1, 2013	April 30, 2016
Tahira K. Hira ***	Ames	May 1, 2013	April 30, 2016
Scott Zahnle	Ames	May 1, 2013	April 30, 2016

^{*} Chairperson

Division of Credit Unions Staff

Employee	Title
JoAnn M. Johnson	Superintendent
Sara K. Larkin	Secretary
Janet S. Johnson	Executive Officer and Legal Counsel
Amanda S. Swangel	Information Technology Specialist
Ann E. Mulcahy	Credit Union Examiner Supervisor
Kevin P. Gorman	Senior Credit Union Examiner
Christopher M. Kumpf	Senior Credit Union Examiner
Erik K. Sorensen	Senior Credit Union Examiner
Craig E. Stewart	Senior Credit Union Examiner
David Benitez	Credit Union Examiner
Stephen D. Hindman	Credit Union Examiner
Ted Rave	Credit Union Examiner
Joe Ready	Credit Union Examiner
Jackson Williams	Credit Union Examiner

^{**} Public Member

^{***} Resigned before end of term, replaced by Lorraine Groves.

Division of Credit Unions Revenue and Expenses 7/1/2014 Through 6/30/2015

REVENUE	
Operating Fees	\$1,623,023
Other	\$13,501
TOTAL REVENUE	\$1,636,524
EXPENSES	
Salaries and Wages	\$1,070,971
FICA, IPERS, Ins.	\$335,464
Subtotal	\$1,406,435
	4 1, 10 2, 10 2
Travel	
In State	\$74,973
Out of State	\$7,142
Subtotal	\$82,115
Office	
Supplies	\$7,559
Postage	\$736
Communications	\$20,641
Building Rent	\$38,969
IT Equipment/Sofware	\$759
Equipment Repairs & Service	\$2,712
Equipment Purchases	\$6,597
Organization Dues & Subscriptions	\$12,359
Printing & Advertising Expenses	\$1,020
Subtotal	\$91,352
Other	
Transfers to Auditor of State	\$7,687
Transfers to Attorney General	\$12,000
Transfers to Office of Chief Information Officer	\$20,413
Transfers to Other Agencies	\$11,644
DAS Indirect Cost Expense	\$4,347
Subtotal	\$56,091
TOTAL EXPENSES	\$1,635,993
Balance Carried Forward*	\$531

^{*} The balance carried forward, which can be positive or negative, is applied to revenue and disbursements during the State's fiscal year of July 1 to June 30, in accordance with lowa Code Section 533.11. The fees for a fiscal year are based upon the actual operating costs of the Division of Credit Unions for that fiscal year.

Credit Union Name Changes During 2015

Charter #	City	Old Name	New Name
3	West Des Moines	First Class	First Class Community
664	Mason City	MCLG Family	CENT

Credit Union Mergers and Dissolutions in 2015

Charter #	City	Credit Union
44	Waterloo	Midwest Federal Employees merged with Veridian.
163	Mason City	Northwestern States Cement Employee's merged with CENT.
332	Cedar Falls	Waterloo Police merged with Veridian.
362	Dubuque	General Drivers merged with Alliant.
463	Des Moines	USDA merged with Des Moines Police Officers.
469	West Des Moines	United Service Community merged with Marine.
504	Lehigh	Lehigh Valley merged with Peoples.
628	Burlington	Three I merged with Alliant.
655	Dubuque	AY McDonald Employees merged with Holy Ghost Parish.
712	Chariton	SCICAP closed.
737	Clinton	Chemical merged with Du Trac Community.

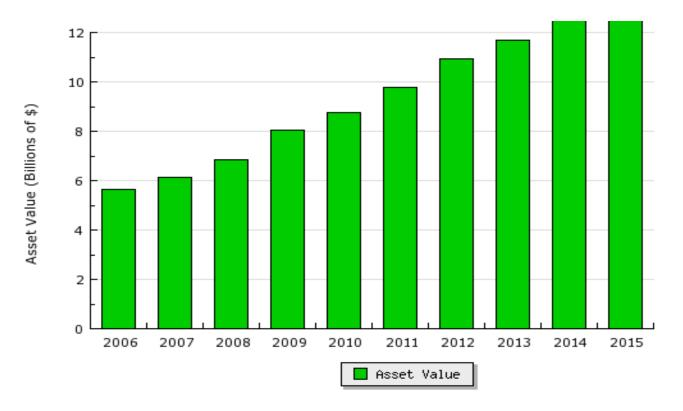
Consolidated Financial Condition of Iowa State Chartered Credit Unions

	12/31/2015	% Change	#/\$ Change	12/31/2014
Number of Credit Unions	95	-10.38%	-11	106
Number of Members	1059303	2.81%	28986	1030317
ASSETS				
Total Loans	\$10,271,958,465	12.69%	\$1,156,840,131	\$9,115,118,334
Allowance for Loan Loss	\$72,759,459	3.37%	\$2,371,549	\$70,387,910
Net Loans	\$10,199,199,006	12.76%	\$1,154,468,582	\$9,044,730,424
Loans Held For Sale	\$59,983,613	49.31%	\$19,808,907	\$40,174,706
Cash	\$902,668,217	24.54%	\$177,874,293	\$724,793,924
Investments	\$2,139,182,025	-5.08%	(\$114,518,765)	\$2,253,700,790
Fixed Assets	\$314,671,873	7.2%	\$21,129,509	\$293,542,364
Other Assets	\$312,645,283	17.18%	\$45,842,117	\$266,803,166
Insurance Fund Deposit	\$103,743,545	6.59%	\$6,410,915	\$97,332,630
TOTAL ASSETS	\$14,034,332,224	10.3%	\$1,310,847,151	\$12,723,485,073
LIABILITIES				
Shares	\$3,413,184,386	8.84%	\$277,152,344	\$3,136,032,042
Share Drafts	\$1,750,372,237	15.24%	\$231,536,544	\$1,518,835,693
Other Shares & Deposits	\$6,652,204,479	8.22%	\$505,329,633	\$6,146,874,846
Total Savings	\$11,815,761,102	9.39%	\$1,014,018,521	\$10,801,742,581
Other Liabilities	\$123,340,980	12.96%	\$14,149,712	\$109,191,268
Notes Payable	\$630,297,579	33.4%	\$157,822,402	\$472,475,177
Legal Reserve	\$425,993,128	11.41%	\$43,644,453	\$382,348,675
Other Reserves	\$174,554,454	5.84%	\$9,626,856	\$164,927,598
Undivided Earnings	\$846,741,054	10.54%	\$80,765,215	\$765,975,839
Unrealized Gains/Losses	(\$3,687,158)	-134.58%	(\$14,348,675)	\$10,661,517
Other Equity	(\$4,520,091)	-24.13%	\$1,437,841	(\$5,957,932)
Total Equity	\$1,439,108,836	9.19%	\$121,151,414	\$1,317,957,422
TOTAL LIABILITIES	\$14,034,332,224	10.3%	\$1,310,847,151	\$12,723,485,073
Total Capital	\$1 511 060 20F	0 00/	¢122 522 062	¢1 200 245 222
Total Capital	\$1,511,868,295	8.9%	\$123,522,963	\$1,388,345,332

Consolidated Income Statement of Iowa State Chartered Credit Unions

	12/31/2015	% of Income	12/31/2014	% of Income	% Change
INCOME					
Interest on Loans	\$440,056,968	66.49%	\$404,480,585	66.17%	8.8%
Less: Interest Refund	(\$106,714)	-0.02%	(\$75,446)	-0.01%	41.44%
Net Interest Income	\$439,950,254	66.47%	\$404,405,139	66.16%	8.79%
Income Trading Securities	\$0	0%	\$0	0%	0%
Investment Income	\$44,608,961	6.74%	\$46,701,226	7.64%	-4.48%
Fee Income	\$88,560,616	13.38%	\$83,387,860	13.64%	6.2%
Other Operating Income	\$88,735,825	13.41%	\$76,763,777	12.56%	15.6%
TOTAL INCOME	\$661,855,656	100%	\$611,258,002	100%	8.28%
OPERATING EXPENSE					
Compensation & Benefits	\$201,177,891	30.4%	\$183,562,526	30.03%	9.6%
Travel & Conference	\$4,624,236	0.7%	\$4,038,177	0.66%	14.51%
Office Occupancy	\$26,083,219	3.94%	\$25,329,833	4.14%	2.97%
Office Operations	\$59,761,337	9.03%	\$55,623,839	9.1%	7.44%
Education & Promotional	\$20,933,691	3.16%	\$18,883,247	3.09%	10.86%
Loan Servicing	\$31,969,924	4.83%	\$29,214,766	4.78%	9.43%
Professional Services	\$37,073,916	5.6%	\$33,635,111	5.5%	10.22%
Provision for Loan and Lease Loss	\$36,184,414	5.47%	\$39,973,965	6.54%	-9.48%
Member Insurance	\$229,424	0.03%	\$586,653	0.1%	-60.89%
Operating Fee	\$1,555,377	0.24%	\$1,584,851	0.26%	-1.86%
Miscellaneous	\$7,837,718	1.18%	\$7,281,221	1.19%	7.64%
TOTAL OPERATING EXPENSE	\$427,431,147	64.58%	\$399,714,189	65.39%	6.93%
INTEREST EXPENSE					
Dividends on Shares	\$72,637,724	10.97%	\$64,106,529	10.49%	13.31%
Inerest on Deposits	\$13,993,218	2.11%	\$13,909,276	2.28%	0.6%
Interest on Borrowed Funds	\$6,967,469	1.05%	\$5,649,632	0.92%	23.33%
TOTAL INTEREST EXPENSE	\$93,598,411	14.14%	\$83,665,437	13.69%	11.87%
Gain/(Loss) Fixed Assets	(\$608,910)	-0.09%	(\$1,027,291)	-0.17%	-40.73%
Gain/(Loss) Investments	\$706,920	0.11%	\$2,906,123	0.48%	-75.67%
NCUSIF Restablization Expense	\$0	0%	(\$37,156)	-0.01%	-100%
Non-Operating Income	\$1,596,738	0.24%	\$947,855	0.16%	68.46%
Net Income Before Required Reserve Tr	ansfers\$142,520,846	21.53%	\$130,478,978	21.35%	9.23%
Required Reserve Transfer	\$41,200,669	6.23%	\$25,163,438	4.12%	63.73%
NET INCOME	\$101,320,177	15.31%	\$105,315,540	17.23%	-3.79%

Asset Growth

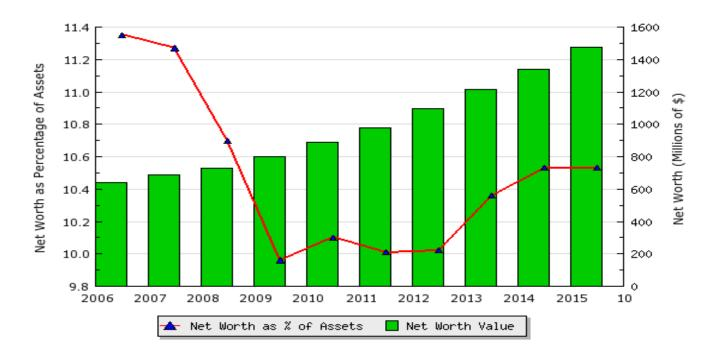


lowa's 95 state chartered credit unions reported total assets of \$14.03 billion at the close of December 31, 2015. As the graph illustrates, assets in lowa's state chartered natural person credit unions have grown steadily for ten years. This indicates that lowa's credit unions continue to prosper and serve their members.

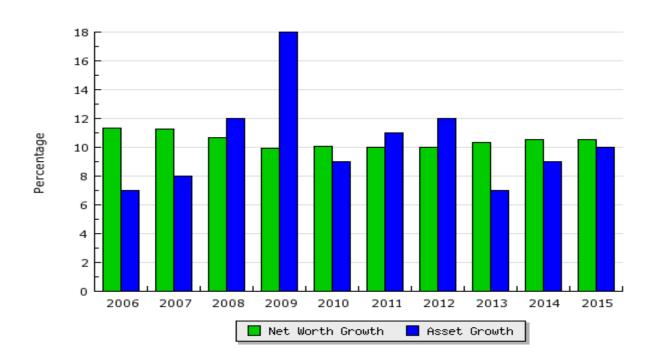
Number of Credit Unions

Year	Beginning	Approved	Cancelled	Ending
2015	106	0	11	95
2014	114	0	8	106
2013	120	0	6	114
2012	129	0	9	120
2011	133	0	4	129
2010	136	0	3	133
2009	139	0	3	136
2008	142	0	3	139
2007	149	0	7	142
2006	150	0	1	149

Net Worth



Net Worth Growth vs. Asset Growth



Location, Name	Address	Total Assets	Net Loans	Savings & Deposits	Other Liabilities	Net Worth	Other Equity
Ames							
Greater Iowa	801 Lincoln Way	\$358,748,608	\$263,457,457	\$317,193,294	\$8,395,831	\$33,504,504	(\$345,021)
River Valley	2811 E 13th Street	\$56,119,191	\$33,714,010	\$49,540,479	\$118,513	\$6,460,199	\$0
Atlantic							
Nishna Valley	200 Maple Street	\$30,938,687	\$14,394,237	\$28,320,387	\$150,045	\$2,468,255	\$0
Bettendorf							
Ascentra	1710 Grant Street	\$369,221,598	\$273,242,574	\$292,576,240	\$38,979,352	\$37,964,600	(\$64,694)
Burlington							
Burlington Municipal Employees	418 Valley Street	\$4,849,971	\$3,009,292	\$4,356,394	\$17,710	\$475,867	\$0
Casebine Community	485 West Burlington Avenue	\$32,668,576	\$14,863,647	\$27,118,816	\$196,832	\$5,356,683	(\$3,755)
Des Moines County Postal	300 N Main Room 217	\$2,369,857	\$1,411,701	\$1,895,944	\$673	\$473,240	\$0
Camanche							
1st Gateway	Highway 67 N	\$124,655,100	\$100,645,084	\$104,307,804	\$7,959,887	\$12,387,409	\$0
Cedar Falls							
Cedar Falls Community	123 W 4th Street	\$100,121,820	\$69,678,200	\$85,017,392	\$889,574	\$14,966,644	(\$751,790)
UNI	802 W 29th Street	\$20,421,746	\$7,905,772	\$17,490,831	\$48,538	\$2,709,160	\$0
Cedar Rapids							
Collins Community	1150 42nd Street NE	\$924,526,374	\$668,048,193	\$741,938,117	\$98,293,139	\$88,918,909	(\$4,623,791)
Linn Area	3015 Blairs Ferry Road NE	\$366,047,172	\$274,777,370	\$283,971,275	\$49,549,121	\$32,862,619	(\$335,843)
Metco	115 8th Avenue SW	\$29,480,016	\$18,777,620	\$25,923,702	\$184,920	\$3,371,394	\$0
Quaker Oats	3535 Center Point Road NE	\$8,402,426	\$5,918,671	\$7,107,774	\$43,883	\$1,250,769	\$0
St Ludmila's	2107 J Street SW	\$373,396	\$263,103	\$262,166	\$1,921	\$109,309	\$0
Teamsters Local #238	5050 J Street SW	\$7,817,216	\$3,284,783	\$6,847,051	\$48,226	\$921,939	\$0
Centerville							
Industrial Employees	1513 S 18th Street	\$8,943,851	\$3,900,303	\$7,650,487	\$22,591	\$1,270,773	\$0

Location, Name	Address	Total Assets	Net Loans	Savings & Deposits	Other Liabilities	Net Worth	Other Equity
.							
Charles City							
Family Community	1211 N Grand Avenue	\$17,935,859	\$8,389,044	\$15,678,266	\$59,002	\$2,198,591	\$0
Cherokee							
North Star Community	1030 S Second Street	\$82,724,355	\$43,405,488	\$73,891,228	\$321,710	\$8,400,094	\$111,323
Clinton							
Aegis	1200 North 2nd Street	\$13,092,655	\$10,577,753	\$11,458,122	\$43,657	\$1,590,876	\$0
Council Bluffs							
North Western Employees	1411 W Broadway	\$7,669,212	\$3,597,206	\$6,284,108	\$9,691	\$1,375,413	\$0
United	1900 W Broadway	\$16,203,734	\$5,031,247	\$14,681,516	\$10,653	\$1,511,565	\$0
Davenport							
Bent River Community	709 E. 46th Street	\$24,198,332	\$14,473,687	\$21,557,503	\$126,396	\$2,514,433	\$0
Davenport Police Department	227 W 4th Street	\$4,140,757	\$1,919,784	\$3,573,240	\$10,023	\$557,494	\$0
MA Ford Employees	7737 NW Blvd	\$1,504,259	\$665,633	\$1,291,579	\$32	\$212,648	\$0
The Family	1530 W 53rd Street	\$144,644,266	\$80,757,240	\$125,884,414	\$894,801	\$18,030,000	(\$164,949)
Denison							
Consumers	1404 Broadway	\$6,214,095	\$3,336,101	\$5,340,282	\$30,021	\$843,792	\$0
Dec Maines							
Des Moines	475 NW/ Hoffman Lang	\$00.700.060	¢70.467.466	¢02.024.202	¢4 507 040	CO 404 024	\$65,725
Affinity	475 NW Hoffman Lane	\$92,792,863	\$72,167,466	\$83,034,392	\$1,507,912	\$8,184,834	
Capitol View	1000 E Grand Avenue	\$32,071,927	\$21,858,931	\$26,571,801	\$610,800	\$4,889,326	\$0
Cornerstone Community	414 61st Street	\$21,608,501	\$12,107,019	\$19,359,044	\$19,028	\$2,234,862	(\$4,433)
Des Moines Fire Department	1330 Mulberry Street	\$4,969,724	\$3,394,429	\$4,146,002	\$0	\$823,722	\$0
Des Moines Metro	100 University Avenue	\$50,868,435	\$23,080,791	\$44,223,991	\$544,788	\$6,099,656	\$0
Des Moines Police Officers	423 E Court Ave	\$51,685,051	\$32,753,811	\$42,891,905	\$1,250,155	\$7,542,991	\$0
Des Moines Water Works	2201 George Flagg Parkway	\$1,576,013	\$1,137,818	\$1,390,788	\$4,479	\$180,746	\$0

Location, Name	Address	Total Assets	Net Loans	Savings & Deposits	Other Liabilities	Net Worth	Other Equity
Des Moines continued							
EMC	712 Walnut	\$7,880,437	\$2,564,104	\$7,147,652	\$19,524	\$713,261	\$0
Polk County	111 Court Avenue - Adm Bldg	\$4,879,709	\$3,968,623	\$4,101,121	(\$3,304)	\$781,892	\$0
Premier	800 9th Street	\$144,863,867	\$111,863,369	\$126,482,455	\$3,580,216	\$14,801,196	\$0
Tradesmen Community	1400 2nd Avenue	\$48,628,452	\$25,785,625	\$41,618,876	\$250,022	\$6,759,607	(\$53)
Village	601 E Court	\$11,400,939	\$7,386,580	\$9,763,830	\$91,498	\$1,545,611	\$0
Dubuque							
Alliant	1200 Associates Drive, Suite 102	\$112,992,976	\$79,908,105	\$100,161,696	\$827,393	\$12,003,887	\$0
Du Trac Community	3465 Asbury Road	\$623,440,087	\$402,540,190	\$547,628,610	\$3,546,496	\$75,023,963	(\$2,758,982)
Dubuque Postal Employees	1155 Loras	\$4,312,748	\$859,554	\$3,795,393	\$25,613	\$491,742	\$0
Dupaco Community	3999 Pennsylvania Ave.	\$1,339,209,045	\$792,575,894	\$1,113,552,586	\$26,646,588	\$198,086,034	\$2,515,000
Holy Ghost Parish	66 W. 32nd St.	\$27,910,382	\$380,926	\$24,736,582	\$95,556	\$3,078,244	\$0
IntegrUS	1200 Associates Drive, Suite 101	\$20,117,324	\$16,335,469	\$18,147,668	\$68,336	\$1,901,320	\$0
Morrison Employees	66 W. 32nd Street	\$1,657,819	\$224,631	\$1,149,163	\$2,914	\$505,742	\$0
Eldora							
ETS	3211 W Edgington Avenue	\$2,473,946	\$808,142	\$2,092,628	\$4,041	\$377,277	\$0
Estherville							
Employees	2714 Central Avenue	\$85,982,836	\$43,452,462	\$66,359,182	\$3,104,165	\$16,519,489	\$0
Fort Dodge							
Fort Dodge Citizens Community	2012 1at Avanua Couth	¢400 222 766	¢420 277 405	¢450,700,050	PO 007 440	\$25.664.070	\$0
•	2012 1st Avenue South	\$188,222,766	\$138,377,185	\$159,723,353	\$2,837,443	\$25,661,970	
Fort Dodge Family	407 2nd Avenue S	\$26,218,999	\$12,716,693	\$22,895,824	\$151,983	\$3,171,192	\$0 \$0
Frontier Community	13 S 3rd Street	\$18,924,513	\$4,186,971	\$16,322,025	\$247,564	\$2,354,924	ΦΟ
Fort Madison							
DuPont Employees	801 35th Street	\$3,397,463	\$2,074,583	\$2,792,113	\$2,382	\$602,968	\$0
Harlan							
Town and Country	1414 Chatburn Ave	\$18,542,950	\$14,923,367	\$16,292,448	\$58,707	\$2,191,795	\$0

Location, Name	Address	Total Assets	Net Loans	Savings & Deposits	Other Liabilities	Net Worth	Other Equity
He work a laft							
Humboldt	4000 N 40th Ctro at	#20.000.040	¢40.044.474	POE EOO 700	#24.020	¢4.704.000	ФО.
Power Co-op Employees	1208 N 13th Street	\$30,292,348	\$12,844,471	\$25,522,788	\$34,632	\$4,734,928	\$0
Jesup							
St Athanasius	1255 3rd Street	\$656,232	\$577,711	\$555,806	\$380	\$100,046	\$0
Johnston							
Community Choice	6163 NW 86th Street, Suite 105	\$445,633,483	\$340,278,895	\$399,775,791	\$3,141,099	\$43,021,016	(\$304,423)
Keokuk							
KAH	1600 Morgan Street	\$1,801,196	\$749,033	\$1,270,942	\$19,284	\$510,970	\$0
LeeCo	123 Boulevard Road, Ste. 5	\$3,623,474	\$2,117,750	\$2,932,391	\$3,427	\$687,656	
SECU	3200 Main Street	\$2,121,592	\$699,996	\$1,649,205	\$5,729	\$466,658	\$0
The Hub-Co	310 Bank Street	\$16,969,149	\$6,418,432	\$15,103,410	\$42,420	\$1,823,319	\$0
Le Mars							
NW IOWA	1411 Industrial Road SW	\$43,133,371	\$25,314,326	\$38,475,697	(\$38,246)	\$4,695,920	\$0
Manakalitanin							
Marshalltown	1004 E Main Street	¢27,020,442	¢47.040.026	\$20.454.674	¢64.400	\$5,404,248	\$0
Lennox Employees		\$37,920,112	\$17,940,836 \$74,777,074	\$32,451,674	\$64,190		\$0 \$0
Members 1st Community	910 S 12th Avenue	\$150,023,984	\$71,777,271	\$134,388,107	\$874,233	\$14,761,644	\$ 0
Mason City							
ACE	1028 14th Street SE	\$9,779,632	\$1,708,391	\$8,679,964	\$6,044	\$1,093,624	\$0
CENT	1341 6th Street SW	\$40,758,033	\$28,235,962	\$33,873,479	\$118,257	\$6,766,297	\$0
Gas & Electric Employees	22 2nd Street NW	\$5,635,553	\$2,716,907	\$4,064,250	\$4,000	\$1,567,303	\$0
Iowa Heartland	1602 S Monroe Avenue	\$22,207,678	\$12,430,315	\$17,943,270	\$30,271	\$4,234,137	\$0
North Iowa Community	P.O. Box 1248	\$61,646,590	\$49,517,977	\$54,147,940	\$936,992	\$6,561,658	\$0
Mount Pleasant							
5 Star Community	P.O. Box 28	\$27,863,832	\$19.138.298	\$24,825,229	\$84,592	\$2,963,833	(\$0.922 <u>)</u>
5 Star Community	F.U. DUX 20	⊅∠1,003,83 ∠	\$19,130,298	\$24,025,229	ф04,592	⊅∠, ყნა,833	(\$9,822)

Location, Name	Address	Total Assets	Net Loans	Savings & Deposits	Other Liabilities	Net Worth	Other Equity
Muscatine							
Members Community	159 Colorado Street	\$53,751,844	\$38,315,492	\$46,011,363	\$2,894,664	\$4,838,528	\$7,289
Newton							
Advantage	121 W Third Street N	\$63,872,538	\$33,106,988	\$53,150,788	\$941,732	\$9,780,018	\$0
North Liberty							
University of Iowa Community	2355 Landon Road	\$3,195,095,197	\$2,881,145,423	\$2,566,892,475	\$361,415,621	\$269,121,605	\$0
Ottumwa							
Community 1st	235 Richmond Avenue	\$572,585,908	\$480,875,166	\$503,707,385	\$19,371,224	\$49,507,299	\$0
Meridian	1206 N. Jefferson	\$29,301,262	\$12,617,133	\$25,236,631	\$52,202	\$4,034,397	(\$21,968)
Muni-Employees	City Hall 105 E 3rd Street	\$701,570	\$547,478	\$602,051	\$5,206	\$94,313	\$0
River Community	644 W 2nd Street	\$17,704,555	\$10,297,643	\$15,182,229	\$111,974	\$2,410,352	\$0
Shenandoah							
HomeTown	1600 Airport Road	\$2,677,665	\$1,969,563	\$2,081,890	\$24,815	\$570,960	\$0
Sioux City							
Midwest Community	1909 Old South Palmetto	\$27,043,946	\$7,942,838	\$24,642,738	\$84,114	\$2,317,094	\$0
Sioux Valley Community	1120 Sixth Street	\$27,462,626	\$14,784,277	\$23,179,711	\$183,724	\$4,099,191	\$0
Telco Triad Community	1420 Tri View Avenue	\$84,753,191	\$45,745,315	\$75,127,699	\$310,045	\$10,031,231	(\$715,784)
The Municipal	103 S Fairmount	\$16,071,033	\$6,647,235	\$14,636,127	\$13,063	\$1,421,843	\$0
Spencer							
Eaton Employees	32nd Avenue W	\$3,081,047	\$2,001,400	\$2,807,719	\$7,258	\$266,070	\$0
St. Charles							
NGPL Employees	510 West Carpenter	\$3,408,358	\$305,292	\$2,617,153	\$13,067	\$778,138	\$0
Urbandale							
Midland	2891 106th Street	\$47,411,694	\$30,421,104	\$40,629,446	\$261,497	\$6,520,751	\$0

Location, Name	Address	Total Assets	Net Loans	Savings & Deposits	Other Liabilities	Net Worth	Other Equity
Urbandale continued							
Polk County Schools Employees	3810 66th Street	\$10,824,345	\$4,006,069	\$9,620,425	\$15,148	\$1,188,772	\$0
Waterloo							
Allen Hospital Personnel	1825 Logan Avenue	\$5,428,598	\$4,173,953	\$4,398,385	\$19,217	\$1,010,996	\$0
Chicago Central and Commerce	1005 E 4th Street	\$7,045,373	\$2,329,537	\$5,510,810	\$119,015	\$1,415,548	\$0
Public Employees	624 Franklin Street	\$26,417,549	\$15,361,943	\$22,465,423	\$32,269	\$3,919,857	\$0
Veridian	1827 Ansborough Avenue	\$2,952,893,688	\$2,128,461,364	\$2,549,573,712	\$108,456,870	\$295,439,196	(\$576,090)
Warren	2022 Falls Avenue	\$4,157,355	\$1,366,624	\$3,140,739	\$5,607	\$1,011,009	\$0
Waterloo Firemen's	425 E 3rd Street	\$2,054,640	\$1,464,025	\$1,800,333	\$263	\$254,044	\$0
Webster City							
Peoples	310 First Street	\$31,001,706	\$20,969,636	\$26,686,941	\$112,275	\$4,205,186	(\$2,696)
Webster City Municipal	730 2nd Street	\$459,372	\$145,767	\$307,123	\$0	\$152,249	\$0
West Des Moines							
Financial Plus	1831 25th Street	\$167,593,648	\$70,030,393	\$149,118,018	\$863,800	\$17,792,740	(\$180,910)
First Class Community	2051 Westown Parkway	\$70,804,356	\$34,822,839	\$63,434,306	\$1,095,544	\$6,316,088	(\$41,582)

Asset Ranking of Iowa State Chartered Credit Unions

Rank	Name	Total Assets
1	University of Iowa Community *	\$3,195,095,197
2	Veridian *	\$2,952,893,688
3	Dupaco Community *	\$1,339,209,045
4	Collins Community	\$924,526,374
5	Du Trac Community	\$623,440,087
6	Community 1st *	\$572,585,908
7	Community Choice	\$445,633,483
8	Ascentra	\$369,221,598
9	Linn Area	\$366,047,172
10	Greater Iowa *	\$358,748,608
11	Citizens Community	\$188,222,766
12	Financial Plus	\$167,593,648
13	Members 1st Community	\$150,023,984
14	Premier	\$144,863,867
15	The Family	\$144,644,266
16	1st Gateway	\$124,655,100
17	Alliant	\$112,992,976
18	Cedar Falls Community *	\$100,121,820
19	Affinity	\$92,792,863
20	Employees	\$85,982,836
21	Telco Triad Community *	\$84,753,191
22	North Star Community	\$82,724,355
23	First Class Community	\$70,804,356
24	Advantage	\$63,872,538
25	North Iowa Community	\$61,646,590
26	River Valley	\$56,119,191
27	Members Community	\$53,751,844
28	Des Moines Police Officers	\$51,685,051
29	Des Moines Metro *	\$50,868,435
30	Tradesmen Community	\$48,628,452
31	Midland	\$47,411,694
32	NW IOWA	\$43,133,371
33	CENT	\$40,758,033
34	Lennox Employees	\$37,920,112
35	Casebine Community	\$32,668,576
36	Capitol View	\$32,071,927
37	Peoples	\$31,001,706
38	Nishna Valley	\$30,938,687
39	Power Co-op Employees	\$30,292,348
40	Metco	\$29,480,016
41	Meridian	\$29,301,262
42	Holy Ghost Parish	\$27,910,382

Asset Ranking of Iowa State Chartered Credit Unions

43 5 Star Community \$27,863,832 44 Sioux Valley Community * \$27,462,626 45 Midwest Community \$22,043,946 46 Public Employees \$26,417,549 47 Fort Dodge Family \$26,218,999 48 Bent River Community \$24,198,332 49 Iowa Heartland \$22,207,678 50 Cornerstone Community \$21,608,501 51 UNI \$20,421,746 52 IntegrUS \$20,117,324 53 Frontier Community \$18,924,513 54 Town and Country \$18,542,950 55 Family Community \$17,935,859 56 River Community * \$17,945,55 57 The Hub-Co * \$16,969,149 58 United \$16,071,033 59 The Municipal \$16,071,033 60 Aegis \$13,092,655 61 Village \$11,400,939 62 Polk County Schools Employees \$10,824,345 63	Rank	Name	Total Assets		
45 Midwest Community \$27,043,946 46 Public Employees \$26,417,549 47 Fort Dodge Family \$26,218,999 48 Bent River Community \$24,198,332 49 lowa Heartland \$22,207,678 50 Cornerstone Community \$21,608,501 51 UNI \$20,421,746 52 IntegrUS \$20,117,324 53 Frontier Community \$18,924,513 54 Town and Country \$18,924,950 55 Family Community \$17,704,555 56 River Community \$17,704,555 57 The Hub-Co * \$16,969,149 58 United \$16,203,734 59 The Municipal \$16,071,033 60 Aegis \$13,092,655 61 Village \$11,400,939 62 Polk County Schools Employees \$10,824,345 63 ACE \$9,779,632 64 Industrial Employees \$8,494,851 65 Quaker Oa	43	5 Star Community	\$27,863,832		
46 Public Employees \$26,417,549 47 Fort Dodge Family \$26,218,999 48 Bent River Community \$24,198,332 49 Iowa Heartland \$22,207,678 50 Cornerstone Community \$21,608,501 51 UNI \$20,421,746 52 IntegrUS \$20,117,324 53 Frontier Community \$18,924,513 54 Town and Country \$18,924,513 54 Town and Country \$18,924,513 55 Family Community \$17,935,659 56 River Community* \$17,935,659 57 The Hub-Co* \$16,969,149 58 United \$16,203,734 59 The Municipal \$16,071,033 60 Aegis \$13,092,655 61 Village \$11,400,939 62 Polk County Schools Employees \$10,824,345 63 ACE \$9,779,632 64 Industrial Employees \$8,493,851 65 Quaker Oat	44	Sioux Valley Community *	\$27,462,626		
47 Fort Dodge Family \$26,218,999 48 Bent River Community \$24,198,332 49 Iowa Heartland \$22,207,678 50 Cornerstone Community \$21,608,501 51 UNI \$20,421,746 52 IntegrUS \$20,117,324 53 Frontier Community \$18,924,513 54 Town and Country \$18,542,950 55 Family Community \$17,793,5859 56 River Community \$17,704,555 57 The Hub-Co* \$16,969,149 58 United \$16,203,734 58 United \$16,071,033 60 Aegis \$13,092,655 61 Village \$11,400,939 62 Polk County Schools Employees \$10,824,345 63 ACE \$9,779,632 64 Industrial Employees \$8,943,851 65 Quaker Oats \$8,402,426 66 EMC \$7,880,433 67 Teamsters Local #238 <td< td=""><td>45</td><td>Midwest Community</td><td>\$27,043,946</td></td<>	45	Midwest Community	\$27,043,946		
48 Bent River Community \$24,198,332 49 Iowa Heartland \$22,207,678 50 Cornerstone Community \$21,608,501 51 UNI \$20,421,746 52 IntegrUS \$20,117,324 53 Frontier Community \$18,924,513 54 Town and Country \$18,542,950 55 Family Community \$17,704,555 57 The Hub-Co* \$16,969,149 58 United \$16,203,734 59 The Municipal \$16,071,033 60 Aegis \$13,092,655 61 Village \$11,400,939 62 Polk County Schools Employees \$10,824,345 63 ACE \$9,779,632 64 Industrial Employees \$9,943,851 65 Quaker Oats \$8,402,426 66 EMC \$7,880,437 67 Teamsters Local #238 \$7,817,216 68 North Western Employees \$7,669,212 69 Chicago Central an	46	Public Employees	\$26,417,549		
49 Iowa Heartland \$22,207,678 50 Cornerstone Community \$21,608,501 51 UNI \$20,421,746 52 IntegrUS \$20,117,324 53 Frontier Community \$18,924,513 54 Town and Country \$18,542,950 55 Family Community \$17,793,5859 56 River Community * \$17,794,555 57 The Hub-Co * \$16,969,149 58 United \$16,203,734 59 The Municipal \$16,071,033 60 Aegis \$13,092,655 61 Village \$11,400,939 62 Polk County Schools Employees \$10,824,345 63 ACE \$9,779,632 64 Industrial Employees \$8,402,426 65 Quaker Oats \$8,402,426 66 EMC \$7,880,437 67 Teamsters Local #238 \$7,817,216 68 North Western Employees \$7,669,212 69 Chicago Central and Com	47	Fort Dodge Family	\$26,218,999		
50 Cornerstone Community \$21,608,501 51 UNI \$20,421,746 52 IntegrUS \$20,117,324 53 Frontier Community \$18,924,513 54 Town and Country \$18,542,950 55 Family Community \$17,935,859 56 River Community * \$17,704,555 57 The Hub-Co * \$16,969,149 58 United \$16,037,734 59 The Municipal \$16,071,033 60 Aegis \$13,092,655 61 Village \$11,400,939 62 Polk County Schools Employees \$10,824,345 63 ACE \$9,779,632 64 Industrial Employees \$8,943,851 65 Quaker Oats \$8,402,426 66 EMC \$7,880,437 67 Teamsters Local #238 \$7,669,212 69 Chicago Central and Commerce * \$7,045,373 70 Consumers \$6,214,095 71 Gas & Electric Employee	48	Bent River Community	\$24,198,332		
51 UNI \$20,421,746 52 IntegrUS \$20,117,324 53 Frontier Community \$18,924,513 54 Town and Country \$18,542,950 55 Family Community \$17,935,859 56 River Community* \$17,704,555 57 The Hub-Co* \$16,969,149 58 United \$16,071,033 60 Aegis \$13,092,655 61 Village \$11,400,939 62 Polk County Schools Employees \$10,824,345 63 ACE \$9,779,632 64 Industrial Employees \$8,402,426 65 Quaker Oats \$8,402,426 66 EMC \$7,880,437 67 Teamsters Local #238 \$7,669,212 69 Chicago Central and Commerce * \$7,045,373 70 Consumers \$6,214,095 71 Gas & Electric Employees \$5,635,553 72 Allen Hospital Personnel \$5,428,598 73 Des Moines Fi	49	Iowa Heartland	\$22,207,678		
52 IntegrUS \$20,117,324 53 Frontier Community \$18,924,513 54 Town and Country \$18,542,950 55 Family Community \$17,935,859 56 River Community * \$17,704,555 57 The Hub-Co * \$16,969,149 58 United \$16,203,734 59 The Municipal \$16,071,033 60 Aegis \$13,092,655 61 Village \$11,400,939 62 Polk County Schools Employees \$10,824,345 63 ACE \$9,779,632 64 Industrial Employees \$8,402,426 65 Quaker Oats \$8,402,426 66 EMC \$7,880,437 67 Teamsters Local #238 \$7,817,216 68 North Western Employees \$7,669,212 69 Chicago Central and Commerce * \$7,045,373 70 Consumers \$6,214,095 71 Gas & Electric Employees \$5,635,553 72 Al	50	Cornerstone Community	. , ,		
53 Frontier Community \$18,924,513 54 Town and Country \$18,542,950 55 Family Community \$17,935,859 56 River Community * \$17,704,555 57 The Hub-Co * \$16,969,149 58 United \$16,203,734 59 The Municipal \$16,071,033 60 Aegis \$13,092,655 61 Village \$11,400,339 62 Polk County Schools Employees \$10,824,345 63 ACE \$9,779,632 64 Industrial Employees \$8,402,426 65 Quaker Oats \$8,402,426 66 EMC \$7,880,437 67 Teamsters Local #238 \$7,817,216 68 North Western Employees \$7,669,212 69 Chicago Central and Commerce * \$7,045,373 70 Consumers \$6,214,095 71 Gas & Electric Employees \$5,635,553 72 Allen Hospital Personnel \$5,428,598 73	51	UNI	\$20,421,746		
54 Town and Country \$18,542,950 55 Family Community \$17,935,859 56 River Community* \$17,704,555 57 The Hub-Co* \$16,969,149 58 United \$16,203,734 59 The Municipal \$16,071,033 60 Aegis \$13,092,655 61 Village \$11,400,939 62 Polk County Schools Employees \$10,824,345 63 ACE \$9,779,632 64 Industrial Employees \$8,943,851 65 Quaker Oats \$8,402,426 66 EMC \$7,880,437 67 Teamsters Local #238 \$7,817,216 68 North Western Employees \$7,669,212 69 Chicago Central and Commerce* \$7,045,373 70 Consumers \$6,214,095 71 Gas & Electric Employees \$5,635,553 72 Allen Hospital Personnel \$5,428,598 73 Des Moines Fire Department \$4,899,712 74<	52	IntegrUS	\$20,117,324		
55 Family Community \$17,935,859 56 River Community* \$17,704,555 57 The Hub-Co* \$16,969,149 58 United \$16,203,734 59 The Municipal \$16,071,033 60 Aegis \$13,092,655 61 Village \$11,400,939 62 Polk County Schools Employees \$10,824,345 63 ACE \$9,779,632 64 Industrial Employees \$8,943,851 65 Quaker Oats \$8,402,426 66 EMC \$7,880,437 67 Teamsters Local #238 \$7,817,216 68 North Western Employees \$7,669,212 69 Chicago Central and Commerce* \$7,045,373 70 Consumers \$6,214,095 71 Gas & Electric Employees \$5,635,553 72 Allen Hospital Personnel \$5,428,598 73 Des Moines Fire Department \$4,969,724 74 Polk County \$4,879,709 75	53	Frontier Community			
56 River Community * \$17,704,555 57 The Hub-Co * \$16,969,149 58 United \$16,203,734 59 The Municipal \$16,071,033 60 Aegis \$13,092,655 61 Village \$11,400,939 62 Polk County Schools Employees \$10,824,345 63 ACE \$9,779,632 64 Industrial Employees \$8,943,851 65 Quaker Oats \$8,402,426 66 EMC \$7,880,437 67 Teamsters Local #238 \$7,817,216 68 North Western Employees \$7,669,212 69 Chicago Central and Commerce * \$7,045,373 70 Consumers \$6,214,095 71 Gas & Electric Employees \$5,635,553 72 Allen Hospital Personnel \$5,428,598 73 Des Moines Fire Department \$4,969,724 74 Polk County \$4,879,709 75 Burlington Municipal Employees \$4,157,355	54	Town and Country	\$18,542,950		
57 The Hub-Co * \$16,969,149 58 United \$16,203,734 59 The Municipal \$16,071,033 60 Aegis \$13,092,655 61 Village \$11,400,939 62 Polk County Schools Employees \$10,824,345 63 ACE \$9,779,632 64 Industrial Employees \$8,943,851 65 Quaker Oats \$8,402,426 66 EMC \$7,880,437 67 Teamsters Local #238 \$7,817,216 68 North Western Employees \$7,669,212 69 Chicago Central and Commerce * \$7,045,373 70 Consumers \$6,214,095 71 Gas & Electric Employees \$5,635,553 72 Allen Hospital Personnel \$5,428,598 73 Des Moines Fire Department \$4,969,724 74 Polk County \$4,879,709 75 Burlington Municipal Employees \$4,312,748 77 Warren \$4,157,355 78 <td>55</td> <td>Family Community</td> <td>\$17,935,859</td>	55	Family Community	\$17,935,859		
58 United \$16,203,734 59 The Municipal \$16,071,033 60 Aegis \$13,092,655 61 Village \$11,400,939 62 Polk County Schools Employees \$10,824,345 63 ACE \$9,779,632 64 Industrial Employees \$8,943,851 65 Quaker Oats \$8,402,426 66 EMC \$7,880,437 67 Teamsters Local #238 \$7,817,216 68 North Western Employees \$7,669,212 69 Chicago Central and Commerce * \$7,045,373 70 Consumers \$6,214,095 71 Gas & Electric Employees \$5,635,553 72 Allen Hospital Personnel \$5,428,598 73 Des Moines Fire Department \$4,969,724 74 Polk County \$4,879,709 75 Burlington Municipal Employees \$4,312,748 77 Warren \$4,157,355 78 Davenport Police Department \$4,140,757	56	River Community *	\$17,704,555		
59 The Municipal \$16,071,033 60 Aegis \$13,092,655 61 Village \$11,400,939 62 Polk County Schools Employees \$10,824,345 63 ACE \$9,779,632 64 Industrial Employees \$8,943,851 65 Quaker Oats \$8,402,426 66 EMC \$7,880,437 67 Teamsters Local #238 \$7,669,212 68 North Western Employees \$7,669,212 69 Chicago Central and Commerce * \$7,069,212 69 Chicago Central and Commerce * \$7,045,373 70 Consumers \$6,214,095 71 Gas & Electric Employees \$5,635,553 72 Allen Hospital Personnel \$5,428,598 73 Des Moines Fire Department \$4,969,724 74 Polk County \$4,879,709 75 Burlington Municipal Employees \$4,849,971 76 Dubuque Postal Employees \$4,157,355 78 Davenport Police Department <	57	The Hub-Co *	\$16,969,149		
60 Aegis \$13,092,655 61 Village \$11,400,939 62 Polk County Schools Employees \$10,824,345 63 ACE \$9,779,632 64 Industrial Employees \$8,943,851 65 Quaker Oats \$8,402,426 66 EMC \$7,880,437 67 Teamsters Local #238 \$7,817,216 68 North Western Employees \$7,669,212 69 Chicago Central and Commerce * \$7,045,373 70 Consumers \$6,214,095 71 Gas & Electric Employees \$5,635,553 72 Allen Hospital Personnel \$5,428,598 73 Des Moines Fire Department \$4,969,724 74 Polk County \$4,879,709 75 Burlington Municipal Employees \$4,849,971 76 Dubuque Postal Employees \$4,312,748 77 Warren \$4,157,355 78 Davenport Police Department \$4,140,757 79 LeeCo \$3,623,474	58	United	\$16,203,734		
61 Village \$11,400,939 62 Polk County Schools Employees \$10,824,345 63 ACE \$9,779,632 64 Industrial Employees \$8,943,851 65 Quaker Oats \$8,402,426 66 EMC \$7,880,437 67 Teamsters Local #238 \$7,817,216 68 North Western Employees \$7,669,212 69 Chicago Central and Commerce * \$7,045,373 70 Consumers \$6,214,095 71 Gas & Electric Employees \$5,635,553 72 Allen Hospital Personnel \$5,428,598 73 Des Moines Fire Department \$4,969,724 74 Polk County \$4,879,709 75 Burlington Municipal Employees \$4,849,971 76 Dubuque Postal Employees \$4,312,748 77 Warren \$4,157,355 78 Davenport Police Department \$4,140,757 78 Davenport Employees \$3,408,358 81 DuPont Employees \$3,397	59	The Municipal	\$16,071,033		
62 Polk County Schools Employees \$10,824,345 63 ACE \$9,779,632 64 Industrial Employees \$8,943,851 65 Quaker Oats \$8,402,426 66 EMC \$7,880,437 67 Teamsters Local #238 \$7,817,216 68 North Western Employees \$7,669,212 69 Chicago Central and Commerce * \$7,045,373 70 Consumers \$6,214,095 71 Gas & Electric Employees \$5,635,553 72 Allen Hospital Personnel \$5,428,598 73 Des Moines Fire Department \$4,969,724 74 Polk County \$4,879,709 75 Burlington Municipal Employees \$4,849,971 76 Dubuque Postal Employees \$4,312,748 77 Warren \$4,157,355 78 Davenport Police Department \$4,140,757 79 LeeCo \$3,623,474 80 NGPL Employees \$3,408,358 81 DuPont Employees \$3,081,047 <td>60</td> <td>Aegis</td> <td>\$13,092,655</td>	60	Aegis	\$13,092,655		
63 ACE \$9,779,632 64 Industrial Employees \$8,943,851 65 Quaker Oats \$8,402,426 66 EMC \$7,880,437 67 Teamsters Local #238 \$7,817,216 68 North Western Employees \$7,669,212 69 Chicago Central and Commerce * \$7,045,373 70 Consumers \$6,214,095 71 Gas & Electric Employees \$5,635,553 72 Allen Hospital Personnel \$5,428,598 73 Des Moines Fire Department \$4,969,724 74 Polk County \$4,879,709 75 Burlington Municipal Employees \$4,849,971 76 Dubuque Postal Employees \$4,312,748 77 Warren \$4,157,355 78 Davenport Police Department \$4,140,757 79 LeeCo \$3,623,474 80 NGPL Employees \$3,408,358 81 DuPont Employees \$3,397,463 82 Eaton Employees \$3,081,047	61	Village	\$11,400,939		
64 Industrial Employees \$8,943,851 65 Quaker Oats \$8,402,426 66 EMC \$7,880,437 67 Teamsters Local #238 \$7,817,216 68 North Western Employees \$7,669,212 69 Chicago Central and Commerce * \$7,045,373 70 Consumers \$6,214,095 71 Gas & Electric Employees \$5,635,553 72 Allen Hospital Personnel \$5,428,598 73 Des Moines Fire Department \$4,969,724 74 Polk County \$4,879,709 75 Burlington Municipal Employees \$4,849,971 76 Dubuque Postal Employees \$4,312,748 77 Warren \$4,157,355 78 Davenport Police Department \$4,140,757 79 LeeCo \$3,623,474 80 NGPL Employees \$3,397,463 81 DuPont Employees \$3,397,463 82 Eaton Employees \$3,081,047 83 HomeTown \$2,677,665 <td>62</td> <td>Polk County Schools Employees</td> <td>\$10,824,345</td>	62	Polk County Schools Employees	\$10,824,345		
65 Quaker Oats \$8,402,426 66 EMC \$7,880,437 67 Teamsters Local #238 \$7,817,216 68 North Western Employees \$7,669,212 69 Chicago Central and Commerce * \$7,045,373 70 Consumers \$6,214,095 71 Gas & Electric Employees \$5,635,553 72 Allen Hospital Personnel \$5,428,598 73 Des Moines Fire Department \$4,969,724 74 Polk County \$4,879,709 75 Burlington Municipal Employees \$4,849,971 76 Dubuque Postal Employees \$4,312,748 77 Warren \$4,157,355 78 Davenport Police Department \$4,140,757 79 LeeCo \$3,623,474 80 NGPL Employees \$3,397,463 81 DuPont Employees \$3,081,047 82 Eaton Employees \$3,081,047 83 HomeTown \$2,677,665	63	ACE	\$9,779,632		
66 EMC \$7,880,437 67 Teamsters Local #238 \$7,817,216 68 North Western Employees \$7,669,212 69 Chicago Central and Commerce * \$7,045,373 70 Consumers \$6,214,095 71 Gas & Electric Employees \$5,635,553 72 Allen Hospital Personnel \$5,428,598 73 Des Moines Fire Department \$4,969,724 74 Polk County \$4,879,709 75 Burlington Municipal Employees \$4,849,971 76 Dubuque Postal Employees \$4,312,748 77 Warren \$4,157,355 78 Davenport Police Department \$4,140,757 79 LeeCo \$3,623,474 80 NGPL Employees \$3,408,358 81 DuPont Employees \$3,397,463 82 Eaton Employees \$3,081,047 83 HomeTown \$2,677,665	64	Industrial Employees	\$8,943,851		
67 Teamsters Local #238 \$7,817,216 68 North Western Employees \$7,669,212 69 Chicago Central and Commerce * \$7,045,373 70 Consumers \$6,214,095 71 Gas & Electric Employees \$5,635,553 72 Allen Hospital Personnel \$5,428,598 73 Des Moines Fire Department \$4,969,724 74 Polk County \$4,879,709 75 Burlington Municipal Employees \$4,849,971 76 Dubuque Postal Employees \$4,312,748 77 Warren \$4,157,355 78 Davenport Police Department \$4,140,757 79 LeeCo \$3,623,474 80 NGPL Employees \$3,397,463 81 DuPont Employees \$3,397,463 82 Eaton Employees \$3,081,047 83 HomeTown \$2,677,665	65	Quaker Oats	\$8,402,426		
68 North Western Employees \$7,669,212 69 Chicago Central and Commerce * \$7,045,373 70 Consumers \$6,214,095 71 Gas & Electric Employees \$5,635,553 72 Allen Hospital Personnel \$5,428,598 73 Des Moines Fire Department \$4,969,724 74 Polk County \$4,879,709 75 Burlington Municipal Employees \$4,849,971 76 Dubuque Postal Employees \$4,312,748 77 Warren \$4,157,355 78 Davenport Police Department \$4,140,757 79 LeeCo \$3,623,474 80 NGPL Employees \$3,408,358 81 DuPont Employees \$3,397,463 82 Eaton Employees \$3,081,047 83 HomeTown \$2,677,665	66	EMC	\$7,880,437		
69 Chicago Central and Commerce * \$7,045,373 70 Consumers \$6,214,095 71 Gas & Electric Employees \$5,635,553 72 Allen Hospital Personnel \$5,428,598 73 Des Moines Fire Department \$4,969,724 74 Polk County \$4,879,709 75 Burlington Municipal Employees \$4,849,971 76 Dubuque Postal Employees \$4,312,748 77 Warren \$4,157,355 78 Davenport Police Department \$4,140,757 79 LeeCo \$3,623,474 80 NGPL Employees \$3,408,358 81 DuPont Employees \$3,397,463 82 Eaton Employees \$3,081,047 83 HomeTown \$2,677,665	67	Teamsters Local #238	\$7,817,216		
70 Consumers \$6,214,095 71 Gas & Electric Employees \$5,635,553 72 Allen Hospital Personnel \$5,428,598 73 Des Moines Fire Department \$4,969,724 74 Polk County \$4,879,709 75 Burlington Municipal Employees \$4,849,971 76 Dubuque Postal Employees \$4,312,748 77 Warren \$4,157,355 78 Davenport Police Department \$4,140,757 79 LeeCo \$3,623,474 80 NGPL Employees \$3,408,358 81 DuPont Employees \$3,397,463 82 Eaton Employees \$3,081,047 83 HomeTown \$2,677,665	68	North Western Employees	\$7,669,212		
71 Gas & Electric Employees \$5,635,553 72 Allen Hospital Personnel \$5,428,598 73 Des Moines Fire Department \$4,969,724 74 Polk County \$4,879,709 75 Burlington Municipal Employees \$4,849,971 76 Dubuque Postal Employees \$4,312,748 77 Warren \$4,157,355 78 Davenport Police Department \$4,140,757 79 LeeCo \$3,623,474 80 NGPL Employees \$3,408,358 81 DuPont Employees \$3,397,463 82 Eaton Employees \$3,081,047 83 HomeTown \$2,677,665	69	Chicago Central and Commerce *	\$7,045,373		
72 Allen Hospital Personnel \$5,428,598 73 Des Moines Fire Department \$4,969,724 74 Polk County \$4,879,709 75 Burlington Municipal Employees \$4,849,971 76 Dubuque Postal Employees \$4,312,748 77 Warren \$4,157,355 78 Davenport Police Department \$4,140,757 79 LeeCo \$3,623,474 80 NGPL Employees \$3,408,358 81 DuPont Employees \$3,397,463 82 Eaton Employees \$3,081,047 83 HomeTown \$2,677,665	70	Consumers	\$6,214,095		
73 Des Moines Fire Department \$4,969,724 74 Polk County \$4,879,709 75 Burlington Municipal Employees \$4,849,971 76 Dubuque Postal Employees \$4,312,748 77 Warren \$4,157,355 78 Davenport Police Department \$4,140,757 79 LeeCo \$3,623,474 80 NGPL Employees \$3,408,358 81 DuPont Employees \$3,397,463 82 Eaton Employees \$3,081,047 83 HomeTown \$2,677,665	71	Gas & Electric Employees	\$5,635,553		
74 Polk County \$4,879,709 75 Burlington Municipal Employees \$4,849,971 76 Dubuque Postal Employees \$4,312,748 77 Warren \$4,157,355 78 Davenport Police Department \$4,140,757 79 LeeCo \$3,623,474 80 NGPL Employees \$3,408,358 81 DuPont Employees \$3,397,463 82 Eaton Employees \$3,081,047 83 HomeTown \$2,677,665	72	Allen Hospital Personnel	\$5,428,598		
75 Burlington Municipal Employees \$4,849,971 76 Dubuque Postal Employees \$4,312,748 77 Warren \$4,157,355 78 Davenport Police Department \$4,140,757 79 LeeCo \$3,623,474 80 NGPL Employees \$3,408,358 81 DuPont Employees \$3,397,463 82 Eaton Employees \$3,081,047 83 HomeTown \$2,677,665	73	Des Moines Fire Department	\$4,969,724		
76 Dubuque Postal Employees \$4,312,748 77 Warren \$4,157,355 78 Davenport Police Department \$4,140,757 79 LeeCo \$3,623,474 80 NGPL Employees \$3,408,358 81 DuPont Employees \$3,397,463 82 Eaton Employees \$3,081,047 83 HomeTown \$2,677,665	74	Polk County	\$4,879,709		
77 Warren \$4,157,355 78 Davenport Police Department \$4,140,757 79 LeeCo \$3,623,474 80 NGPL Employees \$3,408,358 81 DuPont Employees \$3,397,463 82 Eaton Employees \$3,081,047 83 HomeTown \$2,677,665	75	Burlington Municipal Employees	\$4,849,971		
78 Davenport Police Department \$4,140,757 79 LeeCo \$3,623,474 80 NGPL Employees \$3,408,358 81 DuPont Employees \$3,397,463 82 Eaton Employees \$3,081,047 83 HomeTown \$2,677,665	76	Dubuque Postal Employees	\$4,312,748		
79 LeeCo \$3,623,474 80 NGPL Employees \$3,408,358 81 DuPont Employees \$3,397,463 82 Eaton Employees \$3,081,047 83 HomeTown \$2,677,665	77	Warren	\$4,157,355		
80 NGPL Employees \$3,408,358 81 DuPont Employees \$3,397,463 82 Eaton Employees \$3,081,047 83 HomeTown \$2,677,665	78	Davenport Police Department	\$4,140,757		
81 DuPont Employees \$3,397,463 82 Eaton Employees \$3,081,047 83 HomeTown \$2,677,665	79	LeeCo	\$3,623,474		
82 Eaton Employees \$3,081,047 83 HomeTown \$2,677,665	80	NGPL Employees	\$3,408,358		
83 HomeTown \$2,677,665	81	DuPont Employees	\$3,397,463		
	82	Eaton Employees	\$3,081,047		
84 ETS \$2,473,946	83	HomeTown	\$2,677,665		
	84	ETS	\$2,473,946		

Asset Ranking of Iowa State Chartered Credit Unions

Rank	Name	Total Assets
85	Des Moines County Postal	\$2,369,857
86	SECU	\$2,121,592
87	Waterloo Firemen's	\$2,054,640
88	KAH	\$1,801,196
89	Morrison Employees	\$1,657,819
90	Des Moines Water Works	\$1,576,013
91	MA Ford Employees	\$1,504,259
92	Muni-Employees	\$701,570
93	St Athanasius	\$656,232
94	Webster City Municipal	\$459,372
95	St Ludmila's	\$373,396

^{*} Denotes those credit unions designated as low income credit unions.