Status of the **Iowa Workforce and Economy**

Upcoming 2018 News Release Schedule			
Reference Month	Statewide News Release	Local Area News Release	
Jan	Mar 12	Mar 12	
Feb	Mar 23	Mar 27	
Mar	Apr 20	Apr 24	
Apr	May 18	May 22	
Мау	Jun 15	Jun 19	
Jun	Jul 20	Jul 24	
Jul	Aug 17	Aug 21	
Aug	Sep 21	Sep 25	
Sep	Oct 19	Oct 23	
Oct	Nov 16	Nov 20	
Nov	Dec 21	Dec 27	
Dec	Jan 18	Jan 23	

Iowa Nonfarm Employment by Quarter

		Average Employment	Percent Change from Prior Qtr
2016	Qtr 1	1,570,100	0.4%
	Qtr 2	1,568,600	-0.1%
	Qtr 3	1,572,600	0.3%
	Qtr 4	1,571,700	-0.1%
2017	Qtr 1	1,579,600	0.5%
	Qtr 2	1,581,600	0.1%
	Qtr 3	1,588,400	0.4%
	Qtr 4	1,593,200	0.3%

Iowa Workforce Development

Information Prepared by the Labor Market Information Division

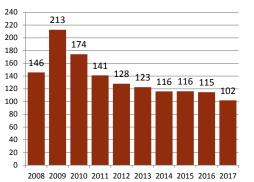
1000 East Grand Avenue Des Moines, Iowa 50319-0209

> Phone: 515-242-5862 Fax: 515-281-8203

Donna Burkett, Bureau Chief Iowa Workforce Development

- lowa's unemployment rate decreased to 2.8 percent in December. The state's jobless rate was 3.5 percent one year ago.
- The number of employed lowans increased to 1,637,800 in December from 1,637,600 in November.
- The U.S. unemployment rate remained at 4.1 percent in December.

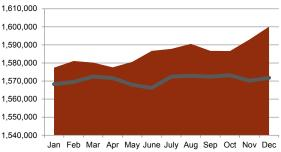
Unemployment Insurance Recipients* Regular UI Only (in thousands)



*Recipients represents the number of persons receiving at least one UI benefit payment during the calendar year.

- The number of UI benefit recipients declined from 114,769 in 2016 to 101,825 in 2017. This is the lowest recipient count since 1999.
- Production workers in Iowa's factories averaged \$834.58 per week in pay, up \$35.13 compared to one year ago. Wage gains have been greater for workers in durable goods factories versus non-durable goods workers.
- Production workers in Iowa's retail sector averaged \$400.99 per week in wages, \$29.11 more than last year.
- U.S. total nonfarm payroll gained 148,000 jobs in December and is up 2.1 million jobs annually.

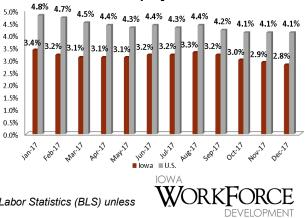
Iowa Total Nonfarm Employment January 2016 - December 2017





- Total nonfarm employment gained 7,100 jobs and follows another large gain of 6,400 last month.
- Manufacturing added jobs for the fourth consecutive month. In total, 3,300 jobs were added. Most were in durable goods factories (+2,400).
- Healthcare and social assistance added 1,600 jobs. This sector has expanded throughout the year and is now up 6,700 jobs annually.
- Construction again shrank (-1,300) and is now down 7,500 jobs since last December.
- Leisure and hospitality added 1,000 jobs this month and remains markedly higher than last year's mark (+6,600).
- 28,300 jobs have been added in Iowa since last year. 11,700 have been in factories.

Iowa and U.S. Unemployment Rates-2017



Smart, Results.

Source: Labor Market Information (LMI) Division, Iowa Workforce Development and the Bureau of Labor Statistics (BLS) unless otherwise noted. (Reference: December 2017)