

# Iowa Influenza Surveillance Network (IISN)

# Influenza-like Illness (ILI) and Other Respiratory Viruses

### **Weekly Activity Report**

# For the week ending April 1st, 2017 - Week 13

All data presented in this report are provisional and may change as additional reports are received



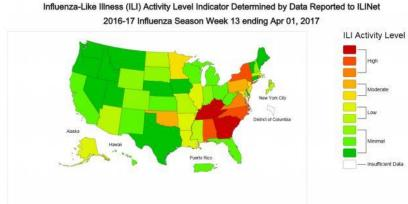
Quick Stats	
Percent of outpatient visits for ILI <sup>1</sup>	0.27% (baseline 1.8%)
Percent of influenza rapid test positive	20.69% (257/1242)
Percent of RSV rapid tests positive	14.74% (28/190)
Percent school absence due to illness <sup>2</sup>	2.35%
Number of schools with ≥10% absence due to illness	3
Influenza-associated hospitalizations <sup>3</sup>	46/6388 inpatients surveyed
Influenza-associated mortality -all ages (Cumulative) <sup>4</sup>	116
Influenza-associated pediatric mortality (Cumulative)	0
1 II I: Influenza-like Illness is defined as a fever of >100° F as well as cough and/or sore throat	

lowa Influenza Geographic Spread⁵					
No Activity					
Sporadic					
Local					
Regional					
Widespread					
<sup>5</sup> This is based on CDC's activity estimates definition <u>www.cdc.gov/flu/weekly/overview.htm</u>					

#### Iowa statewide activity summary:

Surveillance indicates that influenza activity is decreasing; however, cases of influenza continue to be identified in all six regions of the state. For this reporting week, the State Hygienic Laboratory confirmed 12 influenza A(H3), one influenza B(Victoria Lineage), seven influenza B(Yamagata Lineage), and one influenza B(lineage pending) viruses from submitted samples. 46 influenza-related hospitalizations were reported from sentinel hospitals during this reporting week. The proportion of outpatient visits due to influenza-like illness (ILI) was 0.27 percent, which is below the regional baseline of 1.8. In this reporting week, 14 adenovirus, 10 parainfluenza virus type 3, three parainfluenza virus type 4, 53 rhinovirus/ enterovirus, 23 RSV, 24 hMPV and 12 coronavirus were detected from surveillance sites.

# National activity summary - (CDC)-Last Updated in Week 13:





This map indicates geographic spread & does not measure the severity of influenza activity

Synopsis: During week 13 (March 26-April 1, 2017), influenza activity decreased but remained elevated in the United States.

Viral Surveillance: The most frequently identified influenza virus type reported by public health laboratories during week 13 was influenza B. The percentage of respiratory specimens testing positive for influenza in clinical laboratories decreased slightly.

Pneumonia and Influenza Mortality: The proportion of deaths attributed to pneumonia and influenza (P&I) was below the systemspecific epidemic threshold in the National Center for Health Statistics (NCHS) Mortality Surveillance System.

Influenza-associated Pediatric Deaths: Seven influenza-associated pediatric deaths were reported.

Outpatient Illness Surveillance: The proportion of outpatient visits for influenza-like illness (ILI) was 2.9 percent, which is above the national baseline of 2.2 percent. Six of ten regions reported ILI at or above their region-specific levels. Nine states experienced high ILI activity; five states experienced moderate ILI activity; New York City and nine states experienced low ILI activity; Puerto Rico and 27 states experienced minimal ILI activity and the District of Columbia had insufficient data.

Geographic Spread of Influenza: The geographic spread of influenza in 24 states was reported as widespread; Guam, Puerto Rico and 19 states were reported as regional; the District of Columbia and five states reported local activity; two states reported sporadic activity; and the U.S. Virgin Islands reported no activity.

Detailed information can be found online at www.cdc.gov/flu/weekly/.

Percent school absence due to illness are reported through a weekly survey of lowa sentinel schools

Bencent school absence due to illness are reported through a weekly survey of lowa sentinel hospitals

Bencent school absence due to influenza are voluntarily reported through a weekly survey of lowa sentinel hospitals

Deaths in which influenza is listed on the death certificate. This is an underestimate of influenza-related deaths Cumulative is 10/2/2016-current week

# **International activity summary - (WHO):**

Influenza activity in the temperate zone of the northern hemisphere continued to decrease. The predominant strains of influenza worldwide are influenza A(H3) and influenza B. Influenza activity in South Asia mainly due to influenza A(H1N1) remains elevated. Detailed information can be found online at <a href="https://www.who.int/influenza/surveillance">www.who.int/influenza/surveillance</a> monitoring/updates/latest update GIP surveillance/en/. It was last updated 4/3/2017.

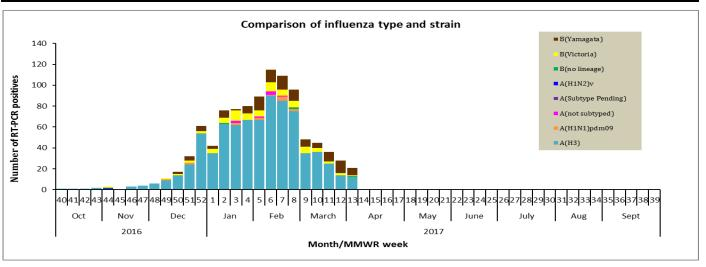
# **Laboratory surveillance program:**

The State Hygienic Laboratory (SHL) is the primary lab for influenza testing and reporting in Iowa. SHL reports the number of tests performed and the type and sub-type of positive tests to the influenza surveillance network several times every week. In addition, SHL surveys clinical and reference labs on a weekly basis for the number of rapid-antigen tests performed, the number positive and the positive non-influenza virus tests. This report also includes the positive non-influenza virus tests reported from the Dunes Medical Laboratories at Mercy Medical Center in Sioux City.

Table 1: Ir	Table 1: Influenza A viruses detected by SHL by age group									
	CURRENT WEEK					CI	JMULATIVE	(10/2/16 – Cl	JRRENT WEEK)	
	Flu A							Flu A		
Age Group	A(H1N1)pdm09	A(H3)	A(H1N2v)	Subtype Pending	Not subtyped	A(H1N1)pdm09	A(H3)	A(H1N2v)	Subtype Pending	Not subtyped
0-4	0(0%)	0(0%)	0(0%)	0(0%)	0(0%)	4(29%)	31(4%)	0(0%)	0(0%)	0(0%)
5-17	0(0%)	0(0%)	0(0%)	0(0%)	0(0%)	2(14%)	49(6%)	0(0%)	0(0%)	0(0%)
18-24	0(0%)	0(0%)	0(0%)	0(0%)	0(0%)	0(0%)	116(15%)	0(0%)	0(0%)	1(14%)
25-49	0(0%)	1(8%)	0(0%)	0(0%)	0(0%)	4(29%)	64(8%)	0(0%)	0(0%)	2(29%)
50-64	0(0%)	2(17%)	0(0%)	0(0%)	0(0%)	2(14%)	89(11%)	1(100%)	0(0%)	1(14%)
>64	0(0%)	9(75%)	0(0%)	0(0%)	0(0%)	2(14%)	437(56%)	0(0%)	0(0%)	3(43%)
Total	0	12	0	0	0	14	786	1	0	7

\*Counts of three or less are sometimes suppressed to protect confidentiality. Note that counts may not add up to the total due to missing age information Only cases of lowa residents are included "Not subtyped" column is due to weak detections. This can be due to poor collection, timing of collection or stage of infection.

	CURRENT WEEK			CUMULATIVE (10/2/16 – CURRENT WEEK)		
Age	Flu B			Flu B		
Group	Victoria Lineage	Yamagata Lineage	Lineage Pending	Victoria Lineage	Yamagata Lineage	Lineage Pending
0-4	0(0%)	0(0%)	0(0%)	6(8%)	7(6%)	1(25%)
5-17	0(0%)	0(0%)	1(100%)	29(39%)	27(23%)	2(50%)
18-24	0(0%)	0(0%)	0(0%)	14(19%)	13(11%)	1(25%)
25-49	0(0%)	0(0%)	0(0%)	12(16%)	15(13%)	0(0%)
50-64	0(0%)	3(43%)	0(0%)	4(5%)	21(18%)	0(0%)
>64	1(100%)	4(57%)	0(0%)	9(12%)	35(30%)	0(0%)
Total	1	7	1	74	118	4

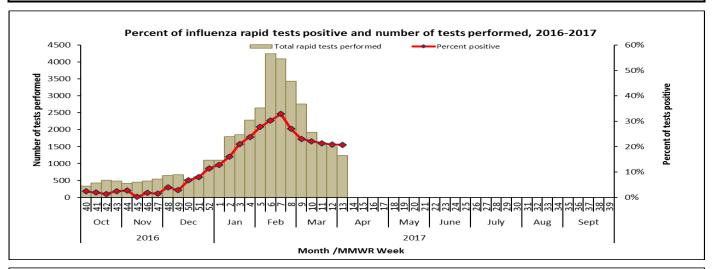


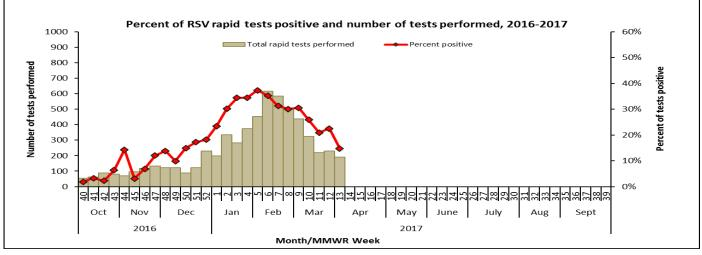
### Rapid influenza and RSV test surveillance:

The State Hygienic Laboratory (SHL) runs a weekly web-based survey program where laboratorians report the number of influenza and respiratory syncytial virus (RSV) rapid tests performed and the number of tests positive. This table includes only the number of patients tested for influenza or RSV at laboratory surveillance sites throughout the state. This table does not provide case counts.

Table 2: Percent of ir	Table 2: Percent of influenza rapid tests positive and number of tests performed by region for the present week							
REGION*	RAPID ANTIGEN INFLUENZA TESTS				RAPID ANTIGEN RSV TESTS			
REGION	Tested	Flu A	Flu B	% Positive	Tested	Positive	% Positive	
Region 1 (Central)	240	21	39	25	20	5	25	
Region 2 (NE)	93	10	17	29	15	2	13	
Region 3 (NW)	148	7	33	27	26	5	19	
Region 4 (SW)	91	4	17	23	15	0	0	
Region 5 (SE)	170	12	10	13	31	7	23	
Region 6 (Eastern)	500	29	58	17	83	9	11	
Total	1242	83	174	21	190	28	15	

\*Region 1- Boone, Calhoun, Carroll, Dallas, Greene, Grundy, Hamilton, Hardin, Jasper, Marshall, Polk, Poweshiek, Story, Tama, Warren, Webster; Region 2- Allamakee, Bremer, Butler, Cerro Gordo, Chickasaw, Emmet, Fayette, Floyd, Franklin, Hancock, Howard, Humboldt, Kossuth, Mitchell, Winnebago, Winneshiek, Worth, Wright, Region 3- Buena Vista, Cherokee, Clay, Crawford, Dickinson, Ida, Lyon, Monona, O'Brien, Osceola, Palo Alto, Plymouth, Pocahontas, Sac, Sioux, Woodbury; Region 4- Adairs, Audubon, Cass, Clarke, Decatur, Fremont, Guthrie, Harrison, Madison, Mills, Montgomery, Page, Pottawatamie, Ringgold, Shelby, Taylor, Union; Region 5- Appanoose, Davis, Des Moines, Henry, Jefferson, Keokuk, Lee, Louisa, Lucas, Mahaska, Marion, Monroe, Muscatine, Van Burren, Wapello, Washington, Wayne; Region 6- Benton, Black Hawk, Buchanan, Cedar, Clayton, Clinton, Delaware, Dubuque, Iowa, Jackson, Johnson, Jones, Linn, Scott.

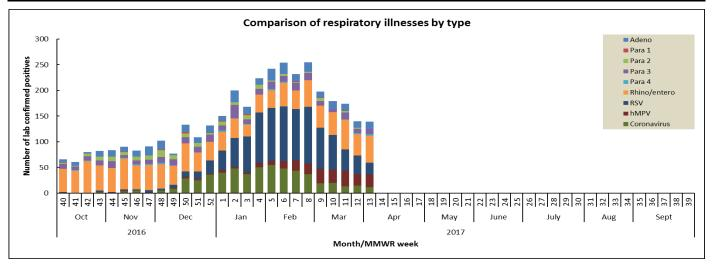




### Non-influenza respiratory viruses:

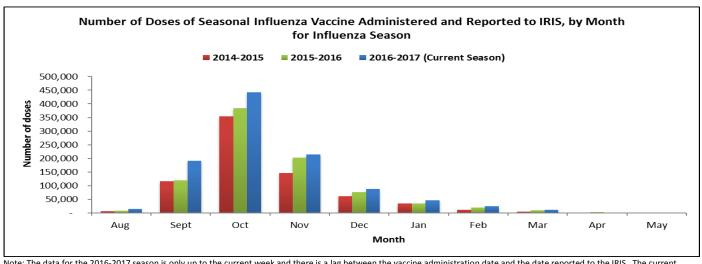
The State Hygienic Laboratory (SHL) runs a weekly web-based survey program where laboratorians report the number of positive tests for non-influenza respiratory viruses. This table also includes the positive non-influenza virus tests reported from the Dunes Medical Laboratories at Mercy Medical Center in Sioux City. The table includes only the number of positive tests at laboratory surveillance sites throughout the state. The table does not provide case counts.

Table 4: Number of positive results for non-influenza respiratory virus collected by SHL, Mercy Dunes in Sioux City and Iowa Methodist Medical Center						
Viruses	CURRENT WEEK	CUMULATIVE (10/2/16 – CURRENT WEEK)				
Adenovirus	14	343				
Parainfluenza Virus Type 1	0	15				
Parainfluenza Virus Type 2	0	133				
Parainfluenza Virus Type 3	10	285				
Parainfluenza Virus Type 4	3	30				
Rhinovirus/Enterovirus	53	1155				
Respiratory syncytial virus (RSV)	23	1005				
Human metapneumovirus (hMPV)	24	225				
Coronavirus	12	554				
Total	139	3745				



#### Seasonal influenza vaccination:

Seasonal influenza vaccination data in Iowa is based on doses reported to the Iowa Immunization Registry Information System (IRIS). IRIS is a confidential, computerized, population-based system that tracks immunization for children, adolescents and adults who are seen in a variety of public and private healthcare provider sites throughout the state of Iowa. For more information on the immunization data, contact Kim Tichy, IRIS coordinator at 515-281-4288 or <a href="mailto:kimberly.tichy@idph.iowa.gov">kimberly.tichy@idph.iowa.gov</a>.

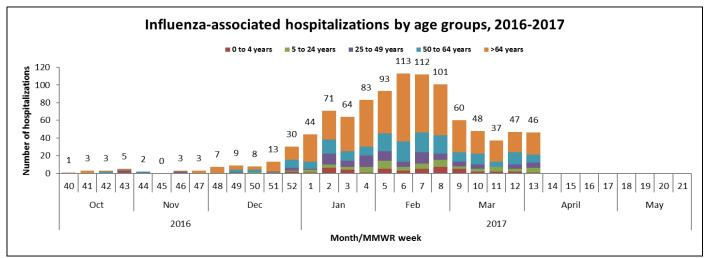


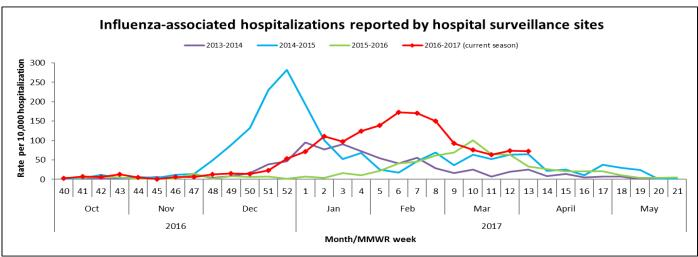
Note: The data for the 2016-2017 season is only up to the current week and there is a lag between the vaccine administration date and the date reported to the IRIS. The current season's data will be adjusted as additional data is received.

## **Influenza-associated hospitalizations:**

Sentinel hospitals that participate in IISN voluntarily track and report the number of influenza-associated hospitalizations and the total number of inpatients each week. Of the 126 hospitals across the state of lowa, 27 sentinel hospitals participate in weekly surveillance of influenza-associated hospitalizations for the IISN. Iowa hospitals interested in joining this surveillance program should contact Scott Seltrecht at 515-281-4985 or <a href="mailto:scott-seltrecht@idph.iowa.gov">Scott.Seltrecht@idph.iowa.gov</a> for more information.

Table 5: Number of influenza-associated hospitalization reported by age group						
AGE	CURRENT WEEK	CUMULATIVE (10/2/16 – CURRENT WEEK)				
Age 0-4	1	50				
Age 5-24	5	65				
Age 25-49	6	98				
Age 50-64	9	202				
Age >64	25	591				
Total	46	1006				

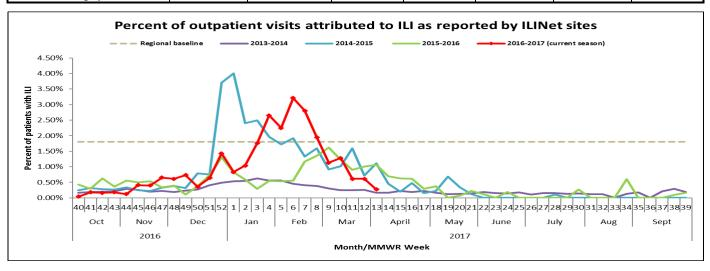




### Outpatient health care provider surveillance program (ILINet):

Outpatient health care providers who participate in the ILINet (a national influenza surveillance program) report the number of patients seen with influenza-like illness and the total number of patient visits each week. This system is a key part of lowa's influenza surveillance. Across the state, 17 providers, ranging from family medicine to student health centers, participate weekly in the ILINet program. Iowa health care providers interested in joining this surveillance program should contact Scott Seltrecht at 515-281-4985 or <a href="Scott.Seltrecht@idph.iowa.gov">Scott.Seltrecht@idph.iowa.gov</a> for more information.

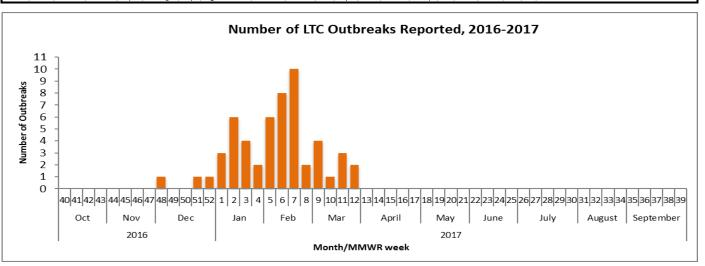
Table 6: Outpatient visits for influenza-like illness (ILI)							
Week	%ILI	Total ILI	Age 0-4	Age 5-24	Age 25-49	Age 50-64	Age >64
Week 10, ending March 11	1.28	37	7	19	4	1	6
Week 11, ending March 18	0.61	12	3	3	2	2	2
Week 12, ending March 25	0.61	23	4	5	4	5	5
Week 13, ending April 1	0.27	8	2	5	1	0	0



### **Long-term Care Outbreaks:**

Table 7: Number of long-term care outbreaks investigated							
REGION*	CURRENT WEEK	CUMULATIVE (10/2/16 – CURRENT WEEK)					
Region 1 (Central)	0	17					
Region 2 (NE)	0	4					
Region 3 (NW)	0	7					
Region 4 (SW)	0	9					
Region 5 (SE)	0	8					
Region 6 (Eastern)	0	9					
Total	0	54					

\*Region 1- Boone, Calhoun, Carroll, Dallas, Greene, Grundy, Hamilton, Hardin, Jasper, Marshall, Polk, Poweshiek, Story, Tama, Warren, Webster; Region 2- Allamakee, Bremer, Butler, Cerro Gordo, Chickasaw, Emmet, Fayette, Floyd, Franklin, Hancock, Howard, Humboldt, Kossuth, Mitchell, Winnebago, Winneshiek, Worth, Wright: Region 3- Buena Vista, Cherokee, Clay, Crawford, Dickinson, Ida, Lyon, Monona, O'Brien, Osceola, Palo Alto, Plymouth, Pocahontas, Sac, Sioux, Woodbury; Region 4- Adairs, Audubon, Cass, Clarke, Decatur, Fremont, Guthrie, Harrison, Madison, Mills, Montgomery, Page, Pottawattamie, Ringgold, Shelby, Taylor, Union; Region 5- Appanoose, Davis, Des Moines, Henry, Jefferson, Keokuk, Lee, Louisa, Lucas, Mahaska, Marion, Monroe, Muscatine, Van Buren, Wapello, Washington, Wayne; Region 6- Benton, Black Hawk, Buchanan, Cedar, Clayton, Clinton, Delaware, Dubuque, Iowa, Jackson, Johnson, Jones, Linn, Scott.

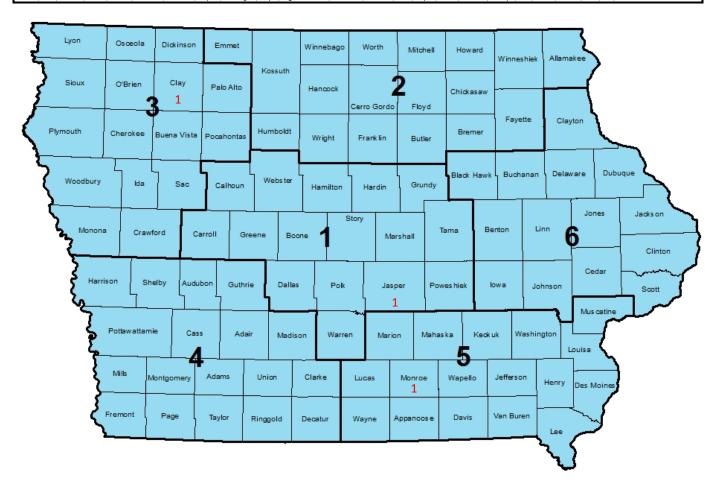


### 10 percent school absenteeism:

Schools (K-12) track and report outbreaks of illness when the number of students absent with illness reaches or exceeds 10 percent of total student enrollment. Regional map with schools that have ≥10% absence due to illness for this current reporting week is displayed below (region numbers in black, number of reporting schools by county in red).

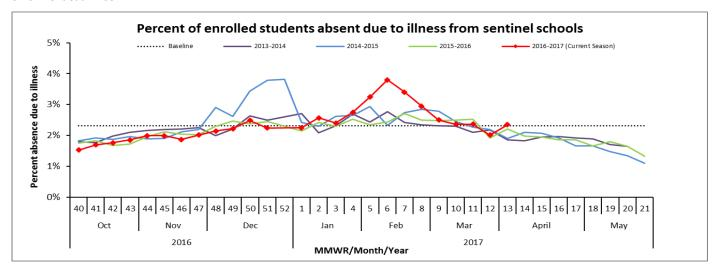
Table 8: Number of schools reporting >10% absenteeism due to any illness						
REGION*	CURRENT WEEK	CUMULATIVE (10/2/16 – CURRENT WEEK)				
Region 1 (Central)	1	30				
Region 2 (NE)	0	14				
Region 3 (NW)	1	21				
Region 4 (SW)	0	18				
Region 5 (SE)	1	55				
Region 6 (Eastern)	0	48				
Total	3	186				

\*Region 1- Boone, Calhoun, Carroll, Dallas, Greene, Grundy, Hamilton, Hardin, Jasper, Marshall, Polk, Poweshiek, Story, Tama, Warren, Webster; Region 2- Allamakee, Bremer, Butler, Cerro Gordo, Chickasaw, Emmet, Fayette, Floyd, Franklin, Hancock, Howard, Humboldt, Kossuth, Mitchell, Winnebago, Winneshiek, Worth, Wright, Region 3- Buena Vista, Cherokee, Clay, Crawford, Dickinson, Ida, Lyon, Monona, O'Brien, Osceola, Palo Ald No. Plymouth, Pocahontas, Sac, Sioux, Woodbury; Region 4- Apanosoe, Davis, Des Remont, Guthrie, Harrison, Madison, Mills, Monthewattamie, Ringgold, Shelby, Taylor, Union; Region 5- Appanose, Davis, Des Moines, Henry, Lefferson, Keokuk, Lee, Louisa, Lucas, Mahaska, Marion, Monroe, Muscatine, Van Buren, Wapello, Washington, Wayne; Region 6- Benton, Black Hawk, Buchanan, Cedar, Clayton, Clinton, Delaware, Dubuque, Iowa, Jackson, Johnson, Jones, Linn, Scott.



# School surveillance program:

Sentinel schools that participate in IISN voluntarily track and report absence due to all illness (including non-influenza illnesses) and the total enrollment each week.



# Other resources:

### Vaccine:

Influenza vaccine recommendation: <a href="mailto:idph.iowa.gov/immtb/immunization/vaccine">idph.iowa.gov/immtb/immunization/vaccine</a>

CDC vaccine information: www.cdc.gov/flu/faq/flu-vaccine-types.htm

Vaccine finder: <a href="http://vaccinefinder.org/">http://vaccinefinder.org/</a>

#### Neighboring states' influenza information:

Illinois: www.dph.illinois.gov/topics-services/diseases-and-conditions/influenza/surveillance

Minnesota: www.health.state.mn.us/divs/idepc/diseases/flu/stats/index.html

Missouri: health.mo.gov/living/healthcondiseases/communicable/influenza/reports.php

South Dakota: <a href="mailto:doh.sd.gov/diseases/infectious/flu/">doh.sd.gov/diseases/infectious/flu/</a>
Wisconsin: <a href="mailto:www.dhs.wisconsin.gov/influenza/index.htm">www.dhs.wisconsin.gov/influenza/index.htm</a>