

A

N

N

U

A

L

R

E

P

0

R

T

# IOWA BOARD OF NURSING



JULY 1, 2012 TO JUNE 30, 2013

# **Table of Contents**

	<u>Page</u>
Current Members of the Iowa Board of Nursing Beginning May 1, 2013	i
Board Staff	ii
Introduction	iii
Administrative Rules	1
Legislation	2
Nursing Education	3
Section 1—Nursing Education Programs	3-10
Section 2—Nursing Education Enrollment Data	11
Section 3—Nursing Education Graduation Data	12
Section 4—Nursing Education - Faculty Information	13
Nursing Practice	14
Section 1—Ruling	14
Section 2—Facility Surveys	14
Workforce	14
Continuing Education	15
Section 1–Approved Providers	15
Section 2–Audits	15
Section 3–Rulings	16
Section 4–Newsletter	16
Licensure	17
Section 1–Examination Statistics	18-19
NCLEX Accommodations and Results	20
ARNP Licensees	21
Section 2–Renewals	22
Section 3–Reactivations and Reinstatements	23

# **Table of Contents**

	<u>Page</u>
Section 4–Endorsements	23
Section 5-Verifications	24
Section 6–Number of Licensees	25
Section 7–Licensed RN Employment Statistics	26
Section 8–Licensed LPN Employment Statistics	26
Section 9–LPN/RN Profile By Age	27-28
Section 10–Duplicates	29
Section 11-Nurse Licensure Compact	29
Section 12–Statistical Overview	30-31
Section 13-Criminal History Background Checks	32
Enforcement	33-37
Administration	38
Section 1–Staffing	38
Section 2–Presentations	38
Section 3–Committee Representation	38
Section 4–Website	38
Section 5-Audit	38
Section 6–Fees.	39-40
Section 7–Financial Report	41-42
Table of Organization	43
Appendix A–Members of the Iowa Board of Nursing May 1, 2012 - April 30, 2013	44
Appendix B–Total Nurses by County	45
Appendix C–Registered Nurses by Basic Education Preparation	46
Appendix D–Registered Nurses - Highest Degree Held by County	47-49
Appendix E–Advanced Registered Nurse Practitioners by County	50
Appendix F—Nurses On Inactive Status by County	51

### **CURRENT MEMBERS OF THE IOWA BOARD OF NURSING**

## **BEGINNING MAY 1, 2013 – APRIL 30, 2014**

	Term Ends
Gwen Suntken, MS, RN Chairperson Meservey, IA (Nursing Practice)	2014
Connie K. Boyd, MSN, RN Vice Chairperson Fort Dodge, IA (Nursing Education)	2015
Debra Larson, LPN Marion, IA (Nursing Practice)	2014
LeRoy Strohman, D.D.S. Algona, IA (Consumer)	2014
James A. Seymour Woodbine, IA (Consumer)	2016
Nancy Kramer, EdD, ARNP, CPNP, CNE Independence, IA (Nursing Education)	2016
Chad M. Ware, MSN, RN Walker, IA (Nursing Practice)	2016

# **BOARD STAFF** 6/30/2013

Kathleen R. Weinberg, MSN, RN Executive Director

Vacant Associate Director
Practice/Education

Laura Hudson, MSN, RN Associate Director

Continuing Education/Workforce

Doug Bartels, B.A. Interim Associate Director

Enforcement

David Cruse, BSN, RN Health Professions Investigator

(Currently on Military Leave)

Taunya Cunningham, BSN, RN

Health Professions Investigator

Doug Bartels, B.A. Health Professions Investigator

Kathleen Beebout, JD, RN Health Professions Investigator

Bill Hansen, B.A. Health Professions Investigator

Diane Burkert, BSN, RN Health Professions Investigator

Eric Holsapple, B.A.

Health Professions Investigator

Kris Watson, BSN, RN Health Professions Investigator

Lynn Linder Operations Officer 1

Gail Beebe Information Technology

Specialist

Margaret Armagost Administrative Assistant 2

Kathy C. Clayton Administrative Assistant 1

Kathy Cornwell Secretary 3

Tracey Westby Secretary 2

Chris Osman Clerk Specialist

David Brunk Clerk Specialst

Vacant Clerk Specialist

Darlene Rodgers Typist Advanced

#### INTRODUCTION

The members of the Iowa Board of Nursing conduct their business in accordance with 2013 Iowa Code chapters 17A, 21, 22, 147, 147A, 152, 152E and 272C, and the Iowa Administrative Code, Nursing Board [655]. Functions of the Board as provided by regulations include:

Promulgation of rules and regulations to carry out the mandate of the laws.

Approval of nursing education programs preparing registered nurse and licensed practical nurse candidates and approval of all advanced formal academic nursing education programs. Elevation of the standards of the schools of nursing. Promotion of educational and professional standards of nurses in the state.

Definition of nursing practice including minimum standards of practice for the registered nurse and licensed practical nurse. In addition, the Board approves additional acts or nursing specialties including the advanced registered nurse practitioner.

Oversight of continuing education for nurses for license renewal and re-entry from inactive status.

Oversight of licensure examination administration. Licensure of registered nurses, licensed practical nurses, and registration of advanced registered nurse practitioners. Renewal, reactivation, and reinstatement of licenses. Verification of licensure to and from other jurisdictions.

Enforcement of the laws and rules applicable to the practice of nursing including the use of disciplinary proceedings and disciplinary action.

Maintenance of a record system which allows for the retrieval of data regarding licensees as individuals and as a composite. Maintenance of records of all Board proceedings.

Establishment of fees based on the cost of sustaining the Board and the actual costs of licensing. Collection of fees with remittance to the Treasurer of the State of Iowa. Operation within sound fiscal management principles.

## **ADMINISTRATIVE RULES**

No specific Board of Nursing rule changes	implemented during Fiscal Year 2013.
	1

## **LEGISLATION**

No specific Board	of Nursina	legislation	during	Fiscal Vear 2013
THO Specific Doald	or radialing	legislation	uuiiig	1 130ai 1 Cai 2013.

#### **NURSING EDUCATION**

#### **Section 1--Nursing Education Programs**

The Iowa Code provides that the Iowa Board of Nursing approve nursing education programs preparing registered nurse and practical nurse candidates and all advanced formal academic nursing education programs.

Between July 1, 2012 and June 30, 2013, site visits were made to 21 programs in 7 institutions.

For the purposes of this report, nursing programs are listed separately by site and type. In some instances, more than one site may share administration by a single program, a common philosophy, curriculum and faculty.

#### **Table I--Approved Nursing Education Programs Per Type and Site**

Doctoral (PhD)	01
Doctoral (DNP)	06
Post-masters	06
Master's (academic)	09
Baccalaureate	20
Associate Degree	32
Practical	<u>29</u>
Total	103

#### Table II--Approved Doctorate in Nursing Program (PhD)

	Last Board <u>Review Date</u>	Type of <u>Approval</u>
University of Iowa Iowa City	06-30-08	Full—6 years

### Table III--Approved Doctorate in Nursing Practice Program (DNP)

	Last Board <u>Review Date</u>	Type of <u>Approval</u>
Allen College Waterloo	12-02-09	Interim—New Program
Briar Cliff University Sioux City	02-20-13	Interim—New Program
Clark College Dubuque	02-23-11	Interim—New Program
Graceland University Lamoni	09-15-10	Interim—New Program

Table III (cont.)	Last Board Review Date	Type of <u>Approval</u>
Kaplan University Davenport	02-20-13	Interim—New Program
University of Iowa Iowa City	06-30-08	Full—6 years

# Table IV--Approved Post-Master's Nursing Certificate Programs

	Last Board Review Date	Type of <u>Approval</u>
Allen College Waterloo	09-14-11	Full—6 years
Briar Cliff University Sioux City	12-04-08	Full—6 years
Clarke College Dubuque	02-23-11	Full—6 years
Graceland University Lamoni	06-06-12	Full—6 years
Kaplan University Davenport	02-22-12	Full—6 years
University of Iowa Iowa City	06-30-08	Full—6 years

# **Table V--Approved Master's in Nursing Programs**

	Last Board Review Date	Type of <u>Approval</u>
Allen College Waterloo	09-14-11	Full—6 years
Briar Cliff College Sioux City	12-04-08	Full—6 years
Clarke College Dubuque	02-23-11	Full—6 years
Graceland University Lamoni	06-06-12	Full—6 Years
Grand View University Des Moines	06-06-12	Full—6 Years

Table V (cont.)	Last Board Review Date	Type of <u>Approval</u>
Kaplan University Davenport	02-22-12	Full—6 Years
Mount Mercy College Cedar Rapids	06-09-10	Interim—New Program
St. Ambrose University Davenport	09-11-08	Full—6 years
University of Iowa Iowa City	06-30-08	Full—6 years

# **Table VI--Approved Baccalaureate Nursing Programs**

	Last Board Review Date	Type of <u>Approval</u>
Allen College Waterloo	09-14-11	Full—6 years
Briar Cliff University Sioux City	12-04-08	Full—6 years
Clarke College Dubuque	02-23-11	Full—6 years
Coe College Cedar Rapids	06-14-07	Full—6 years
Dordt College Sioux Center	03-13-08	Full—6 Years
Graceland University Lamoni	06-06-12	Full—6 years
Grand View University Des Moines	12-01-10	Full—6 years
Iowa Wesleyan College Mount Pleasant	02-22-12	Full—6 years
Kaplan University Davenport	06-14-07	Full—6 years
Luther College Decorah	09-17-09	Full—6 years
Mercy College of Health Sciences Des Moines	060-9-10	Full—6 years

<b>Table</b>	VI (	(cont.)
	,	,

	Last Board Review Date	Type of Approval
Morningside College Sioux City	09-12-12	Full—6 years
Mount Mercy College Cedar Rapids	09-17-09	Full—6 years
Northwestern College Orange City	02-24-10	Full—6 years
St. Ambrose University Davenport	09-11-08	Full—6 years
St. Lukes's College Sioux City	06-05-13	Interim—New Program
University of Dubuque Dubuque	09-11-08	Full—6 years
University of Iowa Iowa City	06-30-08	Full—6 years
Upper Iowa University Fayette	12-04-08	Full—6 years
William Penn University Oskaloosa	12-04-08	Interim—New Program

## **Table VII--Approved Associate Degree Nursing Programs**

	Last Board Review Date	Type of Approval
Des Moines Area Community College Ankeny	06-05-13	Full—6 years
Des Moines Area Community College Boone	06-05-13	Full—6 years
Des Moines Area Community College Carroll	06-05-13	Full—6 years
Des Moines Area Community College Newton	06-05-13	Full—6 years
Des Moines Area Community College Urban	06-05-13	Full—6 years

# Table VII (cont.)

Table VII (cont.)	Last Board <u>Review Date</u>	Type of <u>Approval</u>
Eastern Iowa Community College District Scott Community College Bettendorf	02-22-13	Full—6 years
Eastern Iowa Community College District Clinton Community College Clinton	02-22-13	Full—6 years
Hawkeye Community College Waterloo	03-13-08	Full—6 years
Indian Hills Community College Ottumwa	06-30-08	Full—6 years
Iowa Central Community College Fort Dodge	12-06-07	Full—6 years
Iowa Central Community College Storm Lake	12-06-07	Full—6 years
Iowa Central Community College Webster City/Eagle Grove	12-06-07	Full—6 years
Iowa Lakes Community College Emmetsburg, Spirit Lake, Algona	09-12-12	Full—6 years
Iowa Valley Community College District Ellsworth Community College Iowa Falls	09-12-12	Full—6 years
Iowa Valley Community College District Marshalltown Community College Marshalltown	09-12-12	Full—6 years
Iowa Western Community College Council Bluffs	09-14-11	Full—6 years
Iowa Western Community College Clarinda	09-14-11	Full—6 years
Kaplan University Cedar Falls	06-09-10	Interim—New Program
Kaplan University Cedar Rapids	06-09-10	Interim—New Program
Kaplan University Des Moines	06-09-10	Interim—New Program

Table VII (cont.)		
	Last Board Review Date	Type of <u>Approval</u>
Kirkwood Community College Cedar Rapids	09-17-09	Full—6 years
Mercy College of Health Sciences Des Moines	06-09-10	Full—6 years
North Iowa Area Community College Mason City	09-14-11	Full—6 years
Northeast Iowa Community College Calmar	02-22-13	Full—6 years
Northeast Iowa Community College Peosta	02-22-13	Full—6 years
Northwest Iowa Community College Sheldon	02-24-10	Full—6 years
Southeastern Community College Keokuk	02-23-11	Full—6 years
Southeastern Community College West Burlington	02-23-11	Full—6 years
Southwestern Community College Creston	12-04-08	Full—6 years
Southwestern Community College Red Oak	12-04-08	Full—6 years
St. Luke's College Sioux City	06-09-10	Full—6 years
Western Iowa Tech Community College Sioux City	02-24-10	Full—6 years
Table VIIIApproved Practical Nursing Programs		
	Last Board Review Date	Type of <u>Approval</u>
Des Moines Area Community College Ankeny	06-05-13	Full—6 years
Des Moines Area Community College Boone	06-05-13	Full—6 years
Des Moines Area Community College Carroll	06-05-13	Full—6 years

# Table VIII (cont.)

	Last Board Review Date	Type of <u>Approval</u>
Des Moines Area Community College Newton	06-05-13	Full—6 years
Des Moines Area Community College Urban	06-05-13	Full—6 years
Eastern Iowa Community College District Scott Community College Bettendorf	02-22-13	Full—6 years
Eastern Iowa Community College District Clinton Community College Clinton	09-13-07	Full—6 years
Hawkeye Community College Waterloo	03-13-08	Full—6 years
Indian Hills Community College Centerville	06-30-08	Full—6 years
Indian Hills Community College Ottumwa	06-30-08	Full—6 years
Iowa Central Community College Fort Dodge	12-06-07	Full—6 years
Iowa Central Community College Storm Lake	12-06-07	Full6 years
Iowa Central Community College Webster City/Eagle Grove	12-06-07	Full—6 years
Iowa Lakes Community College Emmetsburg	09-07-06	Full—6 years
Iowa Valley Community College District Ellsworth Community College Iowa Falls	03-01-07	Full—6 years
Iowa Valley Community College District Marshalltown Community College Marshalltown	03-01-07	Full—6 years
Iowa Western Community College Council Bluffs	09-14-11	Full—6 years
Iowa Western Community College Clarinda	09-14-11	Full—6 years

# Table VIII (cont.)

	Last Board Review Date	Type of <u>Approval</u>
Iowa Western Community College Harlan	09-14-11	Full—6 years
Kaplan University Des Moines	02-20-13	Program Closed
Kaplan University Cedar Falls	02-20-13	Program Closed
Kaplan University Cedar Rapids	02-20-13	Program Closed
Kirkwood Community College Cedar Rapids	09-17-09	Full—6 years
North Iowa Area Community College Mason City	09-14-11	Full—6 years
Northeast Iowa Community College Calmar	02-22-13	Full—6 years
Northeast Iowa Community College Peosta	02-22-13	Full—6 years
Northwest Iowa Community College Sheldon	02-24-10	Full—6 years
Southeastern Community College Keokuk	02-23-11	Full—6 years
Southeastern Community College West Burlington	02-23-11	Full—6 years
Southwestern Community College Creston	12-04-08	Full—6 years
Western Iowa Tech Community College Sioux City	02-24-10	Full—6 years
Western Iowa Tech Community College Denison	02-24-10	Full—6 years

# NURSING EDUCATION ENROLLMENT DATA

# Data reflects enrollment on October 15 of each year

	2006		••••	••••	2010	
	2006	2007	2008	2009	2010	2011
	2007	2008	2009	2010	2011	2012
Associate Degree (18)	2428	2078	2231	2493	2406	2394
Baccalaureate (19)	3348	2747	3539	3698	3548	3975
Pre-Licensure students	2101	1909	1846	1829	1744	1867
RN students	1247	838	1693	1870	1804	2108
U of I Professional Masters	59	68	0	0	0	0
CNL (Pre-Licensure) Master's Degree	0	0	49	58	0	0
TOTAL	5835	4893	5819	6249	5954	6369

PRACTICAL NURSING PROGRAMS (16)	1828	2233	2039	2458	1969	1781
---------------------------------	------	------	------	------	------	------

GRADUATE PROGRAMS IN NURSING						
Doctoral - PhD (1)	55	41	25	48	43	45
Doctoral – DNP (4)	NA	21	50	92	187	279
Masters (9)	602	589	679	1200	1312	1633
ADVANCED PRACTICE PROGRAMS IN						
NURSING						
Post-Masters Certificate (6)	29	28	42	59	60	72

### **WAITING LISTS FOR FALL 2012**

Basic RN Programs	AD=171	BSN/BA=52	Total=	223
Practical Nursing Programs				414
<b>Graduate Programs</b>				106
			Total=	743

Data Source: Iowa Board of Nursing Annual Program Report, December 2012, as submitted by the heads of programs.

# NURSING EDUCATION GRADUATION DATA

	2006	2007	2008	2009	2010	2011
	2007	2008	2009	2010	2011	2012
NURSING PROGRAMS						
Associate Degree (18)	1273	1386	1360	1303	1475	1559
Baccalaureate (19)	932	1278	1188	1228	1242	1334
Pre-Licensure students	618	662	616	639	647	566
RN students	314	616	572	589	595	768
U of I Professional Masters	50	56	0	0	0	0
CNL (Pre-Licensure) Master's Degree	0	0	36	49	0	0
TOTAL	2255	2720	2584	2580	2717	2893

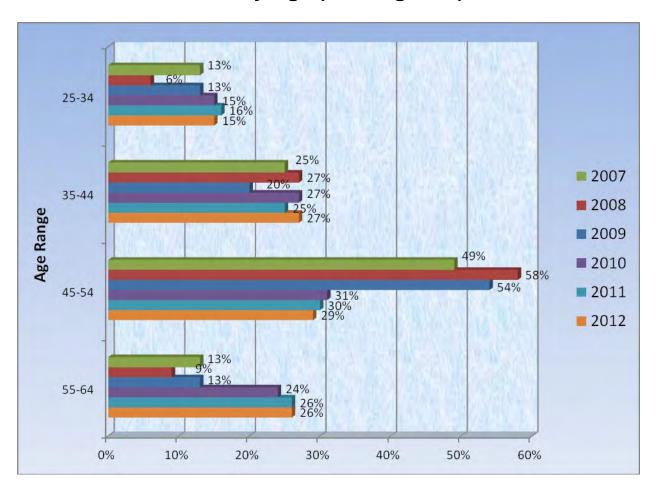
PRACTICAL NURSING PROGRAMS (16)	1637	1510	1556	1565	1493	1440
---------------------------------	------	------	------	------	------	------

GRADUATE PROGRAMS IN NURSING						
Doctoral - PhD (1)	9	9	11	3	11	10
Doctoral – DNP (4)	NA	7	6	17	12	15
Masters (9)	130	156	162	187	379	417
ADVANCED PRACTICE PROGRAMS IN						
NURSING						
Post-Masters Certificate (6)	7	12	14	15	20	24

- Graduation statistics from 8/1/11 7/31/12
- Of the 1,440 graduates from practical nursing programs, 216 exited the program at the PN level and did not enroll in an RN program. The remaining 1,224 enrolled directly in a program preparing registered nurses.

Data Source: Iowa Board of Nursing Annual Program Report, December 2012, as submitted by the heads of programs.

# Nursing Education Faculty Age (All Programs)



# **Nursing Education Faculty Information (All Programs)**

Full- Time Faculty	Part- Time Faculty	Adjunct Faculty	Total Faculty	Full-Time Faculty Vacancies	Part-Time Faculty Vacancies	Adjunct Faculty Vacancies	Total Faculty Vacancies
470	138	533	1141	19	7	17	43

Data Source: Iowa Board of Nursing Annual Program Reports, December 2012, as submitted by the heads of programs.

#### **NURSING PRACTICE**

#### Section 1—Ruling

The Iowa Supreme Court issued a decision finding that the Iowa Board of Nursing and the Iowa Department of Public Health did not exceed their regulatory authority by enacting rules allowing Advanced Registered Nurse Practitioners (ARNPs) to supervise radiologic technologists using fluoroscopy machines. As healthcare continues to evolve, the Supreme Court has validated the need to use all practitioners at their highest level of education and skill.

The decision states: "These regulatory judgments fall within the scope of the authority and expertise of the nursing board and department of public health." The lowa Board of Nursing upholds its authority to regulate nursing and its duty to protect the public health, safety and welfare.

#### Section 2—Facility Surveys

The Iowa Board of Nursing is required to enforce Iowa Code §147.2 (2011), which requires a nurse be licensed to practice nursing.

A total of 152 facilities were surveyed in FY '13. The facilities complete a spreadsheet requesting the licensee's name, license number and license expiration date. The date the licensee completed the mandatory child and/or dependent adult abuse course is also requested. Long-term care facilities specify the date the LPN, who works in a supervisory capacity, has completed the board approved "Supervising in Health Care Facilities" course. This course is required for LPN's who work in the supervisory capacity, within six months of employment, at the Long Term Care Facility.

Of the 152 facilities surveyed 126 responses have been received and 26 were rejected or are pending.

In FY '13 there was one (1) nurse found to be working without an active license and three (3) facilities closed.

#### NURSING WORKFORCE

In November 2013, the Iowa Center for Nursing Workforce was staffed by an associate director employed by the Iowa Board of Nursing. Iowa is a subscriber/member of the National Forum of State Nursing Workforce Centers, which includes 34 nurse workforce entities across the nation. The national forum focuses on addressing nursing shortages, and assuring an adequate supply of qualified nurses to meet the health needs of the US population.

Iowa is currently collecting standardized minimum dataset information about the LPN/RN workforce through the Iowa Board of Nursing's online registration process. The data collected by the online registration process will assist the state in forecasting nursing workforce supply and demand.

#### **CONTINUING EDUCATION**

#### Section 1--Approved Providers

Eleven (11) provider applications were received during FY '13 and three (3) applicants were awarded lowa Board of Nursing provider approval. Approval was denied to five (5) applicants who did not meet provider criteria within three (3) committee reviews or within the 12-month deadline of filing the initial application. The number of providers approved since continuing education became mandatory for nurses is 367. The total number of approved providers as of June 30, 2013, was 145 (121 in state and 24 out of state).

Two (2) providers voluntarily relinquished provider approval during FY '13. The total number of approved providers who have voluntarily relinquished or withdrawn their approved provider status since continuing education became mandatory is 219.

During the year, 28 providers were reevaluated and all were reapproved for five years. No reevaluations for FY '13 remain pending.

The Board of Nursing did not review any complaints specific to an approved provider in this fiscal year.

A new process was established to allow Iowa Board of Nursing approved providers the ability to send program brochures electronically to the board staff for review. In lieu of paper submissions, providers may send brochures to ibon.brochures@iowa.gov.

#### Section 2--Audits

Routine random audits were performed for this fiscal year. There were 1470 licensees randomly selected by the license tracking computer program during FY '13. Of the 1470 random audits selected, 1,274 have been received and approved. There were 14 random audits that were directed to the Enforcement Division for noncompliance.

Late renewals are automatically audited. The total number of late renewal audits for FY '13 was 608. Of the 608 late audits, 458 have been received and approved. There were 22 late renewal audits that were directed to the Enforcement Division for noncompliance.

During FY '13 there were 350 audits scheduled to be re-audited. Of the 350 re-audits, 268 have been received and approved. There were 11 re-audits that were directed to the Enforcement Division for noncompliance.

A total of 47 audits were directed to the Enforcement Division for noncompliance with continuing education requirements during FY '13.

#### Section 3--Rulings

- 1. Approved nine (9) requests to recognize the clock hours for programs attended outside of lowa for nursing continuing education credit.
- 2. Approved four (4) requests to accept make-up credit for self-reported errors of the continuing education credit required for license renewal.
- 3. Approved one (1) request to renew a provider by petition for waiver.

#### Section 4--Newsletter

The Nursing Newsletter is the official publication of the Iowa Board of Nursing for the dissemination of all information, including board action, rule revision, procedural requirements and disciplinary action.

Four issues of the newsletter were published in FY '13, with a total distribution of 237,090.

#### **LICENSURE**

#### **Section 1--Examinations**

The Iowa Board of Nursing, in cooperation with other state boards of nursing, contracts to use national examinations (NCLEX®) for registered nurse licensure and practical nurse licensure. The licensing examinations are owned by the National Council of State Boards of Nursing and are prepared by item writers and content experts recommended by boards of nursing and the National Council.

The single purpose of the licensure examination is to determine minimal competence to practice nursing as defined by legally constituted authorities. The most recent passing standard was adopted for the licensure examination for registered nurses in April 2013, and for licensed practical nurses in April 2011. Results of the NCLEX® examination are reported to candidates as pass-fail.

There are three types of nursing programs leading to licensure as a registered nurse in the State of lowa. Graduates of associate degree, baccalaureate and prelicensure master's degree programs are eligible to take the national examination for registered nurse licensure. In lowa, all nursing programs that prepare registered nurse candidates maintain current approval by the lowa Board of Nursing.

Graduates of a licensed practical nurse program are eligible to take the national examination for practical nurse licensure. In Iowa, all nursing programs that prepare practical nurse candidates maintain current approval by the Iowa Board of Nursing.

The rules and regulations of the Iowa Board of Nursing require nurses educated and licensed in a foreign country to take the NCLEX® for registered nurse licensure or practical nurse licensure. A prerequisite for taking the registered nurse or practical nurse licensing examination is completion of the Professional Report application of the Commission on Graduates of Foreign Nursing Schools Credentials Evaluation Service (CES). The countries and non-member board territories that currently administer the NCLEX Examinations are Australia, Canada, England, Germany (temporarily not testing at this location), Hong Kong, India, Japan, Mexico, Philippines, Puerto Rico and Taiwan.

The NCLEX® examinations are provided using computerized adaptive testing. NCS Pearson VUE serves as the vendor to provide testing and administration services for NCLEX®. Computerized adaptive testing is conducted at four (4) sites in Iowa: Coralville, Davenport, Des Moines and Sioux City on a year-round basis. Candidates may self-schedule the time and site of choice for the examination when qualifications for licensure and test registration are complete.

There is no provision for temporary licensure of candidates for licensure by examination in Iowa.

License status information may be accessed through the Iowa Board of Nursing automated telephone or online license verification systems.

## National Council Licensure Examination (NCLEX®) Statistics

Table I--Performance of Candidates Educated Nationally and in Iowa Programs on the NCLEX® Examinations for Registered Nurses and Licensed Practical Nurses by Number of First-Time Test Takers and Passing Percentage from 7-01-12 through 6-30-13.

NCLEX® - Registered Nurse					
	FY 2009	FY 2010	FY 2011	FY 2012	FY 2013
National					
Total Number of Test Takers	133,788	143,709	145,613	151,135	152,243
Number Passing the Exam	116,954	127,611	127,743	134,394	132,504
Passing Percentage	87.42%	88.80%	87.73%	88.92%	87.03%
Iowa					
Total Number of Test Takers	2,016	2,059	2,081	2,104	2,103
Number Passing the Exam	1,673	1,755	1,775	1,846	*1,810
Passing Percentage	82.99%	85.24%	85.30%	87.74%	86.07%
NCLEX® - Licensed Practical Nurse	FY 2009	FY 2010	FY 2011	EV 2012	FY 2013
National	1 1 2009	1 1 2010	1 1 2011	1 1 2012	1 1 2013
Total Number of Test Takers	62,951	65,573	67,440	64,557	60,339
Number Passing the Exam	53,682	56,659	58,521	54,191	50,992
Passing Percentage	85.28%	86.41%	86.77%	83.94%	84.51%
lowa					
Total Number of Test Takers	1,425	1,352	1,365	1,305	1,084
Number Passing the Exam	1,322	1,267	1,314	1,227	*1,027
Passing Percentage	92.77%	93.71%	96.26%	94.02%	94.74%

<sup>\*</sup>A total of 2,837 initial nursing licenses by examination were issued to Iowa candidates in FY '13.

Table II--Number of Iowa Graduates (and Passing Percentage) Taking the NCLEX<sup>®</sup>
Examination for Registered Nurse and Licensed Practical Nurse Licensure for the First Time in Any Jurisdiction by Type of Education from 7-01-12 through 6-30-13.

NCLEX®	FY 2009	FY 2010	FY 2011	FY 2012	FY 2013
Baccalaureate Programs					
Total Number of Test Takers	613	623	623	633	544
Number Passing the Exam	514	524	537	571	493
Passing Percentage	83.85%	84.11%	86.20%	90.21%	90.63%
Associate Degree Programs					
Total Number of Test Takers	1,403	1,436	1,458	1,471	1,559
Number Passing the Exam	1,159	1,231	1,238	1,275	1,407
Passing Percentage	82.61%	85.72%	84.91%	86.68%	90.25%
PN Programs					
Total Number of Test Takers	1,425	1,352	1,365	1,305	1,084
Number Passing the Exam	1,322	1,267	1,314	1,227	1,027
Passing Percentage	92.77%	93.71%	96.26%	94.02%	94.74%

# Table III-- NCLEX® Results and Program Institutional Plans

Pursuant to 655 IAC 2.10(152), Nursing Programs shall notify the board when the program's NCLEX passing percent, for all first-time applicants within six months of graduation, is lower than 95 percent of the national percentage for two consecutive calendar years. Those programs shall submit to the board an institutional plan for assessment and improvement of NCLEX results.

The following data gives the number of programs which have submitted institutional plans by fiscal year.

<u>FY 2009</u>	<u>FY 2010</u>	<u>FY 2011</u>	<u>FY 2012</u>	<u>FY 2013</u>
8 Programs	7 Programs	6 Programs	7 Programs	3 Programs

# Table IV--<u>lowa Candidates Educated in a Foreign Country Who</u> **Passed the Examination in lowa**

	Registered Nurses	Licensed Practical Nurses
Cameroon Gambia	2 3	0
India	1	0
Lebanon Philippines	1 1	0 0
Nepal	1	0
Total	9	0

### Table V-- NCLEX® Testing Accommodations and Results

Pursuant to IAC 655 IAC 3.4(5), individuals with diagnosed disabilities as defined in the Americans with Disabilities Act shall be provided modifications/accommodations during administration of the NCLEX<sup>®</sup>. During FY '13 a total of ten (10) candidates were approved for testing accommodations. The following chart indicates the specific type of accommodation granted and the number of candidates who passed and failed by fiscal year.

	Separate	Additional Testing	Separate Room and	Separate Room & Additional	Separate Room, Reader & Additional	Separate Room & Double		Number
Fiscal Year	Room	Time	Reader	Testing Time	Testing Time	Time	Passed	Failed
2005	0	0	1	1	3	0	5	0
2006	1	0	1	0	3	0	5	0
2007	3	0	1	2	6	0	4	6
2008	1	2	0	8	3	0	*6	*8
2009	3	1	1	11	4	0	*16	*5
2010	1	0	0	11	3	0	*11	*7
2011	1	1	0	8	1	0	*11	*5
2012	3	1	0	20	1	0	*19	*14
2013	0	0	0	6	2	2	*19	*9

<sup>\*</sup>Number Passed and Number Failed include candidates who were approved for testing accommodations in a previous fiscal year and tested in the following fiscal year. These numbers will also include candidates that retested due to a previous failure.

During FY '13 zero (0) accommodation candidates were denied.

One (1) candidate approved for testing accommodations in FY '13, will test in FY '14.

Table VI--ARNP

# Total Number of Licensees Currently Registered to Practice at the Advanced Level (Advanced Registered Nurse Practitioners)

	FY 2009	FY 2010	FY 2011	FY 2012	FY 2013
Family Nurse Practitioners	696	729	723	908	1114
Nurse Midwives	78	87	80	99	111
Pediatric Nurse Practitioners	178	181	178	188	195
Certified Registered Nurse Anesthetists	494	462	392	486	548
School Nurse Practitioners	1	1	1	1	1
Women's Health Care Nurse Practitioners	152	144	140	144	157
Psychiatric/Mental Health Nurse Practitioners	44	54	72	96	121
Adult Nurse Practitioners	93	112	95	128	160
Clinical Nurse Specialists	103	98	90	85	90
Gerontological Nurse Practitioners	47	48	47	56	67
Neonatal Nurse Practitioners	21	26	28	36	46
Acute Care Nurse Practitioners	32	49	43	57	80
Perinatal Nurse Practitioners	1	2	2	2	2
Totals	1830	1940	1993	2286	2692

The number of ARNP's increased by 406 in FY '13.

#### **Section 2--Renewals**

A licensee is considered in good standing if currently licensed (active) or officially inactive.

Table VII

Renewals					
	FY 2009	FY 2010	FY 2011	FY 2012	FY 2013
Registered Nurses					
Total renewals	14,251	15,725	14,490	15,270	NA
Licenses renewed	12,554	12,663	12,000	13,301	13,706
Licenses renewed with late penalty	437	407	394	415	469
Licenses that became inactive	1,694	1,720	2,300	2,079	2,020

Renewals					
	FY 2008	FY 2009	FY 2010	FY 2011	FY 2013
Licensed Practical Nurses					
Total renewals	3,848	3,999	4,452	4,062	NA
Licenses renewed	2,440	2,649	2,697	2,613	2,698
Licenses renewed with late penalty	178	146	171	149	175
Licenses that became inactive	1,314	1,289	1,325	1,480	1,453

A license is automatically placed on inactive status 30 days after expiration. Requests for inactive status are only accepted when the licensee has changed primary state of residence to another compact state.

# FY '13 Percentage of Online Renewals

This data is unavailable for Fiscal Year 2013. The implementation of the AMANDA database on 11/19/12 does not include the entire fiscal year of data. Fiscal 2014 will include online data for all applications.

#### Section 3--Reactivations and Reinstatements

Inactive licensees regain active status by reactivation. Licensees who have been encumbered for disciplinary reasons are returned to good standing by reinstatement after board approval. All licenses automatically convert to inactive status 30 days after expiration.

Table VIII

Reactivations/Reinstatements						
	FY 2009	FY 2010	FY 2011	FY 2012	FY 2013	
Reactivations						
RN	466	472	409	451	521	
LPN	161	161	162	158	156	
Reinstatements						
RN	13	4	8	16	8	
LPN	4	3	7	2	3	

#### Section 4--Endorsements

The 2013 lowa Code provides that the lowa Board of Nursing may recognize a registered nurse or practical nurse license issued by another state under the condition that the licensee meets all the qualifications required in lowa.

Table IX

Endorsements							
	FY 2009	FY 2010	FY 2011	FY 2012	FY 2013		
RN	791	1,080	854	927	1030		
LPN	108	129	125	117	95		

#### **Section 5--Verifications**

The 2013 lowa Code provides that the lowa Board of Nursing may verify licensure of registered nurses or licensed practical nurses in this state to another state, territory, or foreign country. The lowa Board of Nursing verified 157 licenses for other states, employers, territories or foreign countries during FY '13.

The Iowa Board of Nursing implemented participation in the National Council of State Boards of Nursing NURSYS verification of licensure system in January 2001. NURSYS processes license verification requests sent to the National Council of State Boards of Nursing by nurses. The implementation of the NURSYS verification system has affected the Iowa Board of Nursing as follows:

Table X

<u>Fiscal Year</u>	Verifications Completed by IBON	Verifications Returned to Licensee
Fiscal Year  July 1, 1999-June 30, 2000  July 1, 2000-June 30, 2001  July 1, 2001-June 30, 2002  July 1, 2002-June 30, 2003  July 1, 2003-June 30, 2004  July 1, 2004-June 30, 2005  July 1, 2005-June 30, 2006  July 1, 2006-June 30, 2007  July 1, 2007-June 30, 2008  July 1, 2008-June 30, 2009  July 1, 2009-June 30, 2010  July 1, 2010-June 30, 2011  July 1, 2011-June 30, 2012	2,182 1,219 188 109 320 342 323 255 561 432 580 326 162	338 235 242 194 252 207 129 131
July 1, 2012-June 30, 2013	157	163

#### **Section 6--Number of Licensees**

Table XI

Number of Licensees					
	FY 2009	FY 2010	FY 2011	FY 2012	FY 2013
Registered Nurses					
*Active	43,851	45,493	46,283	47,401	48,559
*Inactive	71,666	68,015	66,122	67,594	69,292
**Deceased	6,079	11,046	14,832	14,989	15,007
Licensed Practical Nurses					
*Active	11,813	12,031	12,088	12,086	11,768
*Inactive	39,247	38,841	38,195	39,259	40,611
**Deceased	522	2,093	4,049	4,225	4,254
Total RN/LPN					
*Active	55,664	57,524	58,371	59,487	60,327
*Inactive	110,913	106,856	104,317	106,853	109.903
**Deceased	6,601	13,139	18,881	19,214	19,261

<sup>\*</sup>These totals may include deceased licensees, for whom the board has received no notification.

Adjustments to the database based on the information provided by NCSBN continued in FY '11.

<sup>\*\*</sup>The National Council of State Boards of Nursing (NCSBN) provided a Social Security Death Index Audit Report in FY '10. The report matched Iowa licensees with Social Security numbers who are deceased. By placing a licensee in deceased status the number of inactive nurses decreased and the number of deceased nurses increased this fiscal year.

# Section 7--Licensed RN Employment Statistics

Table XII

Registered Nurses Licensed in Iowa/Employment Statistics							
	FY 2009	FY 2010	FY 2011	FY 2012	FY 2013		
Located In State	40,065	41,138	42,138	42,916	43,478		
Located Out of State	3,751	4,271	4,145	4,335	3,946		
Employed In Nursing	35,484	36,554	36,880	37,719	38,119		
Full-time	26,242	27,123	27,432	28,210	28,210		
Part-time	9,242	9,431	9,448	9,509	9,432		
Employed Outside Nursing	2,307	2,314	2,321	2,336	3,286		
Unemployed	5,063	5,527	5,901	6,092	5,359		
Student	64	82	105	119	*UNK		
Retired	883	966	1,037	1,112	1,272		

## Section 8--Licensed LPN Employment Statistics

Table XIII

Licensed Practical Nurses Licensed in Iowa/Employment Statistics							
	FY 2009	FY 2010	FY 2011	FY 2012	FY 2013		
Located In State	11,194	11,414	11,560	11,529	11,086		
Located Out of State	610	589	528	525	444		
Employed In Nursing	7,630	7,800	7,812	7,781	7,606		
Full-time	5,761	5,818	5,793	5,779	5,701		
Part-time	1,869	1,982	2,019	2,002	1,905		
Employed Outside Nursing	695	711	733	764	1,175		
Unemployed	3,303	3,339	3,345	3,326	2,402		
Student	35	38	47	60	*UNK		
Retired	102	103	117	127	157		

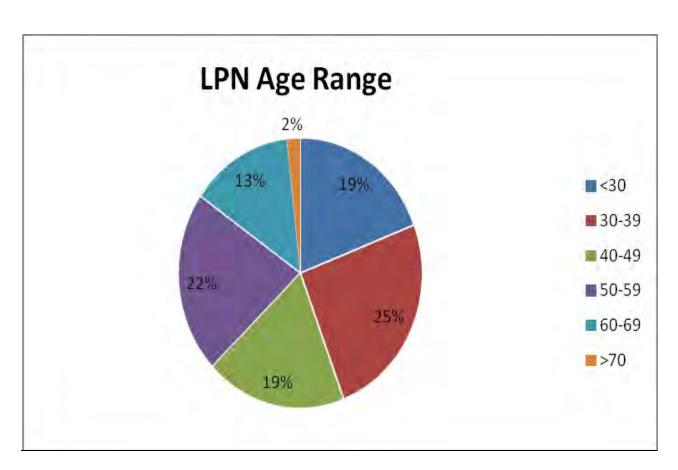
<sup>\*</sup>Students are calculated as Unemployed.

## Section 9--LPN/RN Profile by Age

Table XIV

# Active In-State Licensed Practical Nurses LPN-Total =11,086

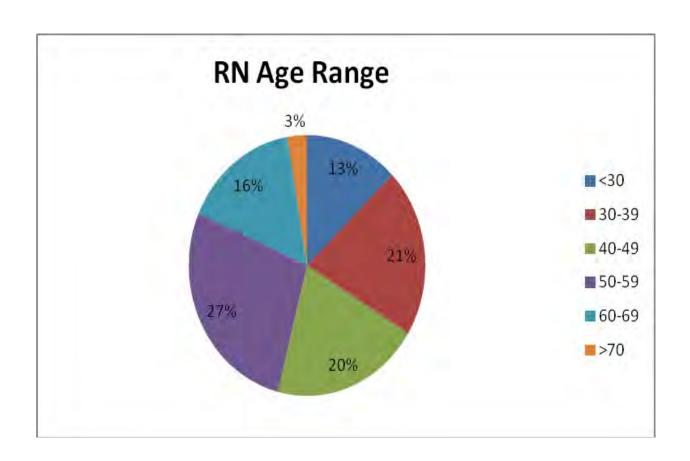
Age Range	<30	30-39	40-49	50-59	60-69	>70
Number	2,129	2,771	2,066	2,418	1,506	196
Percent	19%	25%	19%	22%	13%	2%



37% of Licensed Practical Nurses are 50 years of age or older

# Active In-State Registered Nurses RN-Total=43,478

Age Range	<30	30-39	40-49	50-59	60-69	>70
Number	5,569	9,079	8,832	11,967	6,872	1,159
Percent	13%	21%	20%	27%	16%	3%



46% of active Registered Nurses are 50 years of age or older.

#### **Section 10--Duplicates**

The 2013 lowa Code provides that licensees display licenses where they practice. If current wallet cards are lost or destroyed a duplicate license must be issued. Licensees may also request a reissued wallet card in the event of a name, address change or a change in multi-state privilege.

Table XV

Duplicat	es/Reissues				
	FY 2009	FY 2010	FY 2011	FY 2012	FY 2013
Duplicates					
RN	133	133	141	153	283
LPN	41	35	31	36	62
Total	174	168	172	189	345
Reissues					
RN	110	103	113	89	110
LPN	28	17	36	25	20
Total	138	120	149	114	130

#### Section 11--Nurse Licensure Compact

Legislation enacting the Nurse Licensure Compact became effective on July 1, 2000. The compact provides for a state-based nursing license that is mutually recognized among all party states. This facilitates the ability to protect the public health, safety, and welfare of lowa citizens. The following states have implemented the compact: Arizona, Arkansas, Colorado, Delaware, Idaho, Iowa, Kentucky, Maine, Maryland, Mississippi, Missouri, Nebraska, New Hampshire, New Mexico, North Carolina, North Dakota, Rhode Island, South Carolina, South Dakota, Tennessee, Texas, Utah, Virginia and Wisconsin.

# Section 12--Statistical Overview

Table XVI

Active Nurses	Iowa Residence	Out-of-State Residence	Total	% of Total
RNs	43,478	3,946	47,413	80%
LPNs	11,086	440	11,526	20%
Total	54,564	4,386	58,950	

Dania DNI Education	Jawa Basidanas	Out-of-State	Tatal	0/ D., D., a.,
Basic RN Education	Iowa Residence	Residence	Total	% By Program
Diploma	7,291	650	7,941	17%
A.D.N.	23,209	2,009	25,218	54%
B.S.N.	12,250	1,203	13,453	29%
Other	151	15	166	0%
Total	42,901	3,877	46,778	

Highest Degree Held by RNs	Iowa Residence	Out-of-State Residence	Total	% By Program
Diploma	4,967	412	5,379	13%
A.D.N.	19,765	1,540	21,305	50%
B.S.N.	11,910	1,140	13,050	31%
Other Baccalaureate	2,454	265	2,719	6%
Total	39,096	3,357	42,453	

Highest Degree Held by RNs	Iowa Residence	Out-of-State Residence	Total	% By Program
Master's in Nursing	2,901	391	3,292	66%
Other Master's	1,118	189	1,307	26%
Doctorate in Nursing	129	40	169	3%
Other Doctorate	180	42	222	5%
Total	4,328	662	4,990	

Total Number of Licensees Male/Female	RN	LPN	Total	% of Total Nurses
*Active Males	2,327	529	2,856	5%
*Active Females	45,095	10,980	56,075	95%
Total	47,422	11,509	58,931	

<sup>\*</sup>These totals may include deceased licensees for whom the board has not been notified.

Data collected for statistics on 06/30/13.

### Section 13—Criminal History Background Checks

Administrative rules implementing a national criminal history background check be conducted for all new graduates, endorsements, reactivations and reinstatements became effective on October 1, 2005.

A total of 4,709 inquires were submitted from July 1, 2012, through June 30, 2013. Criminal activity was reported in 328 of those inquires, which resulted in 55 enforcement cases being opened.

#### **ENFORCEMENT**

The investigators logged 18,744 miles on the agency-owned vehicles while traveling the state in the course of conducting investigations.

At the end of FY '13 there were a total of 119 licensees who are being actively monitored.

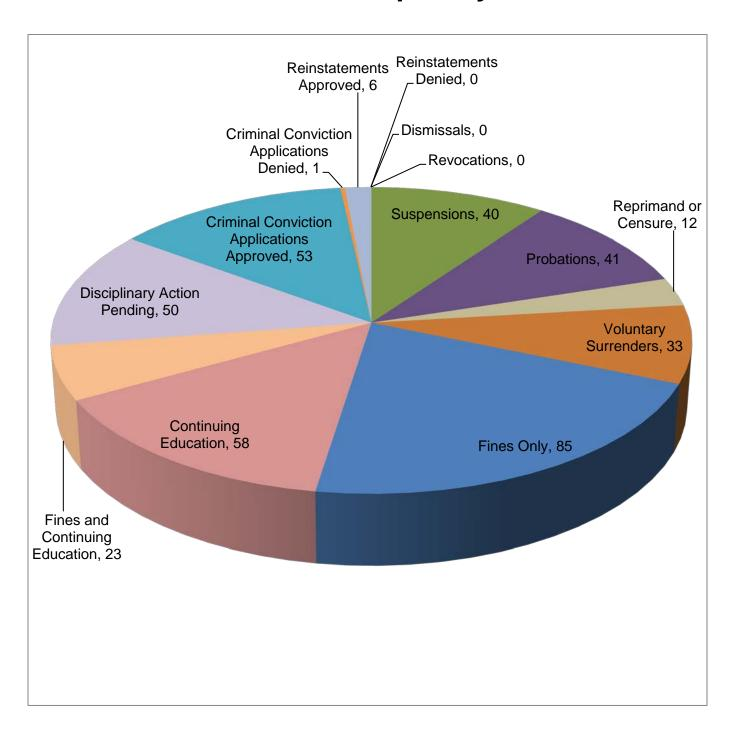
Sanctions and other discipline related board actions are reported to the National Council of State Boards of Nursing (NCSBN). Acting as the board's agent, the NCSBN then disseminates the information to the National Practitioner Data Bank and Healthcare Integrity and Protection Data Bank as required by law.

Quarterly reports were prepared after each board meeting that outline disciplinary actions taken by the Board. These statistics are published in the Board's newsletter and were submitted to the licensing authorities of the other states through the Disciplinary Report of the National Council of State Boards of Nursing.

#### **Disciplinary Statistics**

Complaints Filed	970
Board Disciplinary Actions:	
Dismissals Revocations Suspensions Probations Reprimands or Censure Voluntary Relinquishments Fines Only Continuing Education Fines and Continuing Education Total Fine Amounts \$42,145.00	00 00 40 41 12 33 85 58 23
Cases Closed Without Action	430
Criminal Conviction Applicants:	
Approved Denied	53 01
License Reinstatement Requests:	
Approved Denied	06 00

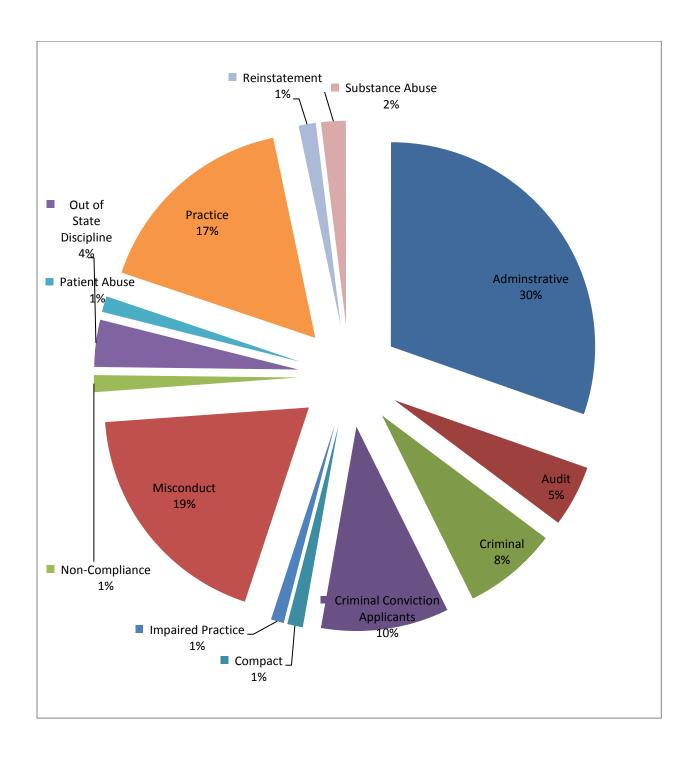
## **FY '13 Enforcement Disciplinary Statistics**



A total number of 970 complaints were opened in FY '13.

In FY '13, 430 cases were closed due to No Probable Cause.

# FY '13 Type of Enforcement Cases Opened

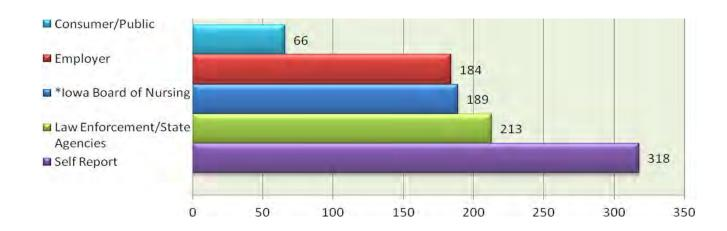


## **Number of Enforcement Cases Opened by Fiscal Year**



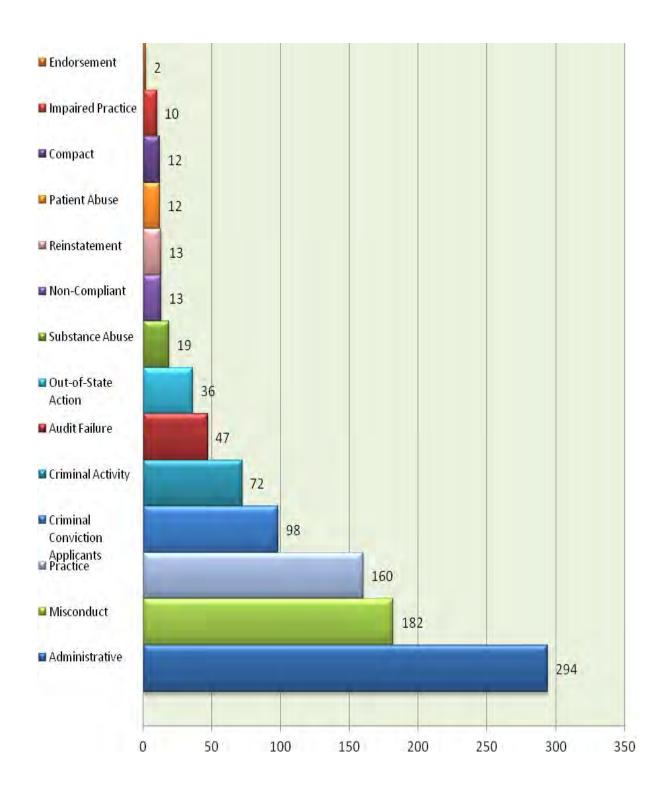
There was an increase in the number of Enforcement cases between the years 2006 and 2011. The largest increase of 21% occurred during FY '11. A decrease has occurred in FY '12 and FY '13.

## FY '13 Number of Cases Opened by Type of Complainant



<sup>\*</sup>The Iowa Board of Nursing opens cases regarding audit failures, returned checks, working without proper license status, reinstatement of license and anonymous complaints.

## FY '13 Enforcement Cases by Type



#### **ADMINISTRATION**

#### Section 1—Staffing

Laura Hudson, Nursing Standards Representative was hired. Lorinda Inman, Executive Director retired. M. Christine Newell, Associate Director, Enforcement resigned. David Brunk was upgraded to a Clerk Specialist. Kathleen Weinberg was promoted to Executive Director. David Cruse remained on active military duty.

#### **Section 2--Presentations**

The professional staff continued its efforts to acquaint nurses with the laws affecting nursing practice, education and licensee/licensure regulations. During FY'13 staff made presentations to a variety of nursing education programs, continuing education programs, facilities, and professional groups regarding legal rights and responsibilities, impaired practice of chemically dependent nurses, workforce and licensing issues.

#### **Section 3--Committee Representation**

Professional staff represented the board with the Iowa Association of Colleges of Nursing, Iowa Community College Nurse Educator Directors' Association, Iowa Association of Nursing Continuing Education, Iowa Organization of Nurse Leaders, Iowa Nurses' Association, Iowa Council of Nurses and Iowa Action Coalition, RN to BSN Task Force.

Board members and staff participated in National Council of State Boards of Nursing, Inc. activities. Participation included attendance at the Annual Delegate Assembly and IT Conference. Board staff served as members of the Leadership Succession Committee, Nurse Licensure Compact Administrators Executive committee, and the APRN Compact Committee.

#### **Section 4--Website**

Staff continues updating the board website, which provides current information to licensees and the public. The home page also serves as the primary access site for online applications, verifications, ordering rosters and updating contact information.

#### Section 5--Audit

In accordance with generally accepted accounting principles and Chapter 11 of the Iowa Code, the accounting records of the Iowa Board of Nursing were audited for FY '13, in conjunction with the Department of Public Health and were in order.

#### Section 6--Fees

Fees are collected based upon the cost of sustaining the board's mission to protect the public health, safety and welfare. The renewal fee covers a three-year period.

Following are the licensing fees that have been approved to support regulatory activities of											
the Iowa Board of Nursing for the previous nine fiscal years.											
	FY 2005	FY 2006	FY 2007	FY 2008	FY 2009	FY 2010	FY 2011				
Application for Examination	*\$93.00	*\$143.00	*\$143.00	*\$143.00	*\$143.00	*\$143.00	*\$143.00				
Application for License by Endorsement	*119.00	*169.00	*169.00	*169.00	*169.00	*169.00	*169.00				
Application for Advanced Registered Nurse Practitioner	\$81.00	\$81.00	\$81.00	\$81.00	\$81.00	\$81.00	\$81.00				
Renewal of RN/LPN License	\$99.00	\$99.00	\$99.00	\$99.00	\$99.00	\$99.00	\$99.00				
Renewal of ARNP	\$81.00	\$81.00	\$81.00	\$81.00	\$81.00	\$81.00	\$81.00				
Late Renewal of RN/LPN	\$149.00	\$149.00	\$149.00	\$149.00	\$149.00	\$149.00	\$149.00				
Reactivation of RN/LPN License	*\$175.00	*\$225.00	*225.00	*225.00	*225.00	*225.00	*225.00				
Certified Verification of License	\$25.00	\$25.00	\$25.00	\$25.00	\$25.00	\$25.00	\$25.00				
Duplicate/Re-issue of Wallet Card or Certificate	\$20.00	\$20.00	\$20.00	\$20.00	\$20.00	\$20.00	\$20.00				
Non-Certified Employer Verification of License	\$3.00	\$3.00	\$3.00	\$3.00	\$3.00	\$3.00	\$3.00				
Returned Check	\$15.00	\$15.00	\$15.00	\$15.00	\$15.00	\$15.00	\$15.00				

	FY 12	FY 13
Application for Examination	*\$143.00	*\$143.00
Application for License by		
Endorsement	*169.00	*169.00
Application for Advanced		
Registered Nurse Practitioner	\$81.00	\$81.00
Renewal of RN/LPN License	\$99.00	\$99.00
Renewal of ARNP	\$81.00	\$81.00
Late Renewal of RN/LPN	\$149.00	\$149.00
Reactivation of RN/LPN		
License	*225.00	*225.00
Certified Verification of License	\$25.00	\$25.00
Duplicate/Re-issue of Wallet		
Card or Certificate	\$20.00	\$20.00
Non-Certified Employer		
Verification of License	\$3.00	\$3.00
Returned Check	\$15.00	\$15.00

\*On October 1, 2005, rule amendments were approved to implement a national criminal history background check for new licensees, endorsements, reactivations and disciplined licensees. An additional fee of \$50.00 was added to the application fee for evaluation of the fingerprint packet and the criminal history background check by the DCI and the FBI. No additional licensing fee was assessed at this time.

Beginning FY '04, the Iowa Board of Nursing received approval from the Legislature to retain 90% of any fee increase. On August 1, 2003 a fee increase was implemented in the amount of \$6.00 per year for renewal, endorsement and exam applicants.

On July 1, 2007 Iowa Code—Chapter 147 allowed board retention of fees.

The Iowa Board of Nursing has not increased licensing fees in the past ten (10) years.

### Section 7--Financial Report

Table IReceipts		
	FY '12	FY '13
0538 Examination Fees	338,447	338,356
0566 Nursing licenses (see Table II)	3,054,374	3,352,121
0643 Refunds	1,437	2114
0642 Miscellaneous	131	80
0649 Late Penalties (Retained)	29,900	31,750
Subtotal of Retained Fees	3,424,289	3,724,421
0649 Fines (To General Fund)	29,725	36,505
Total	3,454,014	3,760,926

Table II—Breakdown of 0566, Revenue from nursing license fees	FY '12	FY '13
Revenue carried over from previous		
fiscal year	1,088,219	1,279,018
New revenue for the fiscal year	1,966,155	2,073,103
Total	3,054,374	3,352,121

Table IIIDisbursements		
	FY '12	FY '13
101 Personal services	1,687,066	1,697,359
202 Personal travel in-state	11,092	18,019
203 State vehicle operation	6,687	5,385
204 State vehicle depreciation	0	19,491
205 Out-of-state travel	15,535	7,511
301 Office supplies	25,978	22,742
309 Printing and binding	6,528	5,799
313 Postage	32,250	30,403
401 Communications	32,292	31,570
402 Rentals	91,597	102,451
405 Professional services	1,000	603
406 Outside services	3,688	21,210
408 Advertising	7,133	9,575
409 Outside repairs	2,095	1,625
411 Attorney General	0	16,262
412 Auditor Reimbursement	0	54,494
414 Reimbursements to other agencies	9,191	73,190
416 ITD reimbursement	23,617	62,516

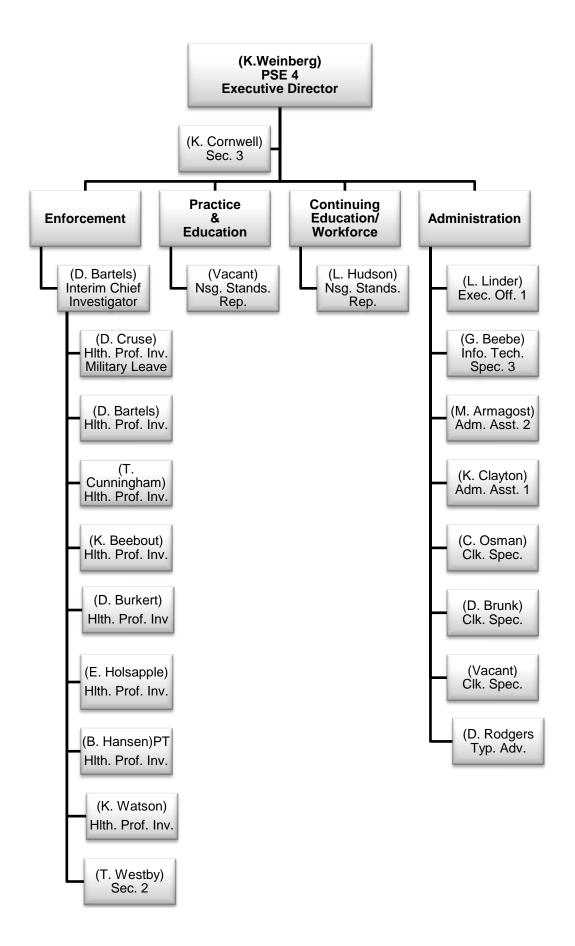
Section 7--Financial Report (cont.)

418 IT Outside Services	63,203	73,190
432 Gov Transfer Attorney General (new)	61,229	62,516
433 Gov Transfer Auditor of State (new)	491	418
434 Gov Transfer Other Agencies (new)	5,374	4,693
503 Equipment non-inventory	10,109	2,036
510 IT Equipment & Software	55,283	26,859
602 Other (credit card processing)	(7,436)	14,580
705 Refunds	1,269	1,728
Total	\$2,145,271	\$2,230,519

The Negative number in the above table indicates the convenience fees collected and deposited to reimburse expenditures that were in excess of the expenditures.

#### **Appropriation**

The Board's expense budget for FY '13 was based on its revenue, that is, no funds were appropriated to the Board by the Legislature. The Board of Nursing's FY '13 budget, both on the revenue and expenditure side, was \$3,330,000. On the revenue side, the Board exceeded its anticipated revenue by \$394,421 in new revenue. On the expenditure side, the Board spent \$2,230,718, which was \$1,099,282 less than budgeted. Both of these amounts carried forward to FY '14, for a total rollover of \$1,493,703.



### Appendix A

### MEMBERS OF THE IOWA BOARD OF NURSING

### MAY 1, 2012 - APRIL 30, 2013

Connie Boyd, MSN, RN Fort Dodge, IA (Nursing Education)	Term Ends 2015
Gwen Suntken, MS, RN Meservey, IA (Nursing Practice)	2014
Debra Larson, LPN Marion, IA (Nursing Practice)	2014
LeRoy Strohman, D.D.S. Algona, IA (Consumer)	2014
Jane Hasek, Ed.D, RN Chairperson Reinbeck, IA (Nursing Education)	2013
Mark Hilliard, MSN, ARNP Vice Chairperson Johnston, IA (Nursing Practice)	2013
Clyde Bradley Clinton, IA (Consumer)	2013
James A. Seymour Woodbine, IA (Consumer)	2013

07/01/2013 <b>OW</b> 8	Board of Nu	rsing	KEY  Top Left #  RN ALL ACTIVE
Lyon         Osceola         Dickinson         Emmet           226         69         74         27         289         51         131         42           0         0         0         0         0         0         0	Winnebago   Worth   124 34 85 3   Kossuth 0 0 0 0		Top Right # LPN ALL ACTIVE  Winneshiek Allamakee 309 81 226 82 Bottom Left#
Sioux         O'Brien         Clay         Palo Alto           528         163         198         69         270         58         154         58           0         0         0         0         0         0         0         0	186 61 <b>Hancock Cerro Go</b> 158 56 700 1	rdo 79 0 206 80 192 70 0 0 0 0	0 0 0 Bottom Right#
Plymouth 414 84 183 70 215 49 97 30 0 0 0 0 0 0	163     29     215     48     139     4       0     0     0     0     0	4 233 120 356 129 0 0 0	237   106   233   60
Monona   Crawford   Calhoui   Calh		98 0 0 0 0 0 0	283 123 246 68 1,529 309 0 0 0 0 0 0  enton Linn Jones Jackson 230 67 251 62
	88 40 416 107 909 177 0 0 0 0 0 0	463 250 185 123 364 0 0 0 0 0	130 2,961 615 0 0 Clinton 0 0 0 Cedar 304 72 0 0 Scott
234 80 209 81 82 52 154 0 0 0 0 0 0 0 0 0 0 0 0 0 0 0 0 0 0 0	34 946 144 5,899 892 0 0 0 0 0 0 0 0 0 0 0 0 0 0 0 0 0 0 0	127	0 0 0 Muscatine 2,224 305 0 0 0 0 0 0 0 0 0 0 0 0 0 0 0 0 0 0
Nills   Montgomery   Adams   77   29	Union         Clarke         Lucas           174         99         100         50         97         48	0 0 0 0 0 Monroe Wapello J	0 0 0 116 40 0 0 4,634 515  efferson
Fremont Page Taylor	0 0 0 0 0 0  Ringgold Decatur Wayne	0 0 0 0 0  Appanoose Davis V	0 0 320 65 644 192 0 0 0 0
95 49	80 35 95 51 97 45 0 0 0 0 0 0 0		6 34 Lee 7 7 9 9 9 9 9 9 9 9 9 9 9 9 9 9 9 9 9

**Iowa Board of Nursing KEY** 07/01/2013 Top Left # RN Permanent ACTIVE ENTRY LEVEL EDUCATION DIPLOMA Top Right # RN Permanent ACTIVE ENTRY LEVEL Winnebago Worth Mitchell Winneshiek EDUCATION ASSOCIATE DEGREE Dickinson Howard **Allamakee** Lyon Osceola **Emmet** 34 190 16 150 Bottom Left# Kossuth RN Permanent ACTIVE ENTRY LEVEL **EDUCATION BACCALAUREATE** 52 4 DEGREE O'Brien Palo Alto Sioux Clay 23 126 Hancock Cerro Gordo Floyd Chickasaw Bottom Right# **Fayette** Clayton RN Permanent ACTIVE ENTRY LEVEL EDUCATION MASTERS DEGREE Bremer Wright **Plymouth** Cherokee Buena Vista Pocahontas Humboldt Franklin **Butler Black Hawk Buchanan Delaware** Dubuque<sup>∟</sup> Woodbury lda Sac Calhoun Webster Hamilton Hardin Grundy Jackson Jones Tama Benton Linn Monona Crawford Carroll Greene Boone Story Marshall 1,327 Clinton 1,170 Cedar Harrison Shelby Audubon Guthrie **Dallas** Polk Poweshiek Iowa **Johnson** Scott . Jasper 233 388 1,330 2,617 330 1,222 Muscatine 313 8 1,875 61 1,648 631 28 Washington Cass Madison Warren Keokuk **Pottawattamie** Adair Marion Mahaska Out of State Louisa 2,416 Mills Adams Union Clarke Monroe Wapello **Jefferson** Montgomery Lucas 1,395 Henry **Des Moines** Ringgold **Appanoose** Van Buren Fremont Page Taylor Decatur Wavne Davis Lee 

## Iowa Board of Nursing

## Active RN's By Highest Degree as of 7/1/13 Appendix D

	Appendix D												
	Associate Degree Non- Nursing	Associate Degree Nursing	Baccalaureate Degree Non-Nursing	Baccalaureate Degree Nursing	Diploma Nursing	Doctoral Degree Non- Nursing	Doctoral Degree Nursing (PHD)	Doctoral Degree Nursing Other	Doctoral Degree Nursing Practice (DPN)	Masters Degree Non- Nursing	Masters Degree Nursing	Vocational Practical Certificate Nursing	Total
Adair	0	42	2	23	12	0	0	0	0	0	0	0	79
Adams	0	45	3	20	5	0	0	0	0	0	0	0	73
Allamakee	0	127	13	55	13	2	0	0	0	1	3	0	214
Appanoose	0	123	16	18	12	1	0	0	0	0	2	0	172
Audubon	0	41	4	20	12	1	0	0	0	1	0	0	79
Benton	0	159	14	130	40	0	0	0	0	0	4	0	347
Black Hawk	2	628	93	453	243	4	0	6	0	6	26	0	1,461
Boone	0	228	27	79	52	1	0	2	0	3	4	0	396
Bremer	0	142	25	99	51	1	0	0	0	2	4	0	324
Buchanan	0	139	8	62	44	3	0	3	1	0	4	0	264
Buena Vista	0	118	9	44	30	1	0	0	0	1	1	0	204
Butler	0	116	10	61	24	0	0	0	0	1	5	0	217
Calhoun	1	126	7	26	16	0	0	0	0	2	2	0	180
Carroll	0	196	12	64	44	1	1	0	0	0	4	0	322
Cass	0	103	7	36	23	1	0	0	0	0	0	0	170
Cedar	0	134	10	104	32	0	0	1	0	1	6	0	288
Cerro Gordo	0	395	31	153	51	1	1	1	0	2	8	0	643
Cherokee	1	94	6	34	29	0	0	0	0	2	2	0	168
Chickasaw	0	99	7	53	18	1	0	0	0	0	4	0	182
Clarke	0	59	6	16	12	0	0	0	0	1	1	0	95
Clay	0	149	13	59	28	0	0	0	0	2	1	0	252
Clayton	0	121	5	60	30	0	0	0	0	1	1	0	218
Clinton	0	404	28	124	42	3	0	0	0	4	6	0	611
Crawford	0	74	8	36	22	0	0	0	0	0	0	0	140
Dallas	0	307	93	295	156	5	0	0	0	6	11	0	873
Davis	0	88	4	29	8	0	0	1	0	1	3	0	134
Decatur	0	48	5	22	12	1	0	0	0	0	2	0	90
Delaware	1	120	6	75	27	1	0	0	0	1	3	0	234
Des Moines	0	406	23	137	44	1	0	0	0	2	3	0	616
Dickinson	0	156	18	65	28	0	1	0	0	2	3	0	273
Dubuque	2	586	74	518	184	6	1	2	0	4	25	0	1,402
Emmet	0	90	4	14	17	0	0	0	0	1	0	0	126
Fayette	0	147	11	41	18	1	0	0	0	0	0	0	218
Floyd	0	119	9	52	11	0	0	0	0	0	2	0	193
Franklin	0	83	8	25	19	0	0	0	0	0	1	0	136
Fremont	0	50	3	21	14	0	0	1	0	0	2	0	91

		1	1	1		I		I		1	I		
	Associate Degree Non- Nursing	Associate Degree Nursing	Baccalaureate Degree Non-Nursing	Baccalaureate Degree Nursing	Diploma Nursing	Doctoral Degree Non- Nursing	Doctoral Degree Nursing (PHD)	Doctoral Degree Nursing Other	Doctoral Degree Nursing Practice (DPN)	Masters Degree Non- Nursing	Masters Degree Nursing	Vocational Practical Certificate Nursing	Total
Greene	0	81	7	26	19	0	0	0	0	0	0	0	133
Grundy	0	98	9	47	30	0	0	0	0	0	2	0	186
Guthrie	0	72	16	31	26	1	0	0	0	0	0	0	146
Hamilton	0	157	19	31	14	1	0	0	0	1	5	0	228
Hancock	0	93	5	32	8	0	0	0	0	2	1	0	141
Hardin	0	148	9	35	33	0	0	1	0	4	1	0	231
Harrison	0	87	8	85	35	0	0	0	1	0	4	0	220
Henry	0	144	10	108	18	1	0	0	0	3	2	0	286
Howard	0	85	8	23	4	1	0	0	0	0	1	0	122
Humboldt	0	113	8	23	10	0	0	0	0	1	1	0	156
lda	0	43	5	25	16	0	0	0	0	0	1	0	90
Iowa	0	155	13	87	29	0	0	0	0	0	4	0	288
Jackson	0	138	6	68	17	0	0	0	0	1	3	0	233
Jasper	0	206	29	110	59	2	0	1	0	5	8	0	420
Jefferson	0	97	7	34	10	0	0	0	0	1	1	0	150
Johnson	0	724	142	1,362	165	45	6	32	3	21	77	0	2,577
Jones	0	113	7	62	33	0	0	0	0	0	4	1	220
Keokuk	0	113	9	31	7	0	0	0	0	1	2	0	163
Kossuth	0	110	7	35	21	0	0	0	0	1	1	0	175
Lee	0	280	23	96	29	1	0	0	0	1	4	0	434
Linn	1	1,123	149	1,074	272	9	0	7	1	15	51	0	2,702
Louisa	0	75	3	23	6	0	0	0	0	0	1	0	108
Lucas	0	66	1	18	9	0	0	0	0	0	0	0	94
Lyon	0	120	10	55	29	0	0	0	0	0	1	0	215
Madison	0	96	16	47	46	0	0	0	0	0	3	0	208
Mahaska	0	164	15	55	29	0	0	0	0	0	2	0	265
Marion	1	219	35	133	78	1	0	0	1	3	5	0	476
Marshall	0	234	19	93	78	2	0	1	0	1	7	0	435
Mills	0	90	10	76	43	2	0	0	0	2	0	0	223
Mitchell	0	69	7	33	18	1	0	1	0	1	4	0	134
Monona	0	73	6	31	23	0	0	0	0	1	3	0	137
Monroe	0	91	5	15	8	0	0	0	0	1	5	0	125
Montgomery	0	123	5	26	27	0	0	0	0	2	1	0	184
Muscatine	0	207	14	104	35	1	0	1	0	0	9	0	371
O'Brien	0	98	7	56	26	0	0	0	0	1	2	0	190
Osceola	0	45	1	15	6	0	0	1	0	1	1	0	70
Page	1	152	14	35	15	1	0	0	0	1	2	0	221
Palo Alto	1	88	8	33	12	0	0	0	0	1	0	1	144
Plymouth	0	179	26	112	61	1	0	0	1	2	3	0	385
Pocahontas	0	64	2	19	7	0	0	0	1	0	0	0	93
Polk	4	2,083	496	1,759	839	35	0	4	6	55	104	0	5,385
Pottawattamie	3	432	74	371	215	4	1	5	1	8	18	2	1,134

	Associate Degree Non- Nursing	Associate Degree Nursing	Baccalaureate Degree Non-Nursing	Baccalaureate Degree Nursing	Diploma Nursing	Doctoral Degree Non- Nursing	Doctoral Degree Nursing (PHD)	Doctoral Degree Nursing Other	Doctoral Degree Nursing Practice (DPN)	Masters Degree Non- Nursing	Masters Degree Nursing	Vocational Practical Certificate Nursing	Total
Poweshiek		106	13	38		0	0		1	0	3	0	197
Ringgold	0	47	4	13	36	1	0	0	0	0	0	0	75
Sac	0	94	6	36	10	1	0	0	0	1	2	0	166
Scott	0	1,008	174	579	26	13	2	0	1	12	34	0	2,012
Shelby	1	80	11	54	179	0	0	9	0	0	0	0	195
Sioux	0	253	16	134	50	1	0	0	1	0	4	1	498
Story	0	375	87	238	87	2	0	1	1	9	6	1	829
Tama	1	87	8	43	109	0	0	0	0	0	1	0	177
Taylor	0	54	6	13	37	0	0	1	0	0	2	0	83
Union	0	95	14	23	8	2	0	0	0	0	1	0	164
Van Buren	1	65	3	17	28	0	0	0	0	0	1	0	90
Wapello	0	316	21	68	4	1	0	0	0	1	7	1	435
Warren	0	263	50	187	18	4	0	2	0	3	7	0	639
Washington	0	166	16	111	123	0	1	2	0	1	4	0	333
Wayne	0	71	2	8	33	0	0	1	0	0	0	0	91
Webster	0	470	23	80	10	0	1	0	0	2	5	0	614
Winnebago	1	69	3	40	32	0	0	0	0	0	0	0	118
Winneshiek	0	155	15	73	6	3	0	0	0	1	3	0	273
Woodbury	0	680	68	379	21	3	2	2	0	15	24	0	1,396
Worth	1	49	2	24	222	0	0	2	0	0	0	0	81
Wright	0	151	4	25	6	0	0	0	0	1	4	0	205
Total	23	19,664	2,438	11,840	4,953	176	17	91	20	230	595	7	40,054

07/01/2013 lowa Board of Nursing KEY Top Left # ARNP ALL ACTIVE								
				Top Right #				
Lyon         Osceola         Dickinson         Emmet           6         0         2         0         15         0         2         0           0         0         0         0         0         0         0         0	Winnebago         V           4         0         3           Kossuth         0         0         0		0 21 0 7 0 0 0 0	Bottom Left#				
Sioux   O'Brien   Clay   Palo Alto   21 0   5 0   16 0   5 0   0 0   0 0   0 0   0   0   0	8 0 <b>Hancock Cer</b> 5 0 29 0 0 0	1 9 0 1 4	Saw 0 0 0  Fayette Clayton	Bottom Right#				
Plymouth   Cherokee   Buena Vista   Pocahonta	S         Humboldt         Wright         Figure 1           5         0         9         0         2           0         0         0         0         0	1 1 0	er         9         0         11         0           0         0         0         0         0	**************************************				
] ]	0 24 0 7 0	Hardin Grundy 5 0 7 0 77 5 0 0 0 0	Hawk         Buchanan         Delaware           0         17         0         7         0           0         0         0         0         0	<b>Dubuque</b> 84 0 0 0				
0 0   0 0 0 0 0   0   0   0   0     0	Greene         Boone         Story           5         0         0         0         0           0         0         0         0         0         0	Tama  O 24 0 6 0  O 0 0 0 0	Benton         Linn         4           7         0         149         0         0           0         0         0         0         0	Jackson 0 8 0 0 Clinton				
Harrison   Shelby   Audubon   Gu   5   5   0   0   0   0   0   0   0   0	thrie Dallas Polk 0 39 0 286 0 0 0 0 0 0	Jasper         Poweshiek           20         0         6         0           0         0         0         0	lowa   Johnson   6   0	0 Scott 0 Scott 0 0 0 0 0 0 0 0 0 0 0 0 0 0 0 0 0 0				
Pottawattamie   Cass	Adair         Madison         Warren           0         10         0         38         0           0         0         0         0         0	29 0 12 0	Keokuk         Washington           5         0           13         0           Country         0	0 Out of State 0 0 648 0				
Mills   Montgomery   Adams	Union         Clarke         Lu           4         0         3         0         3           0         0         0         0         0	ucas         Monroe         Wapello           0         8         0         16         0           0         0         0         0         0	Jefferson         Henry         De           11         0         5         0         1	9 0 0 0				
Fremont Page Taylor  4 0 8 0 2 0 0 0 0 0	Ringgold         Decatur         Was           3         0         4         0         4           0         0         0         0         0	Appanoose         Davis           0         11         0         11         0           0         0         0         0         0	Van Buren  6 0 Lee 0 0 22 0	٠				
1	1 1							

07/01/2013 lowa Board of Nursing KEY Top Left # RN ALL INACTIVE								
Lyon         Osceola         Dickinson         Emmet           75         128         40         65         150         243         95         149           0         0         0         0         0         0         0	Winnebago         Wor           97         80         58           0         0         0	h         Mitchell         Howard         Winne           59         108         106         104         128         164           0         0         0         0         0         0	263 102 203 Bottom Left#					
Sioux   O'Brien   Clay   Palo Alto	128 169	385	0 0 Bottom Right#					
228 258 136 176 160 138 84 92   0 0 0 0 0 0 0 0 0 0 0 0 0 0 0 0 0 0	81 101 95 102 61 0 0 0 0 0	93	nanan Delaware Dubuque					
0 0 0 0 0 0 0 0 Monona Crawford Carroll	19     408     347     144     119     171       0     0     0     0     0     0       Greene     Boone     Story       14     95     174     264     748     520       0     0     0     0     0	223         84         138         902         1,266         132           0         0         0         0         0         0           Marshall           361         493         88         171         95         230           0         0         0         0         0         0	0 0 0 0 0 0   Jackson   95   158   156   151					
Harrison Shelby Audubon Gu 94 161 90 166 49 64 83 0 0 0 0 0	thrie Dallas Polk 96 260 359 3,300 2,533 0 0 0 0	Jasper         Poweshiek         Iowa           187         284         126         148         121         208           0         0         0         0         0	Johnson 2,175 1,226 0 0 Scott 0 0 0 Scott 0 0 0 0 0 0 0 0 0 0 0 0 0 0 0 0 0 0					
Pottawattamie Cass 641 696 101 173 39 0 0 0 0 0	Adair         Madison         Warren           84         66         121         192         272           0         0         0         0         0	215 313 124 235 98 173 2	Ashington 06 218					
Mills         Montgomery         Adams           94         139         85         184         40         82           0         0         0         0         0         0	Union         Clarke         Lucas           87         201         35         90         41         1           0         0         0         0         0	01 53 137 323 579 173 1	On   Henry   Des Moines   0 0 0   0   0   0   0   0   0   0					
Fremont Page Taylor  61 106 126 278 38 128 0 0 0 0 0 0	l l	03 78 231 80 148 64 9	en					