## IOWA DEPARTMENT OF TRANSPORTATION

# PERFORMANCE REPORT

Performance Results Achieved for Fiscal Year 2009

## **TABLE OF CONTENTS**

SECTION	PAGE
INTRODUCTION	. 1
AGENCY OVERVIEW	. 3
PERFORMANCE PLAN RESULTS	. 6
Core Function - Enforcement and Investigation	6
Core Function - Regulation and Compliance	. 7
Core Function - Resource Management	. 8
Core Function - Transportation Systems SPA - Highway Management SPA - Modal/Planning Functions Management	. 10
RESOURCE REALLOCATIONS	. 16
AGENCY CONTACTS	. 16
PERFORMANCE PLAN RESULTS	1-A

#### INTRODUCTION

**Purpose:** I am pleased to present the lowa Department of Transportation's (DOT) performance report for fiscal year 2009. This report summarizes the performance of the DOT in carrying out its responsibilities of providing and preserving an adequate, safe, efficient multi-modal transportation system.

**Scope:** This report presents an overview of the department and a summary of progress on the performance plan results.

# SUMMARY – Core Function and Key Agency Services, Products and Activities

The DOT monitors performance of five core functions, under which are eight services, products and activities (SPAs). In all, 56 measures are used to monitor the core functions and SPAs in the DOT's performance plan. (See Iowa DOT Performance Report – FY2009, pages 1A-9A.)

Overall, DOT's performance was good in fiscal year 2009. Of the 56 measures in the DOT's performance plan, 43 measures (77%) met or exceeded their targets. Of the 13 measures falling short, ten were within four percent of their target. This means 95 percent of DOT measures met or exceeded 96 percent of their preset target.

Performance measures monitoring the core functions of Physical Asset Management and Resource Management showed the DOT did a good job managing resources. A total of 11 of the 14 (79%) core function and SPA measures met or exceeded their

#### **DOT Performance Plan – Targets Met**

Cara Function	" (	<b>-</b> .
Core Function	# of	Targets
SPA	Measures	Met
Enforcement &	0	4
Investigation	2	1
Motor Vehicle	5	5
Enforcement	5	5
Physical Asset	2	2
Management	۷	2
Vertical/Fixed Asset	3	2
Management	3	2
Regulation and		
Compliance	-	-
Driver Services	5	4
Resource Management	4	3
Information Technology	3	2
Financial/Human	2	2
Resource Mgt	2	2
Transportation Systems	1	0
Highway Management	14	10
Modal/Planning Functions	15	12
Management	15	12
Totals	56	43

predetermined targets. Two of the three measures falling short were within four percent of its target.

Core function and SPA measures within the Transportation Systems core function indicated good performance. A total of 22 of the 30 (73%) core function and SPA measures met or exceeded their predetermined targets. Overall, six of the eight measures falling short were within four percent of their target.

Performance measures monitoring the core functions of Enforcement and Investigation and Regulation and Compliance showed the DOT performed well. A total of 10 of the 12 (83%) core function and SPA measures met or exceeded their predetermined targets. Both of the measures falling short were within four percent of their target.

The DOT oversees one of the state's largest assets, lowa's multi-modal transportation system. This system provides the means to deliver goods, provide services, supply health care, support and grow the economy, and connect with family and friends. I am pleased to report on our performance.

Sincerely,

Nancy J. Richardson, Director lowa Department of Transportation

Typichandre

### **AGENCY OVERVIEW**

The DOT's purpose is "to deliver transportation services to lowans." We achieve this by effectively implementing our vision, mission and values, as well as through the use of well-designed strategic and performance plans.

**Vision:** DOT's vision is "Making a difference in the lives of lowans through stewardship, service and innovation."

**Mission:** DOT's mission statement reflects these responsibilities: "The lowa Department of Transportation advocates and delivers transportation services that support the economic, environmental and social vitality of lowa."

**Guiding Principles:** The DOT holds the following principles as critical to successfully fulfilling our mission and achieving our vision:

- Integrity Our dealings with each other, and our partners and customers are conducted to the highest ethical standard.
- Transparency Our decisions, actions and processes are open, accessible and understandable – both internally and externally.
- Outstanding Service We provide excellent service by: 1) continually developing our skills, tools and expertise; 2) forming internal and external partnerships; 3) finding innovative methods of doing this better; and 4) adapting rapidly to opportunities and challenges.
- Quality Work Culture Our employees are safe, respected and treated equitably; diversity is promoted to enrich and strengthen the workforce; and employees are given opportunities for personal and professional growth.

**Core Functions:** In FY 2008, the DOT's Performance Plan consisted of the following core functions

- Transportation Systems;
- Enforcement and Investigation;
- Regulation and Compliance;
- Physical Asset Management; and
- Resource Management.

## Key services, products and/or activities:

The department has seven key services, products and activities aligned under two categories: line of business and support.

Line of business key services, products and activities include:

- Motor Vehicle Enforcement: Enforce commercial vehicle laws and investigate motor vehicle law violations.
- Driver Services: License, register and permit all users of the highway system.
- Highway Management: Develop, design, construct and maintain state roadways and bridges.
- Modal/Planning Functions
   Management: Administer modal (air,
   rail, transit, water and
   bicycle/pedestrian) transportation
   programs.

Support key services, products and activities include:

- Vertical/Fixed Asset Management: Provide management of department facilities.
- Information Technology: Provide automation support, application development, and

radio/data/telephone infrastructures in support of transportation activities.

 Financial/Human Resource Management: Provide financial and human resource services.

Agency customers and stakeholders:

The DOT's key customer groups and stakeholders are the residents of lowa, business owners, local governments, other jurisdictions, commercial carriers and the traveling public. All customer groups desire a safe, reliable, accessible and economical transportation system, and easy and speedy transportation service delivery.

The DOT is responsible for providing and preserving an adequate, safe and efficient multi-modal transportation system.

The DOT's main services include:

- oversight of highway, aviation, rail, water, bicycle/pedestrian and public transit services and programs;
- motor vehicle driver licensing;
- enforcement of commercial vehicle laws and rules:
- interstate credentialing for commercial carriers; and
- providing transportation expertise to other jurisdictions.

The DOT's main product is the state's transportation system consisting of state and interstate roadways, bridges and interchanges.

The main product and services are primarily developed, designed and managed by in-house resources. However, contracting for services and multi-jurisdictional partnering play an important role in the actual provision of DOT products and services to lowans and the traveling public. Delivery mechanisms used by the DOT include: direct staff interaction; contractors and consultants; and partnerships with others, including trade organizations, local jurisdictions, and other state and federal agencies.

# Delivery mechanisms used to provide services and products to customers:

The department uses several avenues to deliver services and products to customers and stakeholders. The department has employees across the state, organized into six districts. Each district office is staffed to communicate with and provide direct services and products to local customers and stakeholders.

Public relations and responding to citizen and stakeholder questions and concerns is an important service provided by the DOT to the citizens of lowa. Department staff are fully engaged in meeting and working with the public. This is accomplished by:

- participating in metropolitan planning organizations, regional planning affiliations, and city and county government associations;
- participating in numerous advisory councils; and
- Transportation Commission's tours/public input meetings that are held throughout the state each year.

The department continues to automate its services by including more on-line access to forms, applications and information. Customers and stakeholders can access these forms, applications and information via the department Web site www.iowadot.gov.

**Organizational Structure:** The DOT is organized into five divisions:

- Highway Division
- Information and Technology Division
- Motor Vehicle Division
- Operations and Finance Division
- Planning, Programming and Modal Division

Also included in the organizational structure, with a non-supervisory reporting relationship to the DOT director, is the General Counsel who is an employee of the State Attorney General's Office. A seven-member Transportation Commission, appointed by the Governor, approves the Iowa Transportation Improvement Program and makes general transportation investment decisions for the DOT, but has no oversight or authority on day-today operations. The DOT Director reports directly to the Governor. The DOT lines of authority and reporting flow from the Governor to the DOT Director to DOT division directors to managers/supervisors to DOT employees.

Under both centralized and district management, DOT functions associated with highway planning, development, construction and maintenance are organized into districts across the state. This structure allows for more immediate and tailored response to operational issues and customer needs at a regional level while maintaining a departmental focus.

Number of staff: At the end of FY 2009 there are 3,043 permanent employees at the DOT. Of that number, 262 are supervisory positions; 240 are non-supervisory and non-contract covered; and 2,541 are contract-covered positions. DOT also employed 137 non-supervisory and non-contract covered temporary employees.

**Locations:** Department employees report to work in about 175 locations in all 99 lowa counties.

**Budget:** The department's budget dollars are provided by two funding streams: the Road Use Tax Fund (14% of budget) and the Primary Road Fund (86% of budget).

#### PERFORMANCE PLAN RESULTS

#### **CORE FUNCTION**

Name: Enforcement and Investigation

**Description:** Enhance the safety and well-being of the public through the enforcement of state and federal laws

Why we are doing this: To reduce the number and severity of commercial vehicle crashes.

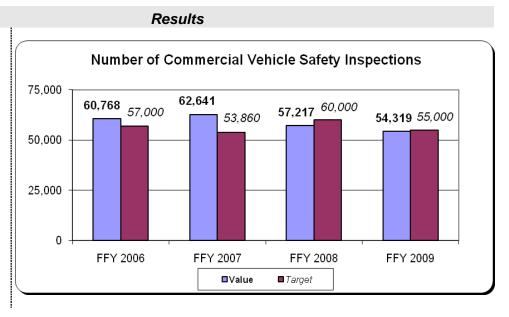
What we're doing to achieve results: Concentrate CMV enforcement efforts on vehicle safety and driver deficiencies to remove unsafe commercial vehicles and unqualified or impaired drivers from operating on our roadways.

#### Performance Measure:

Number of commercial vehicle safety inspections.

#### Performance Target:

The current performance target is 55,000.



**What was achieved:** The department did not meet its performance target. A total of 54,319 commercial vehicles and drivers were inspected by enforcement officers at fixed-site weigh stations and while on roving patrol. This number of inspections represents reaching 98.8 percent of the department's preset target of 55,000.

**Data Sources:** Officer daily reports and inspection documents

**Resources:** Funding source - Road Use Tax Fund

#### CORE FUNCTION

Name: Regulation and Compliance

#### SERVICES/PRODUCTS/ACTIVITIES

Name: Driver Services

**Description:** Annual number of Graduated Drivers License/Older Driver classes

Why we are doing this: These classes represent a significant public outreach program to the two highest risk groups of drivers in the state.

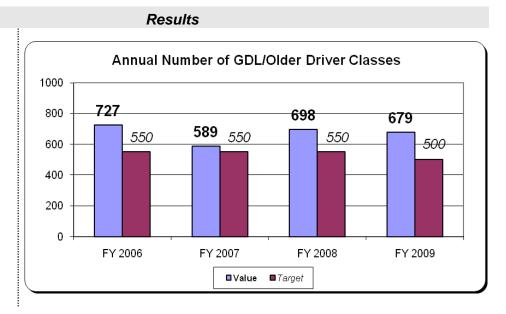
What we're doing to achieve results: We have trained all of our examining staff and supervisors to conduct these presentations and continue their training on effective public speaking.

#### Performance Measure:

Annual number of GDL/older driver classes.

#### Performance Target:

The current performance target is 550.



**What was achieved:** We exceeded our performance target. Driver Services sustained it's commitment to cordial and informal presentations of driver licensing and safe driving information to these two high risk driver groups. Our examining staff also benefit from these casual interactions, developing increased understanding and empathy for stress and fear that can be associated with the driver licensing process.

Data Sources: Motor Vehicle Division records

Resources: Funding source - Road Use Tax Fund

#### **CORE FUNCTION**

Name: Resource Management

**Description:** Support the regular and comprehensive evaluation of the department's workforce.

Why we are doing this: DOT is committed to maintaining this important connection between supervisors and employees.

What we're doing to achieve results: The department is working with supervisors and managers to ensure they have the training and resources to be successful in this effort.

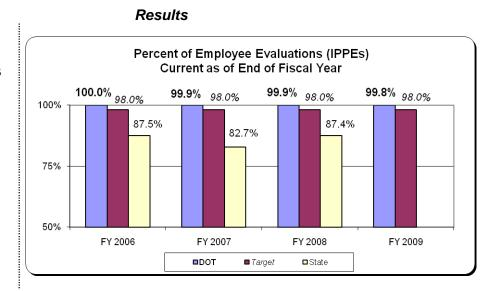
#### Performance Measure:

Percent of IPPEs current as of June 30, 2008.

#### Performance Target:

The current performance target is 98 percent.

NOTE: State IPPE rate was not available.



What was achieved: The department exceeded its performance target of 98 percent.

**Data Sources:** Operations and Finance Division records

Resources: Funding sources - Road Use Tax Fund and Primary Road Fund

#### **CORE FUNCTION**

Name: Transportation Systems

**Description:** Build and maintain the state highway system to ensure public safety and to meet the various needs of lowans. This includes the following key activities: highway maintenance, construction, planning, design and research. The department also has administrative oversight of rail, water, transit, and air transportation systems.

Why we are doing this: Transportation systems are the key element of the department's mission to "advocate and deliver transportation services that support the economic, environmental and social vitality of lowa."

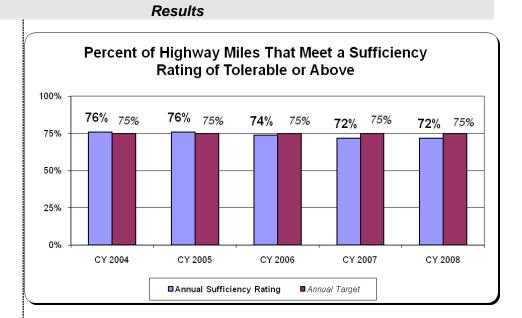
What we're doing to achieve results: The department continually monitors multiple performance measures to assure that lowans are provided a safe and efficient multi-modal transportation system. By monitoring these measures the department can shift emphasis as needed to meet goals and objectives.

#### Performance Measure:

Percent of highway miles that meet or exceed a sufficiency rating of tolerable or above.

#### Performance Target:

The current performance target is 75 percent.



What was achieved: We did not meet our performance target. Seventy-two percent of highways meet or exceed a sufficiency rating of tolerable or above. The decrease in conditions over the last four years is a result of flattening revenue, increased demand, an aging system, and increasing construction costs. The DOT and Transportation Commission have placed an emphasis on stewardship investments to maintain system condition but this alone cannot result in improved system condition without significant increases in roadway improvement investments.

**Data Sources:** Department records of traffic, crashes, pavement condition, and pavement geometrics

Resources: Funding sources - Road Use Tax Fund and Primary Road Fund

Name: Highway Management

Description: Develop, design, construct, and maintain state roadways and bridges

Why we are doing this: These measures assure the department and lowans of the care and effective response we give to the highway system.

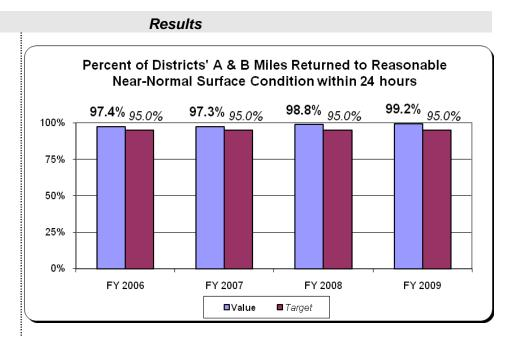
What we're doing to achieve results: In addition to establishing effective schedules and maintaining a very qualified staff, the Highway Division uses several reporting mechanisms to measure performance.

#### Performance Measure:

The overall annual percent of all districts' A and B highway miles returned to a reasonable, near-normal surface condition within 24 hours from the end of a winter storm.

#### Performance Target:

The current performance target is 95 percent.



What was achieved: The department exceeded its performance target in returning approximately 15,000 lane miles of A-B level roadways to a reasonable, near-normal condition within 24 hours of the end of the storm for all storms during the winter reporting period.

**Data Sources:** Highway division records collected from each state maintenance garage through an online daily report and analyzed centrally for compilation of statewide status

Name: Highway Management

Description: Develop, design, construct, and maintain state roadways and bridges

Why we are doing this: These measures assure the department and lowans of the care and effective response we give to the highway system.

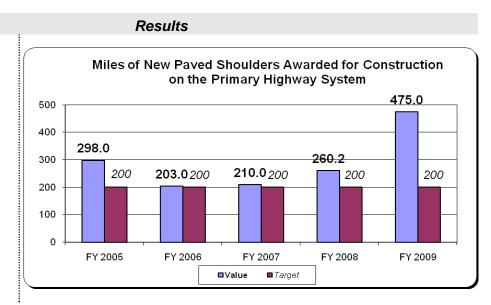
What we're doing to achieve results: Focus will be on construction and rehabilitation projects awarded for work on heavily used portions of the primary highway system.

#### Performance Measure:

Shoulder miles of new paved shoulders awarded for construction on the primary highway system.

#### Performance Target:

The current performance target is 200 miles.



What was achieved: The department exceeded its performance target by 138 percent.

**Data Sources:** Data source: Dept. of Transportation, Office of Traffic & Safety, Highway Division - Engineering Bureau

Name: Highway Management

Description: Develop, design, construct, and maintain state roadways and bridges

Why we are doing this: These measures assure the department and all lowans of the care and effective response we give to the highway system.

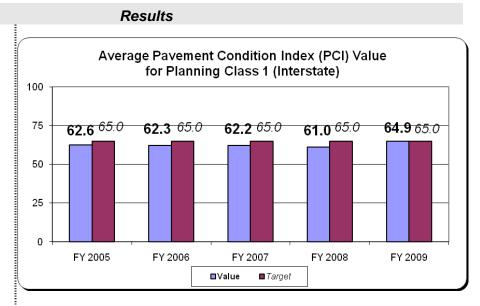
What we're doing to achieve results: In addition to establishing effective schedules and maintaining a very qualified staff, the Highway Division uses several reporting mechanisms to measure our performance.

#### Performance Measure:

Average Pavement Condition Index (PCI) value for Planning Class 1 (interstate).

#### Performance Target:

The current performance target is 65.



What was achieved: Results indicate the department met its performance target.

Data Sources: Highway Division records

Name: Highway Management

Description: Develop, design, construct, and maintain state roadways and bridges

Why we are doing this: These measures assure the department and all lowans of the care and effective response we give to the highway system.

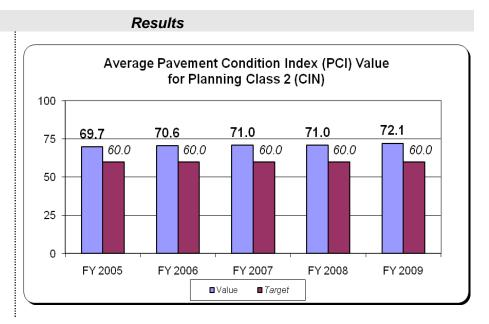
What we're doing to achieve results: In addition to establishing effective schedules and maintaining a very qualified staff, the Highway Division uses several reporting mechanisms to measure our performance.

#### Performance Measure:

Average Pavement Condition Index (PCI) value for Planning Class 2 (Commercial Industrial Network).

#### Performance Target:

The current performance target is 60.



What was achieved: The department exceeded its performance target by 20.2 percent.

Data Sources: Highway Division records

Name: Modal/Planning Functions Management

**Description:** Manage transportation grant programs and develop long-range plans and five-year transportation improvement programs.

Why we are doing this: The purpose of this SPA is to assure the citizens of lowa have adequate access to a high-quality multi-modal transportation system.

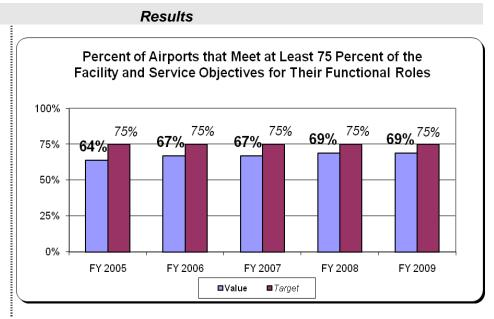
What we're doing to achieve results: The Planning, Programming and Modal Division continually monitors the performance of the multi-modal transportation system and the level of access the citizens of lowa have to these systems. Part of that monitoring system is a feedback process to identify areas that require additional emphasis.

#### Performance Measure:

Percent of airports that meet at least 75 percent of the facility and service objectives for their functional role.

#### Performance Target:

The current performance target is 75 percent.



**What was achieved:** While the target has not yet been met, slow progress is being made. The facility and service objectives were finalized in 2005 for five functional roles as part of the revised long-range system plan update. Airports, the Department, and FAA are using the new objectives as a guide when recommending and/or making programming decisions.

**Data Sources:** Department records and airport surveys.

**Resources:** Funding sources – Federal Aviation Administration, State Airport Improvement Program, General Aviation Vertical Infrastructure Program, Commercial Service Vertical Infrastructure Program, local and private revenue.

Name: Modal/Planning Functions Management

**Description:** Manage transportation grant programs and develop long-range plans and five-year transportation improvement programs.

Why we are doing this: The purpose of this SPA is to assure the citizens of lowa have adequate access to a high-quality multi-modal transportation system.

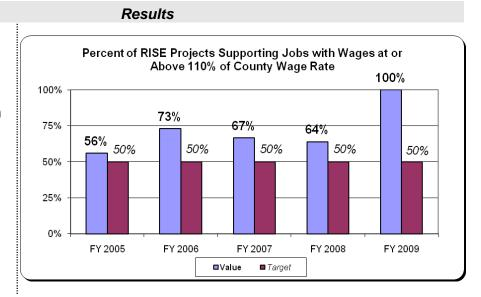
What we're doing to achieve results: The Planning, Programming and Modal Division continually monitors the performance of the multi-modal transportation system and the level of access the citizens of Iowa have to these systems. Part of that monitoring system is a feedback process to identify areas that require additional emphasis.

#### Performance Measure:

Percent of Revitalize Iowa's Sound Economy (RISE) projects that support jobs with wages that meet or exceed 110 percent of the average county wage rate.

#### Performance Target:

The current performance target is 50 percent.



**What was achieved:** The department exceeded its performance target. Of the six (6) RISE projects approved in FY 2009 that support job creation/retention, all supported jobs with wages that meet or exceed 110 percent of the average county wage rate.

**Data Sources:** Department records, applicant information and average county wage rates from the Department of Economic Development.

**Resources:** Funding sources - Road Use Tax Fund (city and county RISE Fund) and local revenue.

### **RESOURCE REALLOCATIONS**

Two reallocations of funding occurred within the DOT in the 2009 state fiscal year. Both the Planning and Modal budget unit (\$800,000) and the Operations budget unit (\$2.5 million) transferred funds to the Highway budget unit. Funds were used to offset increased costs associated with providing weather-related (snow removal & flood recovery) services as well as increased contract administration costs in support of ARRA.

#### **AGENCY CONTACTS**

Copies of Iowa Department of Transportation's Performance Report are available on the DOM Web site at

http://www.dom.state.ia.us/planning\_performance/plans\_reports/reports.html.

Copies of the report can also be obtained by contacting Lee Wilkinson at 515-239-1340.

Iowa Department of Transportation Operations and Finance Division Attn: Lee Wilkinson 800 Lincoln Way Ames, IA 50010

#### Name of Agency: Iowa Department of Transportation

**Agency Mission:** DOT's mission statement reflects these responsibilities: "The Department of Transportation advocates and delivers transportation services that support the economic, environmental and social vitality of Iowa."

Core Function: Enforcement and Investigation

Performance Measure (Outcome)	Performance Target	Performance Actual	Performance Comments & Analysis
1. Number of commercial vehicle safety inspections.	55,000	54,319	What Occurred: We fell short of our performance target. Number of inspections reached 98.8% of target.
			Data Source: Motor Vehicle Officer weekly reports and inspection records
2. Number of fraud investigations conducted.	1,200	2,642	What Occurred: We exceeded our performance target. Motor Vehicle investigators conducted fraud investigations involving motor vehicles and driver licenses.
			Data Source: Investigator Weekly reports and investigative reports

Service, Product or Activity: Motor Vehicle Enforcement

Performance Measure	Performance Target	Performance Actual	Performance Comments & Analysis
Number of Motor Carrier Safety and Hazardous Materials (HM) Regulation training sessions provided.	200	223	What Occurred: We exceeded our performance target. Officers conduct training programs at the request of the trucking industry.  Data Source: Officer weekly reports and Training Given reports
Number of New Entrant Carrier Reviews performed.	700	901	What Occurred: We exceeded our performance target. Motor Carrier Investigators conducted safety audits on new interstate motor carriers within 18 months of startup of business operations.  Data Source: Motor Carrier Investigator weekly reports
3. Number of drivers placed on out- of-service.	5,400	4,884 Less is better	What Occurred: We exceeded our performance target. A reduction in the number of out-of-service drivers in conjunction with achieved inspection number goals indicates improved CMV driver compliance.
Number of commercial vehicles inspected transporting hazardous materials.	3,200	4,006	Data Source: Motor Vehicle Officer weekly reports and inspection reports  What Occurred: We exceeded our performance target. HM Officers inspected vehicles transporting hazardous materials for compliance.  Data Source: Officer weekly and inspection reports
5. Number of fraudulent document detection training seminars provided.	30	32	What Occurred: We exceeded our performance target. Fraud investigators provided training to other law enforcement and government agencies in detecting fraudulent DL / ID and motor vehicle documents. Training was completed for AAMVA requests.
			Data Source: Investigator Weekly reports and Training Given reports

Name of	Agonovi	Iowa F	Jonartmont	of Trai	nsportation
i name or	Auency.	iowa L	Jebartment	orma	isportation

Agency Mission: DOT's mission statement reflects these responsibilities: "The Department of Transportation advocates and delivers transportation services that support the economic, environmental and social vitality of Iowa."

Core Function: Physical Assets Management

Performance Measure (Outcome)	Performance Target	Performance Actual	Performance Comments & Analysis
Percent of life standard reviewed annually.	50%	50%	What Occurred: We met our performance target. Reviewing the equipment life standard assists us with making decisions about timely replacement of the rolling stock.
2. Percent completion of automated inventory.	90%	90%	<b>Data Source</b> : Operations and Finance Division records  What Occurred: We met our performance target. Automating inventory of buildings helps insure all buildings and major building components are accounted for. This data is also used to provide accurate forecasts of maintenance needs.
			Data Source: Operations and Finance Division records

Service, Product or Activity: Vertical Fixed Asset Management

Performance Measure	Performance	Performance	Performance Comments & Analysis
	Target	Actual	
Percent completion of annual	90%	75%	What Occurred: We did not meet our performance target. The target was
maintenance plan.			not met due to budget cutbacks eliminating all non-essential spending.
			Data Source: Operations and Finance Division records
2. Percent completion of capital and special projects.	95%	95%	What Occurred: We met our performance target. Completion of capital and special projects helps insure the department is diligent in completing major projects in a timely manner thus minimizing the impact of inflation on construction costs.
			Data Source: Operations and Finance Division records
3. Percent of light fleet into service	85%	95.9%	What Occurred: We exceeded our performance target. Placing new
within time standard.			vehicles into service efficiently demonstrates effective stewardship of State
			resources.
			Data Source: Operations and Finance Division

#### Name of Agency: Iowa Department of Transportation

**Agency Mission:** DOT's mission statement reflects these responsibilities: "The Department of Transportation advocates and delivers transportation services that support the economic, environmental and social vitality of Iowa."

Core Function: Regulation and Compliance

Performance Measure (Outcome)	Performance Target	Performance Actual	Performance Comments & Analysis

Service, Product or Activity: Driver Services

Service, Product or Activity: Driv		Dorformana	Porformanco Commente & Analysis
Performance Measure	Performance Target	Performance Actual	Performance Comments & Analysis
Annual percentage of officer's crash reports submitted electronically.	75%	80%	What Occurred: We exceeded our performance target. Law enforcement agencies continue to show a high level of interest in and satisfaction with TraCS. We anticipate the percentage of officer reports submitted electronically will continue to grow.  Data Source: Motor Vehicle Division records
2. Annual number of GDL/older driver classes.	500	679	What Occurred: We exceeded our performance target. Driver Services sustained it's commitment to cordial and informal presentations of driver licensing and safe driving information to these two high risk driver groups. Our examining staff also benefit from these casual interactions, developing increased understanding and empathy for stress and fear that can be associated with the driver licensing process.  Data Source: Motor Vehicle Division records
3. Percent of IRP supplements filed electronically.	10%	8.2%	What Occurred: We did not meet our performance target.  Data Source: IRP Data Base
4. Percent of IFTA quarterly reports filed electronically.	27%	33.4%	What Occurred: We exceeded our performance target.  Data Source: IFTA Data Base
5. Percent of oversized permit requests filed electronically.	75%	81.9%	What Occurred: We exceeded our performance target.  Data Source: Permit Data Base

#### Name of Agency: Iowa Department of Transportation

**Agency Mission:** DOT's mission statement reflects these responsibilities: "The Department of Transportation advocates and delivers transportation services that support the economic, environmental and social vitality of lowa."

Core Function: Resource Management

Performance Measure (Outcome)	Performance Target	Performance Actual	Performance Comments & Analysis
Percent of customers satisfied with IT acquired workstations and	90%	98%	What Occurred: We exceeded our performance target.
laptops.			<b>Data Source:</b> An e-mail survey was sent to all DOT employees receiving a new workstation. Percentage was based on responses received from the survey.
Percent of time the site is available for access to IT	98%	98%	What Occurred: We met our performance target.
resources during business hours.			Data Source: Network monitoring software
3. Percent of Road Use Tax Fund (RUTF) revenue to the PRF that is	≤55%	57.2% Less is better	What Occurred: We did not meet our performance target.
spent for DOT operations.			Data Source: Operations and Finance Division records
4. Percent of IPPEs current as of June 30, 2007.	98%	99.8%	What Occurred: We exceeded our performance target.
			Data Source: Operations and Finance Division records

Service, Product or Activity: Information  Performance Measure	Performance Target	Performance Actual	Performance Comments & Analysis
Percent of purchases deployed within     days of receipt.	85%	89%	What Occurred: We exceeded our performance target.
2. Percent of approved mainframe and network System Access (SA) documents completed within three work days from entry approval.	95%	99.6%	Data Source: Equipment Management and Purchasing Systems      What Occurred: We exceeded our performance target. Performance was lower than expected due to the generation of a large number of SA's for the encryption of laptops.      Data Source: System access application
3. Percent of time the network is available.	99.9%	97.8%	What Occurred: We fell short of our performance target. Outages impacting large areas continued to impact results.  Data Source: Network monitoring software

Service, Product or Activity: Financial/Human Resource Management

Performance Measure	Performance Target	Performance Actual	Performance Comments & Analysis
Percent of cash flow resources borrowed from internal funds.	≤10%	0% Less is better	What Occurred: We exceeded our performance target.
			Data Source: Operations and Finance Division records
Percent of classification requests     (single position requests that do not)	90%	100%	What Occurred: We exceeded our performance target.
require class studies or class description changes) analyzed and a report of the classification analysis and recommendation sent to appropriate division director within 45 calendar days of receipt of a complete (all request requirements satisfactorily met) request.			Data Source: Operations and Finance Division records

Name of Agency: Iowa Department of Transportation					

Agency Mission: DOT's mission statement reflects these responsibilities: "The Department of Transportation advocates and delivers transportation services that support the economic, environmental and social vitality of lowa."

**Core Function: Transportation Systems** 

Performance Measure (Outcome)	Performance Target	Performance Actual	Performance Comments & Analysis
Percent of highway miles that meet or exceed a sufficiency rating of tolerable or above.	75%	72%	What Occurred: We fell short of our performance target. The decrease in conditions is a result of flattening revenue, increased demand, an aging system, and increasing construction costs. The DOT and Transportation Commission have placed an emphasis on stewardship investments to maintain system condition but with current funding levels this cannot reverse the trend of decreasing condition.  Data Source: Department records of traffic, crashes, pavement condition, and
			pavement geometrics

Service, Product or Activity: Highway Management

Performance Measure	Performance	Performance	Performance Comments & Analysis
	Target	Actual	
1. The overall annual percent of all districts' A and B highway miles returned to a reasonable, nearnormal surface condition within 24 hours from the end of the winter storm.	95%	99.2%	What Occurred: We exceeded our performance target. The department exceeded its goal by returning approximately 15,000 lane miles of A-B level roadways to a reasonable, near-normal condition within 24 hours of the end of the storm for all storms during the winter reporting period.  Data Source: Highway division records collected from each state maintenance garage through an online daily report and analyzed centrally for compilation of statewide status.
2. The overall annual percent of all districts' C and D highway miles returned to a reasonable, nearnormal surface condition within three work days from the end of the winter storm.	85%	99.1%	What Occurred: We exceeded our performance target. The department exceeded its goal by returning approximately 9,400 lane miles of C-D level roadways to a reasonable, near-normal condition within three working days of the end of the storm for all storms during the winter reporting period.  Data Source: Highway Division records collected from each state maintenance garage through an online daily report and analyzed centrally for compilation of statewide status
Ratio of annual program cost versus annual program cost estimate.	1:1	1.02:1 Less is better	What Occurred: We fell short of our performance target. The total project cost for the year is 2 percent over the target.  Data Source: Highway Division records comparing the project planning estimates developed by the department against project costs for all projects within the annual highway program

4. Shoulder miles of new paved shoulders awarded for construction on the primary highway system.	200	475	What Occurred: We exceeded our performance target. The total miles for the year are 30 percent above the target.  Data Source: Highway Division records
5. The percent of total dollars paid to the total awarded amount for all contracts.	107%	107% Less is better	What Occurred: We met our performance target.  Data Source: Highway Division records
6. Percent of Planning Class 1 (interstate) miles below the PCI cutoff.	55	41 Less is better	What Occurred: We exceeded our performance target. This was a new measure this year. Historical data for this PCI measure, revised in FY 2009, will be reported in FY 2010 performance report.  Data Source: Highway Division records
7. Percent of Planning Class 2 (CIN) miles below the PCI cutoff.	25	27 Less is better	What Occurred: We fell short of our performance target. This was a new measure this year. Historical data for this PCI measure, revised in FY 2009, will be reported in FY 2010 performance report.  Data Source: Highway Division records
8. Percent of Planning Class 3 (AD) miles below the PCI cutoff.	30	33 Less is better	What Occurred: We fell short of our performance target. This was a new measure this year.  Data Source: Highway Division records
9. Percent of Planning Class 4 (AR) miles below the PCI cutoff.	30	31 Less is better	What Occurred: We fell short of our performance target. This was a new measure this year.  Data Source: Highway Division records
10. Percent of SI&A values for our bridge system that meets last year's values.	95%	95.2%	What Occurred: We met our performance target.  Data Source: Highway Division records
11. Number of new transportation research dollars secured.	\$250,000	\$1,126,000	What Occurred: We exceeded our performance target. These new lowa research dollars were received from the FHWA and other states and were not guaranteed nor were they a part of the annual appropriation.  Data Source: Highway Division records
12. Percent of non-committed right of way parcels returned to private, commercial, or public uses.	40%	52%	What Occurred: We exceeded our performance target.  Data Source: Highway Division records
13. The percent of programmed projects let for construction in the current fiscal year.	85%	94%	What Occurred: We exceeded our performance target.  Data Source: Highway Division records
14. Average number of days taken to issue access permits (from receipt to date of issuance).	14 calendar days	8 calendar days	What Occurred: We exceeded our performance target.  Data Source: Highway Division records

Performance Measure	Performance Target	Performance Actual	Performance Comments & Analysis
1. Percent of rail miles capable of carrying heavy axle unit trains.	80%	80%	What Occurred: We met our performance target.
			Data Source: Department records based on survey of railroads
2. Percent of airports that meet at least 75 percent of the facility and service objectives for their functional roles.	75%	69%	What Occurred: While the target has not yet been met, levels are the same as last year.  Data Source: Department records and airport surveys
3. Percent of cities over 5,000 population with at least weekly scheduled transit access to health facilities and groceries.	75%	90%	What Occurred: We exceeded our performance target. Ninety percent of the cities with population over 5,000 have at least weekly scheduled transit access to health facilities and groceries. This is an important measure to document the accessibility of critical services to lowans.  Data Source: Department records and transit agency surveys
4. Percent of Revitalize Iowa's Sound Economy (RISE) projects that support jobs with wages that meet or exceed 110 percent of the average county wage rate.	50%	100%	What Occurred: We exceeded our performance target. Of the 6 RISE projects approved in FY 2009, all supported jobs with wages that meet or exceed 110 percent of the average county wage rate.  Data Source: Department records, applicant information and average county wage rates from the Department of Economic Development
5. Average annual combined wage rate of RISE supported jobs as compared to average county wage rates.	1.2:1 or 120%	122%	What Occurred: We exceeded our performance target.  Data Source: Department records, applicant information and average county wage rates from the Department of Economic Development
6. Large truck (semi-truck) vehicle miles of travel.	2.88 billion	3.03 billion	What Occurred: Usage exceeded the predicted target.
7. Automobile vehicle miles of travel.	26.0 billion	26.1 billion	Data Source: DOT Records – Office of Transportation Data  What Occurred: Usage met the predicted target.  Data Source: DOT Records – Office of Transportation Data
8. Number of miles of trails for public use.	1,460	1,470	What Occurred: Usage met the predicted target.  Data Source: DOT Records – Office of Systems Planning
9. Number of aviation cargo tons originated and terminated in Iowa.	128,000	118,055	What Occurred: Usage fell short of the predicted target.  Data Source: DOT Records – Office of Aviation
10. Number of tons of rail freight originated and terminated in Iowa.	94 million	95.4 million	What Occurred: Usage exceeded the predicted target.  Data Source: DOT Records – Office of Systems Planning

11. Number of tons of waterway freight originated and terminated in lowa.	14 million	15.1 million	What Occurred: Usage exceeded the predicted target.  Data Source: U.S. Corps of Engineers
12. Number of enplanements.	1.60 million	1.56 million	What Occurred: Usage fell short of the predicted target.  Data Source: DOT Records – Office of Aviation
13. Number of AMTRAK passengers.	63,000	64,260	What Occurred: Usage met the predicted target.  Data Source: AMTRAK
14. Number of transit passengers (ridership).	24.4 million	25.4 million	What Occurred: Usage exceeded the predicted target.  Data Source: DOT Records – Office of Public Transit
15. Total transit revenue mileage.	25.7 million	28.2 million	What Occurred: Usage exceeded the predicted target.  Data Source: DOT Records – Office of Public Transit