

Iowa Influenza Surveillance Network (IISN) Influenza and Other Respiratory Virus Weekly Activity Report For the week ending April 25, 2009 Week 16



Influenza Quick Stats:

Iowa activity level:Sporadic1Lab-confirmed cases:5Sentinel % ILI20.17% (threshold 2.1%)Hospitalizations:5School % absence:2.54% (threshold 3.06%)School days $\geq 10\%$ absence:3



IMPORTANT NOTE: This report does not contain any data specific to the novel influenza A (H1N1) or "swine flu" illness. Please review the materials on the IDPH novel influenza website at www.idph.state.ia.us/adper/swine flu.asp.

<u>lowa activity summary:</u> UHL confirmed 5 influenza B specimens this week. Overall seasonal influenza activity is down and RSV has dropped below the threshold (10.0%).

National activity summary: Regional influenza activity was reported by nine states. Local influenza activity was reported by 17 states. Sporadic activity was reported by the District of Columbia and 22 states. No influenza activity was reported by two states.

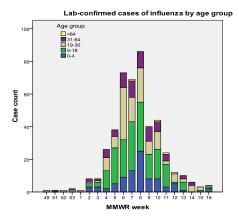
<u>National virologic surveillance:</u> WHO and NREVSS collaborating laboratories located in all 50 states and Washington D.C. report to CDC the number of respiratory specimens tested for influenza each week. The results of tests performed during the current week and cumulative totals for the season are 66.5% influenza A and 33.5% influenza B. During the 2008-09 season, influenza A (H1), A (H3), and B viruses have co-circulated in the United States. Influenza A (H1) viruses have predominated during the season overall, however, the most commonly reported influenza virus has varied by week. From week 40 through week 10 (September 28, 2008 – March 14, 2009) influenza A (H1) viruses were more frequently reported and from weeks 11 through 13 (March 15 – April 4, 2009) more influenza B than influenza A viruses were reported.

Antiviral resistance: Since October 1, 2008, 770 influenza A (H1N1), 118 influenza A (H3N2), and 328 influenza B viruses have been tested for resistance to the neuraminidase inhibitors (oseltamivir and zanamivir). Seven hundred sixty-seven influenza A (H1N1) and 116 influenza A (H3N2) viruses have been tested for resistance to the adamantanes (amantadine and rimantadine). Influenza A (H1N1) viruses from 44 states and Puerto Rico have been tested for antiviral resistance to oseltamivir so far this season. CDC issued interim recommendations for the use of influenza

antiviral medications in the setting of oseltamivir resistance among circulating influenza A (H1N1) viruses on December 19, 2008. These interim recommendations are available at

http://www2a.cdc.gov/HAN/ArchiveSys/ViewMsgV.asp?AlertNum=00279.

Laboratory-confirmed cases: (excludes rapid test positives; only weeks with cases are included in the table; includes several labs)



MMWR_wk	flu a (h1), pcr	flu a (h3), pcr	flu a, pcr	flu a/b	flu b, pcr	Total
49	0	0	1	0	0	1
51	0	0	1	0	0	1
52	0	1	0	0	0	1
53	2	0	0	0	0	2
1	1	0	0	0	0	1
2	4	2	2	0	0	8
3	3	1	4	0	0	8
4	22	2	0	0	3	27
5	30	2	0	0	6	38
6	53	1	6	0	13	73
7	42	1	8	0	18	69
8	42	0	26	1	17	86
9	1	0	24	1	13	40
10	3	1	17	0	26	47
11	9	0	0	0	15	24
12	4	0	0	0	8	12
13	5	2	1	0	2	10
14	2	4	0	0	0	6
15	0	0	0	0	3	3
16	0	0	0	0	4	4
Total	223	17	90	2	128	461

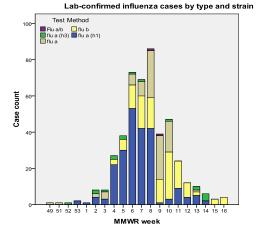
¹ No Activity: No laboratory-confirmed cases of influenza and no reported increase in the number of cases of influenza-like illness (ILI).

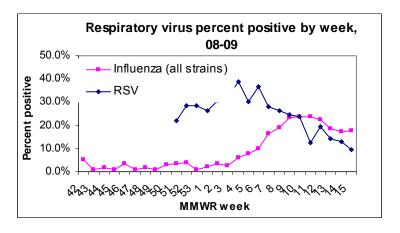
Sporadic: Small numbers of laboratory-confirmed influenza cases or a single influenza outbreak has been reported, but there is no increase in cases of ILI.

Local: Outbreaks of influenza or increases in ILI cases and recent laboratory-confirmed influenza in a single region of the state.

Regional: Outbreaks of influenza or increases in ILI and recent laboratory-confirmed influenza in at least two but less than half the regions of the state. Widespread: Outbreaks of influenza or increases in ILI cases and recent laboratory-confirmed influenza in at least half the regions of the state.

² Influenza-like illness is defined as fever ≥100°F and cough and/or sore throat.





Influenza and Other Respiratory Viral Laboratory Data:

Laboratory-confirmed cases are primarily reported by the University Hygienic Laboratory (UHL only). UHL also determines the type and strain (AH1, AH3). Influenza is not a required reportable disease. Laboratory data is used to confirm the presence of influenza and the types and strains circulating, not determine the exact number of cases in Iowa.

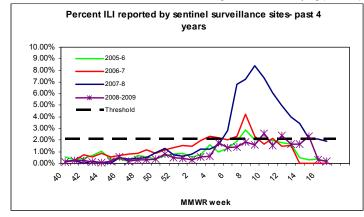
		11	NFLUE	NZA		R	SV*	
Region	Tested	Flu A	Flu B	Both	% Positive	Tested	Positive	% Positive
Region 1 - Boone, Calhoun, Carroll, Dallas, Greene, Grundy, Hamilton, Hardin, Jasper, Marshall, Polk, Poweshiek, Story, Tama, Warren, Webster	64	0	7	0	10.9%	21	1	4.8%
Region 2 - Allamakee, Bremer, Butler, Cerro Gordo, Chickasaw, Emmet, Fayette, Floyd, Franklin, Hancock, Howard, Humboldt, Kossuth, Mitchell, Winnebago, Winneshiek, Worth, Wright	4	0	0	0	0.0%	2	0	0.0%
Region 3- Buena Vista, Cherokee, Clay, Crawford, Dickinson, Ida, Lyon, Monona, O'Brien, Osceola, Palo Alto, Plymouth, Pocahontas, Sac, Sioux, Woodbury	57	2	4	0	10.5%	19	0	0.0%
Region 4 - Adair, Adams, Audubon, Cass, Clarke, Decatur, Fremont, Guthrie, Harrison, Madison, Mills, Montgomery, Page, Pottawattamie, Ringgold, Shelby, Taylor, Union	15	0	1	0	6.7%	9	0	0.0%
Region 5 - Appanoose, Davis, Des Moines, Henry, Jefferson, Keokuk, Lee, Louisa, Lucas, Mahaska, Marion, Monroe, Muscatine, Van Buren, Wapello, Washington, Wayne	15	1	0	0	6.7%	9	0	0.0%
Region 6- Benton, Black Hawk, Buchanan, Cedar, Clayton, Clinton, Delaware, Dubuque, Iowa, Jackson, Johnson, Jones, Linn, Scott	273	18	19	1	13.9%	69	3	4.3%
TOTAL	428	21	31	1	12.4%	129	4	3.1%

*The CDC epidemic threshold for RSV is ~10% of all test results reported as positive.

Additional RSV trends may be viewed at http://www.cdc.gov/surveillance/nrevss/rsv/state.html.

Outpatient Health Care Provider Influenza Surveillance (Sentinel Surveillance):

There are 18 sentinel surveillance sites throughout Iowa surveying patient populations for influenza-like illness (ILI).

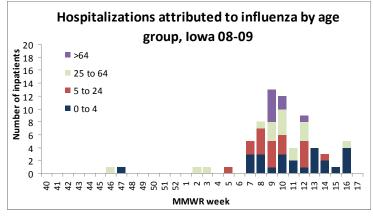


# sites reporting	5
Age 0-4	1
Age 5-24	3
Age 25-64	0
Age over 64	0
Total ILI	4
Total patients	2,237
% ILI	0.17%

Hospital and Long-term Care Facility Influenza Surveillance:

There are 29 hospitals participating in influenza surveillance. Hospitals track the total number of patients hospitalized weekly with influenza and/or pneumonia who also have a positive influenza laboratory result. The total number of patients surveyed this week was 9,764.

Program contacts: Meghan Harris, MPH <u>mharris@idph.state.ia.us</u> and 515-281-7134 or Ariel Pleva, MPH <u>apleva@idph.state.ia.us</u> 515-725-2136. This report is published on the web at <u>http://www.idph.state.ia.us/adper/iisn.asp</u>.



There were no cases of influenza reported in long-term care facilities.

School Illness Surveillance: There are approximately 50 school sites reporting into the IISN. All sites track the average number of students enrolled and the number absent due to illness weekly. One school reported 3 days of >10% absence due to illness.

Number of sites reporting	23
Total students surveyed	17,171
Total absences due to illness	2,024
Average percent absence due to illness	2.54%
Average percent absence due to niness	Z.34%
Median percent absence due to illness	2.40%

