IOWA DEPARTMENT OF

INSPECTIONS & APPEALS

AGENCY PERFORMANCE REPORT

Fiscal Year 2010

TABLE OF CONTENTS

SECTION	PAGE
INTRODUCTION	4
AGENCY OVERVIEW	5
STRATEGIC PLAN RESULTS	8
Goal 1	8
Goal 2	9
Goal 3	9
Goal 4	10
Goal 5	11
Goal 6	11
KEY RESULTS	13
PERFORMANCE PLAN RESULTS	27
Core Function – Adjudication/Dispute Resolution	27
SPA – Administrative Hearings	27
SPA – Employment-Related Appeals	28
SPA – Regulatory Appeals	28
Core Function – Advocacy	28
SPA – Local Citizen Foster Care Review Board	28
SPA – Court-Appointed Special Advocate	29
Core Function – Legal Representation	29
SPA – Public Defender Services	30
SPA – Assigned Counsel Legal Services	30
Core Function – Regulation & Compliance	30
SPA – Pari-Mutuel & Excursion Gambling Boat Regulation	31
SPA – Social & Charitable Gambling Regulation	31
SPA – Targeted Small Business Certification	32
SPA – Food and Consumer Safety	32
SPA – Regulatory oversight of state licensed and federally certified long-term care and special services entities	32

SPA – Monitoring and regulation of state certified community based environments	33
SPA – Investigation Services	34 34
Core Function – Resource Management	35
AGENCY CONTACTS	00

INTRODUCTION

I am pleased to present the FY10 (July 1, 2009 – June 30, 2010) performance report for the lowa Department of Inspections and Appeals (Department). This report is published to provide the Governor, the legislature, department employees, and citizens with information about the challenges and accomplishments of the Department during FY10.

The biggest key strategic challenge facing the agency is continuing to deliver timely and accurate services that are critical to our mission with reduced human and financial resources.

Another **key strategic challenge** is to identify ways to improve collaboration and communication with internal and external customers and stakeholders to accomplish our mission and vision.

Major accomplishments during FY10 include:

- The average age of pending Unemployment Insurance appeal cases is 12 days, compared to the federal Department of Labor guidelines of 40 days.
- 91.4% of the children served by the Child Advocacy Board were safe from re-abuse.

- 99% of the cases handled by the State Public Defender system had <u>no</u> final findings of ineffective counsel.
- 90% of challenged indigent defense claims were upheld upon final judicial review.
- 91% of racing and gaming occupational licensees received no serious violations after licensure.
- 100% of all health care facility complaint investigations triaged as immediate jeopardy (harm) were initiated within the federally mandated timeframes.
- The Investigation Division's Divestiture Program collected \$3.4 million of new public assistance money compared to the target of \$2.5 million.

We invite all citizens and our customers and stakeholders to join with us to protect public interests and integrity of executive branch programs.

Respectfully submitted,

Dean A. Lerner Director

AGENCY OVERVIEW

The Department of Inspections and Appeals is a diverse regulatory agency established to protect the public through the enforcement of state and federal laws.

The services, products and activities of the Department relate to five core functions: Adjudication/Dispute Resolution; Advocacy; Legal Representation; Regulation and Compliance; and Resource Management.

Our Vision is to be "an efficient, innovative, responsive organization that values diversity, respects and protects customers, promotes quality, and supports its employees."

Our Mission is to "assure state and federal program integrity by adjudicating, examining, and enforcing compliance to protect the health, safety and welfare of lowans."

Seven principles guide us in upholding the law through:

- Leadership
- Strategic Planning/Deployment
- Customer Focus
- Performance Measurement & Analysis
- Employee Engagement
- Continuous Improvement/Lean
- Results

The Department consists of four operating divisions and five attached units.

• The Administration Division provides essential, centralized fiscal and administrative services, such as budget preparation, accounts payable and receivable, personnel, public information, purchasing, lease and vehicle management, legislative affairs, strategic and performance planning, and legal counsel.

The Division regulates social and charitable gambling activities to protect the public from incidence of fraudulent or illegal activities and certifies targeted small businesses for eligibility for state loans and procurement opportunities.

The Division conducts (either through state inspectors or contracts with local boards of health) food safety inspections of restaurants, grocery stores, food processing plants, egg handlers, and vending machines to ensure consumers receive safe and wholesome food. It also conducts sanitation inspections of barber and cosmetology shops and hotels and motels to ensure lowans receive clean service.

The Director enters into, implements and enforces compacts between the State of Iowa and Indian tribes to operate Indian gaming establishments in accordance with federal law.

- The Administrative Hearings **Division** affords citizens due process for adverse actions taken by state agencies. The Division conducts quasi-judicial contested case hearings involving lowans who disagree with an administrative ruling issued by a state government agency. The division issues a proposed decision subject to final review by the Director of the agency involved in the contested case proceeding. During FY10, nearly 13,000 hearings were held. A little over half of all administrative hearings conducted by the Division involve lowans who have had their driver's license revoked or suspended by the Iowa Department of Transportation.
- The Health Facilities Division enhances the safety, security and general welfare of the persons served in over 4,000 regulated entities. The Division inspects/monitors, licenses and/or certifies under the Medicare and Medicaid Programs health care providers and suppliers, which includes long-term care facilities, hospitals, hospices, end-stage renal disease units, rural health clinics, elder group homes, assisted living programs, adult day services programs and child-placing agencies.

The Division also provides staff for the **Hospital Licensing Board**, which consults with and advises the Division in matters of policy affecting administration of Iowa Code chapter 135B, including reviewing and approving rules and standards prior to adoption.

- The Investigations Division works to ensure misspent public assistance moneys obtained through fraud, inadvertent error or agency error are identified and collected so that only eligible applicants receive them in the appropriate amounts. The Division also provides necessary and timely information so the Iowa Department of Public Health can appropriately address professional licensing complaints. In addition, the Division ensures compliance with applicable federal and state financial requirements by DHS offices and health care facilities. The Division conducts front-end fraud, dependent adult abuse and divestiture investigations related to welfare programs. It conducts financial audits of local DHS offices and health care facilities, professional licensing complaint investigations, and initiates recovery actions to recoup public assistance and financial audit overpayments.
- The Child Advocacy Board works to ensure effective permanency planning for all children in out of home placement through advocacy. The Board accomplishes this purpose through local citizen foster care review boards, foster care registry and the Court Appointed Special Advocate volunteer program. In addition, the Board makes recommendations to the Governor, Legislature, Supreme Court, Chief Judge of each Judicial District, Iowa Department of Human Services, and child-placing agencies on ways to improve the delivery of foster care services and remove

barriers that prevent the delivery of top-quality foster care.

- The Employment Appeal Board timely adjudicates the rights and duties of workers and employers under unemployment insurance laws, decides final resolution of contested OSHA and contractor registration violations, and handles personnel-related cases. The Board serves as the final administrative law forum for unemployment benefit appeals. The Board also hears appeals of rulings of the Occupational Safety and Health Administration (OSHA), rulings of the Iowa Department of Administrative Services on state employee job classifications, rulings of the lowa Public Employees Retirement System (IPERS), appeals involving peace officer issues, elevator rule violations, and contractor registration requirements.
- The Racing and Gaming
 Commission works to protect the
 public from incidence of fraudulent or
 illegal activities at pari-mutuel
 racetracks and excursion boat
 gambling. It also works to protect
 the health and welfare of the racing
 animals. The Commission licenses
 eligible applicants for employment
 and sets and enforces standards for
 the licensing of industry occupations
 and for the operation of all
 racetracks and excursion gambling
 boats.
- The **State Public Defender** provides high-quality, cost-efficient legal representation to indigent clients in state criminal court, juvenile court, and other proceedings

as required by law in those areas of the state where local public defenders exist. The provision of legal services to indigent clients is constitutionally mandated. In Iowa, these services are provided through a combined system of local public defenders and private attorneys. The State Public Defender also has jurisdiction over the Indigent Defense Fund, which provides funds to pay for indigent defense and ancillary services provided by private and contract attorneys and miscellaneous vendors, such as expert witnesses and court reporters. Indigent defense services are constitutionally mandated, which requires these services to be paid by the state. The Indigent Defense Fund pays for those indigent services not covered by local public defenders.

The Department's customers and stakeholders include state agencies; municipal corporations; citizens (adults and children); federal government agencies; consumers of elder group homes, tenants of assisted living programs, consumers of adult day service programs, residents of health care facilities: health care providers; licensees; industry and advocacy associations: targeted small businesses; other businesses; unemployed persons; indigent persons; attorneys; law enforcement; the legislature; and the court system.

STRATEGIC PLAN RESULTS

STRATEGIC PLAN

Key Strategic Challenges and Opportunities:

The protection of public interests and executive branch program integrity is the key result of the mission of the Iowa Department of Inspections and Appeals (Department). Accomplishing that result is challenged by the ability to continue to deliver timely and accurate services with reduced human and financial resources and to overcome any negative perception of our regulatory and oversight role.

To address these strategic challenges, the Department established six long-term goals and associated key strategies:

Goal #1: Achieve the highest possible voluntary compliance of statutes, rules and regulations.

Strategies:

- 1.1 Partner with communities, other state agencies, and the court system to ensure children in foster care have comprehensive permanency plans.
- 1.2 Conduct all required financial audits of nursing facilities, residential care facilities and local Iowa Department of Human Services offices within applicable timeframes.
- 1.3 Establish a comprehensive training and education program to enhance the ability of licensed health care facilities to comply with all applicable statutes, rules and regulations.
- 1.4 Ensure all health care facilities and providers are adequately, accurately, and timely inspected and investigated for compliance with federal and state laws and regulations.
- 1.5 Strengthen the Food and Consumer Safety Bureau's compliance and enforcement program.
- 1.6 Partner with the Iowa Department of Public Safety, Division of Criminal Investigation, and the Department of Commerce, Alcoholic Beverages Division, to inspect social gambling locations and non-licensed beer or liquor establishments for illegal gambling.
- 1.7 Increase public awareness of Targeted Small Business Certification program eligibility standards.

- 1.8 Collaborate with other entities in the conduct of investigations and audits to expedite the resolution of cases, initiate the recovery of program dollars, and encourage compliance.
- 1.9 Develop processes to improve exchange of information between the Iowa Racing and Gaming Commission and licensees.

Goal # 2: Enhance the provision of education, information and assistance to our customers, the public, law enforcement and other state agencies.

Strategies:

- 2.1 Expand the utilization of the best practices program to areas of licensing beyond long-term care.
- 2.2 Educate current licensee and potential applicants regarding permissible and impermissible gambling activities.
- 2.3 Promote increased participation in the Iowa Food Safety Task Force by industry, state agencies, academia and consumers.
- 2.4 Educate and update customers and potential applicants quarterly regarding Targeted Small Business programs and eligibility standards in collaboration with the Iowa Departments of Economic Development and Administrative Services, General Services Enterprise.
- 2.5 Provide training to nursing facilities and residential care facilities in creating, updating or changing bookkeeping systems that will meet standards for generally accepted accounting principles.
- 2.6 Provide training and information to the general public, service organizations, educational institutions, state agencies and law enforcement agencies on ways to detect fraud and abuse and the intent of the investigative programs.
- 2.7 Expedite and improve the processing time required for the claim establishment and collection process.
- 2.8 Enhance the training curriculum for the claims establishment and collections process in collaboration with the Iowa Department of Human Services.

Goal # 3: Increase customer satisfaction and enhance the public image of the Department.

Strategies:

3.1 Establish caseload performance and quality representation expectations for the SPD System and public defender field offices.

- 3.2 Maintain a process for the review and adjudication of indigent defense claims that produces correct results within a reasonable time.
- 3.3 Measure the satisfaction level of citizens and state agencies involved in contested case hearings.
- 3.4 Allow social and charitable gambling license applicants to pay for license application fees using credit cards.
- 3.5 Process and manage indigent defense claims more efficiently in accordance with statute and State Public Defender rules.
- 3.6 Enhance public awareness relative to the accomplishments of the Department.
- 3.7 Conduct special investigative operations with planned media coverage.
- 3.8 Assess customer needs to further develop information distributed through the Iowa Racing and Gaming Commission website.

Goal # 4: Create a work environment that enhances job satisfaction, customer service, process improvement, and public accountability.

Strategies:

- 4.1 Establish detailed performance measures that go beyond the reporting expectations of the Centers for Medicare and Medicaid Services (CMS).
- 4.2 Maintain economic efficiency of indigent defense programs by maximizing use of public defender resources while maintaining quality representation.
- 4.3 Ensure accuracy of collections entered on the overpayment recovery system to generate collections statistics.
- 4.4 Operate within FDA's established limits for the workload ratios for inspector/inspections.
- 4.5 Establish recruitment, training, and mentoring programs to enhance visibly the quality and effectiveness of State Public Defender personnel.
- 4.6 Develop processes to improve exchange of information and resources throughout the State Public Defender system, thereby enhancing performance and customer satisfaction.
- 4.7 Increase cooperation with other state, local and federal law enforcement agencies to maximize program results.

- 4.8 Expand quality of the investigative process beyond state and federal minimum requirements for division operations.
- 4.9 Decrease the time to identify claims that need to be purged as not collectable.
- 4.10 Ensure Iowa Racing and Gaming Commission employees have the knowledge to carry out job duties.

Goal # 5: Maximize the use of information technology resources to increase the efficiency and effectiveness of the Department.

Strategies:

- 5.1 Establish an electronic license request and renewal capability for all licenses issued and monitored by the Health Facilities Division.
- 5.2 Provide case file information by ALJs and support staff.
- 5.3 Establish video conferencing as the method to conduct in-person hearings.
- 5.4 Improve electronic access to records, such as licensee applications, reports, and correspondence in order to provide an immediate response to inquiries from licensees, the general public, and stakeholders.
- 5.5 Implement an electronic food safety inspection process for state inspectors.
- 5.6 Enhance technology support within the overpayment recovery system so that internal processes are streamlined and the necessary data is available for reports for internal use, the legislature, news media and others as requested.
- 5.7 Implement an electronic web-based certification system for Targeted Small Business.
- 5.8 Refine the intranet Information Resource Guide for Iowa Racing and Gaming Commission staff.
- 5.9 Develop on-line licensing for Iowa Racing and Gaming Commission licensees.
- 5.10 Provide on-line license renewal for food establishment license holders.

Goal #6: Enhance the provision of adjudication/dispute resolution services through timely issuance of decisions.

Strategies:

6.1 Develop procedures to ensure contested case hearings are scheduled

- within seven days of receipt and ALJ decisions are issued within 30 days of closing the record.
- 6.2 Enforce mandatory compliance by ALJs with Code of Administrative Judicial Conduct.
- 6.3 Install digital transcription kits on all EAB computers.
- 6.4 Keep the lines of communication open among staff at all times to keep the timeliness standards targeted.

Results: The results for key performance measures identified for the goals are reported in the key results section of this report.

SERVICE/PRODUCT/ACTIVITY

Name: Administrative Hearings

Description: The conduct of quasi-judicial contested case hearings involving lowans who disagree with an administrative ruling issued by a state government agency.

Why we are doing this: To afford citizens due process for adverse actions taken by state agencies.

What we're doing to achieve results: Conducting hearings in a timely and equitable manner. Issuing a proposed decision subject to final review by the director of the agency involved in the contested case proceeding.

Results

Performance Measure:

Percentage of DHS all other appeals proposed decisions issued within 65 days of receipt from DHS.

Performance Target:

90%

Data Sources:

Administrative Hearings Division

Fiscal Year

What was achieved: 86% of DHS all other appeals were decided within 65 days of receipt. **Resources:** Expenditures for the Administrative Hearings Division, as a whole, for FY10 were 24.00 FTE and \$2,744,688.

CORE FUNCTION

Name: Adjudication/Dispute Resolution – 01

Description: This core function relates to administrative hearings of adverse actions by state agencies and adjudication of the rights and duties of workers and employers under unemployment insurance (UI) laws.

Why we are doing this: To afford citizens due process.

What we're doing to achieve results: A three-member Employment Appeal Board serves as the final administrative law forum for state and federal unemployment benefit appeals. The Board also hears appeals of rulings of the Occupational Safety and Health Administration (OSHA), rulings of the Iowa Department of Administrative Services (DAS/HRE) on state employee job classifications, and rulings of the Iowa Public Employees Retirement System (IPERS). The Board hears appeals involving peace officer issues and contractor registration requirements.

Performance Measure:

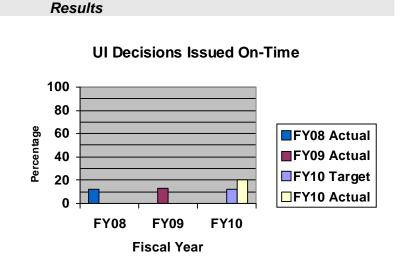
Average age of pending UI appeal cases compared to the federal Department of Labor guidelines of 40 days.

Performance Target:

12 days

Data Sources:

Employment Appeal Board



What was achieved: 20 days was the average age of pending UI appeal cases compared to the federal Department of Labor guideline of 40 days.

Resources: Expenditures for the Employment Appeal Board, as a whole, for FY10 were 15.00 FTE and \$1,169,127.

Performance Measure:

Percentage of OSHA decisions not appealed to district court.

Performance Target:

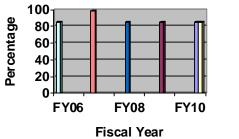
85%

Data Sources:

Employment Appeal Board









What was achieved: 85% of the decisions were <u>not</u> appealed to District Court.

Resources: Expenditures for the Employment Appeal Board, as a whole, for FY10 were 15.00 FTE and \$1,169,127.

Results

CORE FUNCTION

Name: Advocacy - 04

Description: This core function describes the two volunteer child advocacy programs of the Child Advocacy Board (CAB). CAB operates the Court Appointed Special Advocate (CASA) and the Iowa Citizen Foster Care Review Board (ICFCRB) programs.

Why we are doing this: To ensure effective permanency planning exists for all children in out-of-home placement.

What we're doing to achieve results: Under the CASA program, volunteers are appointed by the Court to advocate for a specific abused or neglected child. The CASA volunteer serves many roles in a child's court case, including investigation, assessment, facilitation, advocacy, and monitoring. Under the ICFCRB program, volunteers are appointed by the Court to serve on a local, community board that conducts a review of the case of each child in out-of-home placement in their community once every six months. The ICFCRB volunteers make specific findings and recommendations as to the individual case as well as systemic findings and recommendations for lowa's child welfare system.

Performance Measure:

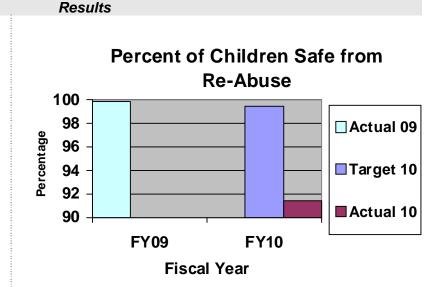
Percent of children safe from re-abuse.

Performance Target:

99.4%

Data Sources:

Child Advocacy Board



What was achieved: 91.4% of the children who had been abused in the past who are in one of the CAB program have been safe from re-abuse.

Resources: Expenditures for the Child Advocacy Board, as a whole, for FY10 were 41.03 FTE and \$3,496,610.

CORE FUNCTION

Name: Legal Representation - 37

Description: This core function relates to the provision of legal services to indigent clients through either public defenders or court-appointed private attorneys.

Why we are doing this: To provide high-quality and cost-efficient representation by public defenders to indigent clients in State criminal court, juvenile court, and other proceedings as required by law. To ensure the prompt and fair review and adjudication of claims for payment of indigent defense fees and costs from indigent defense providers.

What we're doing to achieve results: The results for public defenders are being achieved through the recruitment and hiring the best attorneys, investigators, and administrators available, providing or coordinating the tools (resources/ training/ professional development) for the staff to do their best, establishing and monitoring individual performance expectations, and reviewing caseloads on a regular basis. Claims results are being accomplished by publishing and properly applying administrative rules and internal procedures that govern the indigent defense claims process, acquiring and administering appropriate data automation systems to manage the process, and reviewing data on an ongoing basis to ensure propriety and timeliness of claims actions.

Performance Measure:

Percentage of public defender cases where there have been final findings of no ineffective assistance of counsel, either on direct appeal of convictions, after post-conviction relief actions, or (for civil commitments) habeas corpus actions.

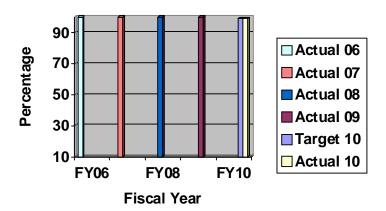
Performance Target:

99%

Data Sources:

State Public Defender

No Ineffective Counsel by Public Defenders



What was achieved: 99% of the cases handled had final findings of no ineffective assistance of counsel.

Resources: Expenditures for the State Public Defender and Indigent Defense, as a whole, for FY10 were 208 FTE and \$56,364,312.

Performance Measure:

Percentage of challenged Notices of Action on indigent defense claims that are upheld upon final judicial review.

Performance Target:

90%

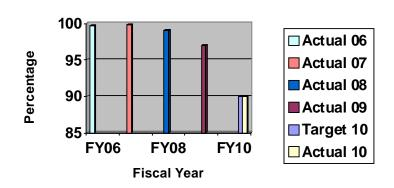
Data Sources:

State Public Defender

Results

Results

Challenged Claims Upheld



What was achieved: 90% of the challenged claims are being upheld upon final judicial review. **Resources:** Expenditures for the State Public Defender and Indigent Defense, as a whole, for FY10 were 208 FTE and \$56,364,312.

CORE FUNCTION

Name: Regulation and Compliance - 61

Description: This core function covers a multitude of regulatory and compliance activities within the lowa Department of Inspections and Appeals.

Why we are doing this: To protect the public from incidence of fraudulent or illegal activities and to protect the public health, safety and welfare. The individual services/products/activities will provide more detail on the results expected.

What we're doing to achieve results: The Department, through licensing, certification, investigation, and auditing activities, ensures applicants, participants, organizations, providers, and service recipients meet the requirements set out in state and federal laws, rules, and regulations. The individual services/ products/activities will provide more detail on how results are being achieved.

Results

Performance Measure:

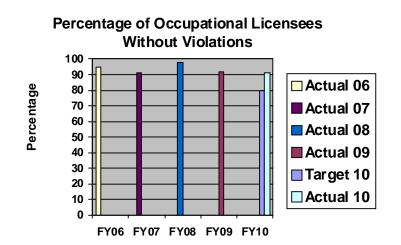
Percentage of pari-mutuel and excursion boat gambling occupational licensees receiving <u>no</u> serious violations after licensure.

Performance Target:

80%

Data Sources:

Iowa Racing and Gaming Commission



What was achieved: 91% of the occupational licensees received <u>no</u> serious violations after licensure.

Resources: Expenditures for the Racing and Gaming Commission, as a whole, for FY10 was 72.75 FTE and \$5,508,563.

Performance Measure:

Rate of individuals affected by a substantiated foodborne illness per 100,000 population.

Performance Target:

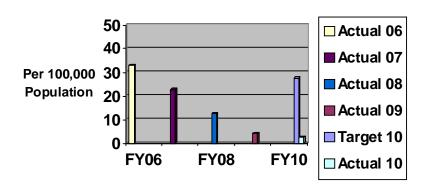
27.5 individuals

Data Sources:

Department of Inspections and Appeals – Food and Consumer Safety Bureau

Results

Individuals Affected by a Substantiated Foodborne Illness



What was achieved: 2.6 persons per 100,000 population were affected by a substantiated foodborne illness.

Resources used: Expenditures for the Food and Consumer Safety Bureau, as a whole, for FY10 was 16 FTE and \$1,407,130.

SERVICE/PRODUCT/ACTIVITY

Name: Food and Consumer Safety

Description: Statewide regulatory oversight of food establishments, hotels/motels, food processing plants, and egg handlers.

Why we are doing this: To protect the public from incidence of serious disease and injury in the regulated environments.

What we're doing to achieve results: The Department, or through contract, conducts inspections, complaint investigations, and foodborne illness investigations, issues licenses to eligible applicants, and takes appropriate disciplinary action to ensure compliance with state and federal requirements. Contracts are monitored to ensure contract compliance.

Performance Measure:

Percentage of inspections conducted in compliance with the FDA Food Code.

Performance Target:

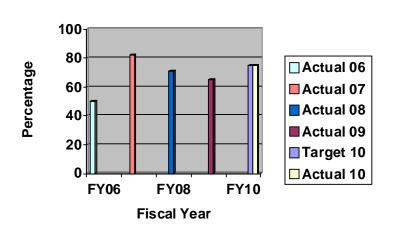
75%

Data Sources:

Department of Inspections and Appeals – Food and Consumer Safety Bureau

Results

Risk-Based Inspections Done by State Inspectors



What was achieved: 75% of all licensed establishments were inspected in compliance with the FDA Food Code.

Resources used: Expenditures for the Food and Consumer Safety Bureau, as a whole, for FY10 was 16 FTE and \$1,407,130.

SERVICE/PRODUCT/ACTIVITY

Name: Long-term care and Habilitation facilities and programs licensing/certification

Description: Statewide regulatory oversight over health care facilities, hospitals, Medicare-certified health care providers and programs, and children's facilities/programs.

Why we are doing this: To enhance the safety, security and general welfare of persons served in licensed/certified health-related facilities and programs.

What we're doing to achieve results: The Department conducts license application processing, regular surveys/inspections and complaint investigations to ensure facilities and programs are in compliance with state and federal regulatory requirements prior to making licensing/certification decisions.

Performance Measure:

Number of months between nursing facility surveys in comparison with the federal timeframe guidelines.

Performance Target:

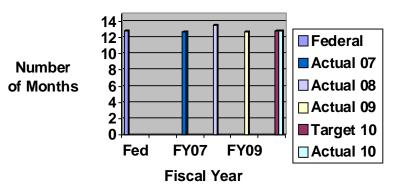
12.9

Data Sources:

Department of Inspections and Appeals – Health Facilities Division

Results

Average Nursing Facility Survey Frequency



What was achieved: 12.9 was the average number of months between nursing facility surveys. **Resources:** Expenditures for the Health Facilities Division, as a whole, for FY10 was 139.75 FTE and \$13,967,377.

Results

Performance Measure:

Percentage of complaint investigations initiated within state required timeframes

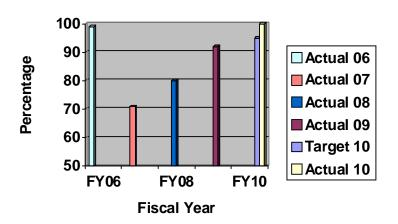
Performance Target:

95%

Data Sources:

Department of Inspections and Appeals – Health Facilities Division

Complaint Investigations Initiated On-Time



What was achieved: 100% of all complaint investigations were initiated within the state guidelines.

Resources: Expenditures for the Health Facilities Division, as a whole, for FY10 was 139.75 FTE and \$13,967,377.

SERVICE/PRODUCT/ACTIVITY

Name: Collections Services

Description: Collection of overpayments in various public assistance programs.

Why we are doing this: To assure repayment of overpayments made in the public assistance programs administered by DHS.

What we're doing to achieve results: The Investigations Division uses various collections methods including, but not limited to: voluntary repayment agreements, state tax offset, small claims, and court-ordered repayment.

Performance Measure:

New dollars collected for public assistance programs compared to the previous year.

Performance Target:

\$2.5 million

Data Sources:

Department of Inspections and Appeals – Investigations Division

Results **Public Assistance Dollars** Collected 5 ☐ Actual 06 ■ Actual 07 3 **Millions** of Dollars ■ Actual 08 2 ■ Actual 09 ■ Target 10 **FY06** FY08 **FY10** Actual 10

Fiscal Year

What was achieved: \$3.4 million was collected during the fiscal year.

Resources: Expenditures for the Investigations Division, as a whole, for FY10 was 50.00 FTE and \$4,901,463.

SERVICE/PRODUCT/ACTIVITY

Name: Audit Services

Description: Local DHS offices and health care facility financial audits.

Why we are doing this: To assure that local DHS offices and health care facilities comply with state and federal law related to financial resources.

What we're doing to achieve results: The Investigations Division conducts financial audits to identify any audit exceptions and follows up to ensure that reimbursement for audit exceptions are timely made to the state or federal government or to residents/families.

Performance Measure:

Average time between audits for care facilities.

Performance Target:

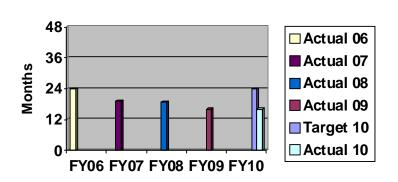
24 months

Data Sources:

Department of Inspections and Appeals – Investigations Division

Results

Average Time Between Audits for Health Care Facilities



What was achieved: Health care facilities were audited an average of every 16 months, which was an average of 8 months better than the target.

Resources used: Expenditures for the Investigations Division, as a whole, for FY10 was 50.00 FTE and \$4,901,463.

CORE FUNCTION

Name: Resource Management - 67

Description: Fiscal and administrative services provided to all agency personnel.

Why we are doing this: To provide consistently accurate and timely administrative and fiscal services to agency personnel so they can better provide their services to Department constituencies.

What we're doing to achieve results: The Department has a central staff to provide coordinated, efficient and cost-effective fiscal and administrative services, such as budgeting, financial management, inventory, claims processing, human resources, public information, information technology, vehicle coordination, purchasing, enterprise management, etc., to all Divisions and Attached Units.

Performance Measure:

Average rating of the resource management questionnaire regarding the accuracy and timeliness of services on a 5-point *Likert* Scale with 1 being poor and 5 being excellent.

Performance Target:

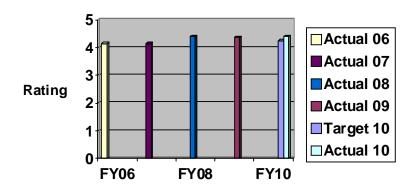
4.25

Data Sources:

Department of Inspections and Appeals – Administration Division

Results

Average Customer Satisfaction Rating



What was achieved: Customers rated the accuracy and timeliness of resource management services at an average of 4.4 – between very good and excellent.

Resources used: Expenditures for the Administration Division, as a whole, for FY10 was 23.25 FTE and \$2,785,416.

AGENCY PERFORMANCE PLAN RESULTS FY 2010

Name of Agency: Department of Inspections and Appeals					
			l assure state and federal program integrity by adjudicating, examining, and		
enforcing compliance to protect the		ind welfare of lo	owans."		
Core Function: Adjudication/Disput					
Performance Measure (Outcome)	Performance Target	Performance Actual	Performance Comments & Analysis		
1. Percentage of DHS all other appeals proposed decisions issued within 65 days of receipt from DHS	90%	86%	What Occurred: The target was not met for issuing all other DHS proposed decisions due to staff turnover/early retirements. Data Source: Administrative Hearings Division		
2. Percentage of DOT OWI appeals proposed decision issued within 45 days of receipt of request for hearing	95%	100%	What Occurred: All OWI appeals were conducted with the specified timeframe. Data Source: Administrative Hearings Division		
3. Average age of pending UI appeal cases compared to federal Department of Labor guidelines of 40 days	12 days	20 days	What Occurred: The percentage of Unemployment Insurance appeal decisions issued within 40 days of appeal was well under the federal requirement. Data Source: Employment Appeal Board		
Percentage of OSHA decisions not appealed to district court	85%	85%	What Occurred: The target for OSHA decisions issued by the Employment Appeal Board that were accepted as final decisions, without further judicial review was met. Data Source: Employment Appeal Board		
5. Percentage of OSHA decisions issued within 14 days of Board review	90%	90%	What Occurred: The target for OSHA decisions issued within the specified timeframe, was met. Data Source: Employment Appeal Board		
6. Percentage of construction contractor registration decisions issued within 14 days of Board hearing	90%	90%	What Occurred: The target for construction contractor registration decisions issued within the specified timeframe was met. Data Source: Employment Appeal Board		
Service, Product or Activity: Administrative Hearings					
Performance Measure	Performance Target	Performance Actual	Performance Comments & Analysis		
Average turnaround time for issuing DHS all other appeals proposed decisions compared to the required timeframe of within 65	65 days	36 days	What Occurred: The average number of days for issuing all other types of DHS decisions was far less than the target.		
days of receipt from DHS			Data Source: Administrative Hearings Division		

2. Average turnaround time for hearing DOT OWI appeals compared to the required timeframe of within 45 days of	45 days	36 days	What Occurred: The average number of days for hearing DOT OWI appeals was far less than the target.
receipt of request for hearing			Data Source: Administrative Hearings Division
Service, Product or Activity: Employ	ment-Related	Appeals	
Performance Measure	Performance Target		Performance Comments & Analysis
Percentage of UI decisions issued according to Department of Labor's timeliness standard of within 40 days of appeal	50%	100%	What Occurred: The percentage of Unemployment Insurance appeal decisions issued within 40 days of appeal far exceeded both the target and the federal requirement. Data Source: Employment Appeal Board
2. Percentage of OSHA decisions issued within 14 days of Board review	90%	90%	What Occurred: The target for OSHA decisions issued within the specified timeframe was met. Data Source: Employment Appeal Board
Service, Product or Activity: Regula	tory Appeals	L	
Performance Measure	Performance Target	Performance Actual	Performance Comments & Analysis
Percentage of construction contractor registration decisions issued within 14 days of Board hearing	90%	90%	What Occurred: The target for construction contractor registration decisions issued within the specified timeframe was met. Data Source: Employment Appeal Board
Core Function: Advocacy			
Performance Measure (Outcome)	Performance Target	Performance Actual	Performance Comments & Analysis
1. Percent of children safe from reabuse.	99.4%	91.4	What Occurred: The target for children safe from re-abuse was not met. Data Source: Child Advocacy Board
2. Percent of children re-unified timely.	83%	62.9%	What Occurred: The target for children re-unified timely was not met. Data Source: Child Advocacy Board
3. Percent of children adopted timely.	57.5%	59%	What Occurred: The target for children being adopted timely was met. Data Source: Child Advocacy Board
Service, Product or Activity: Local F	oster Care Rev	iew Board Prog	
Performance Measure	Performance Target		Performance Comments & Analysis
Percentage of required reviews conducted within specified timeframes by judicial district	98%	99%	What Occurred: The target for required reviews conducted was exceeded. Data Source: Child Advocacy Board

Service, Product or Activity: Court Appointed Special Advocate Program				
Performance Measure	Performance Target	Performance Actual	Performance Comments & Analysis	
Percentage of written reports submitted to the court within specified timeframes	98%	98%	What Occurred: The target was met in the percentage of written CASA reports submitted to the court within required timeframes. Data Source: Child Advocacy Board	
Core Function: Legal Representatio	n		,	
Performance Measure (Outcome)	Performance Target	Performance Actual	Performance Comments & Analysis	
1. Percentage of public defender cases where there have been final findings of ineffective assistance of counsel, either on direct appeal of convictions, after post-conviction relief actions, or (for civil commitments) habeas corpus actions	1%	0%	What Occurred: The percentage of public defender cases with final findings of ineffective assistance of counsel was far under the 1% target. Data Source: State Public Defender	
2. Percentage of caseload performance expectations achieved by the State Public	95% of 72,000 cases	97%	What Occurred: The number of cases handled by the State Public Defender system exceeded the target for the fourth year in a row.	
Defender System			Data Source: State Public Defender	
3. Percentage of challenged Notices of Action on indigent defense claims that are upheld upon final judicial review	90%	97%	What Occurred: 97% of challenged Notices of Action on indigent defense claims were upheld on judicial review, far exceeding the target. Data Source: State Public Defender	
4. Percentage of indigent defense claims reviewed and acted upon (approved or disapproved) within 35 days of receipt	90%	100%	What Occurred: The majority of indigent defense claims were handled within the specified timeframe, exceeding the target. Data Source: State Public Defender	
5. Average processing time for an indigent defense claim within an established standard	35 days	39 days	What Occurred: The average time for processing all types of indigent claims was slightly over the target. Data Source: State Public Defender	

Service, Product or Activity: Public			Devisements Comments C. Auglinia
Performance Measure	Performance Target	Performance Actual	Performance Comments & Analysis
1. Percentage of public defender cases where there have been final findings of ineffective assistance of counsel, either on direct appeal of convictions, after post-conviction relief actions, or (for civil commitments) habeas corpus actions	1%	0%	What Occurred: The percentage of public defender cases with final findings of ineffective assistance of counsel was far under the 1% target. Data Source: State Public Defender
2. Percentage of caseload performance expectations achieved by the State Public Defender System	95% of 72,000 cases	97%	What Occurred: The number of cases handled by the State Public Defender system far exceeded the target for the fifth year in a row. Data Source: State Public Defender
Service, Product or Activity: Assign	ed Counsel Leg	gal Services	
Performance Measure	Performance Target	Performance Actual	Performance Comments & Analysis
1. Percentage of challenged Notices of Action on indigent defense claims that are upheld upon final judicial review	90%	97%	What Occurred: 97% of challenged Notices of Action on indigent defense claims were upheld on judicial review, far exceeding the target. Data Source: State Public Defender
2. Percentage of indigent defense claims reviewed and acted upon within an established time period	90%	100%	What Occurred: All indigent defense claims were handled within the specified timeframe, exceeding the target. Data Source: State Public Defender
3. Average processing time for an indigent defense claim within an established standard	35 days	3.9 days	What Occurred: The average time for processing all types of indigent claims was well under the target.
			Data Source: State Public Defender
Core Function: Regulation and Com			
Performance Measure (Outcome)	Performance Target	Performance Actual	Performance Comments & Analysis
1. Percentage of horses inspected for health and fitness prior to a race	80%	100%	What Occurred: A greater number of racing animals were able to be inspected for health and fitness prior to a race than required. Data Source: Racing and Gaming Commission
2. Percentage of occupational licensees receiving no serious violations after licensure	80%	91%	What Occurred: Only 9% of occupational licensees received serious violations after licensure, far exceeding the target. Data Source: Racing and Gaming Commission

3. Number of social and charitable	10	10	What Occurred: The target for referrals was met.
gambling referrals to DCI			Data Source: Social and Charitable Gambling Unit
4. Percentage of new targeted small business certification applications submitted meeting the	20%	90%	What Occurred: The target for TSB certification applications meeting the eligibility requirements far exceeded the target.
eligibility requirements			Data Source: Targeted Small Business Certification Unit
5. Rate of individuals affected by a substantiated foodborne illness per 100,000 population	27.5	2.6	What Occurred: Fewer individuals were affected by a substantiated foodborne illness than the target.
			Data Source: Food and Consumer Safety Bureau
6. Percentage of actions for noncompliance related to health care facilities upheld on Informal	70%	83%	What Occurred: The target for noncompliance actions upheld on IDR was over the target.
Dispute Resolution (IDR)			Data Source: Health Facilities Division
7. Percentage of closed economic	85% FIP	72% FIP	What Occurred: The targets for economic fraud cases resulting in civil
fraud investigations resulting in	80% FAP	75% FAP	action was not met.
civil action	80% MP	52% Med	Data Oceans House that the District
9. Data of completion of	22.750/	70.20/	Data Source: Investigations Division
8. Rate of completion of professional standards investigations (pending and new	33.75%	70.3%	What Occurred: The target for completion of professional standards investigations was far exceeded (by almost 40%).
referrals)			Data Source: Investigations Division
9. Percentage of local DHS offices	100%	100%	What Occurred: All of the local DHS offices were in audit compliance within
in audit compliance within 45 days			the required timeframe, meeting the target.
			Data Source: Investigations Division
10. Percentage of long-term care	95%	92%	What Occurred: Care facilities did not meet the target of being in audit
facilities in audit compliance within 60 days			compliance within the required timeframe.
			Data Source: Investigations Division
Service, Product or Activity: Pari-Mu	ituel and Excur	sion Gambling	
Performance Measure	Performance Target	Performance Actual	Performance Comments & Analysis
Percentage of pari-mutuel and excursion boat gambling occupational licensees with initial	75%	99%	What Occurred: Only 1% of occupational licensees with initial issues had serious violations after licensure, far exceeding the target.
issues receiving <u>no</u> serious			Data Carrier Basing and Carrier Carrier
violations after licensure	ond Charitable	Combling Board	Data Source: Racing and Gaming Commission
Service, Product or Activity: Social Performance Measure	Performance	Performance	Performance Comments & Analysis
	Target	Actual	
1. Percentage of completed social and charitable gambling applications acted upon within five	99%	99%	What Occurred: The timeliness of action on social and charitable gambling applications meet the target.

working days			Data Source: Social and Charitable Gambling Unit
2. Number of amusement device	15	330	What Occurred: Far more registrations were revoked or suspended than
registrations revoked or			expected.
suspended			
			Data Source: Social and Charitable Gambling Unit
Service, Product or Activity: Targete	ed Small Busine	ess Certification	
Performance Measure	Performance	Performance	Performance Comments & Analysis
	Target	Actual	, , , , , , , , , , , , , , , , , , , ,
1. Percentage of TSB certification	95%	100%	What Occurred: The timeliness of action on targeted small business
application determinations made			certification applications exceeded the target.
within 21 days of receipt of all			
required documentation			
			Data Source: Targeted Small Business Certification Unit
2. Percent increase in certified	5%	-14%	What Occurred: After a surge in new TSBs certified in FY09, the state has
TSBs compared to previous state			seen a decrease in FY10 due to a decrease in applications.
fiscal year			
			Data Source: Targeted Small Business Certification Unit
Service, Product or Activity: Food a			
Performance Measure	Performance	Performance	Performance Comments & Analysis
	Target	Actual	
1. Percentage of food inspections	75%	75%	What Occurred: Compliance with the risk-based schedule of inspections
conducted in compliance with the			meet the target.
risk-based schedule by state			
inspectors	252		Data Source: Food and Consumer Safety Bureau
2. Percentage of food service	25%	14.5%	What Occurred: The target was not met.
establishments that have certified			Data Carrier Facility I Community On facts Damage
food managers	4		Data Source: Food and Consumer Safety Bureau
			d and federally certified long-term care and special services entities
Performance Measure	Performance		Performance Comments & Analysis
4. Datie of the average number of	Target	Actual	What Consumed The average number of months between a survey of number of
1. Ratio of the average number of	11.9:12.9	11.2/12.9	What Occurred: The average number of months between surveys of nursing
months between nursing facility surveys in comparison with the	months	months	facilities met the target.
federal timeframe guideline of 12.9			Data Source: Health Facilities Division
months average for all facilities			Data Source. Health Facilities Division
2. Percentage of ICF/MR surveys	90%	100%	What Occurred: All surveys were completed within prescribed timeframes.
successfully completed within the	30 /6	100 /6	what occurred. All surveys were completed within prescribed timenames.
federally prescribed timeframe of			
12.9 months since the last survey			Data Source: Health Facilities Division
3. Percentage of licensed-only	95%	99%	What Occurred: The target was met.
surveys completed within the	3070	3370	What occurred. The target was met.
prescribed timeframe of 18 months			Data Source: Health Facilities Division
since the last survey			

4. Percentage of complaint investigations initiated within	95%	100%	What Occurred: Complaint investigations are being done in 100% of the cases.
required timeframes of no less than 20 working days from receipt of complaint			Data Source: Health Facilities Division
5. Average rating of the nursing home satisfaction questionnaire regarding the skill and professionalism of surveyors on a 5-point Likert scale with 1 being poor and 5 being outstanding Service, Product or Activity: Monito	4.15	4.71	What Occurred: Again this year the average rating exceeded the target. This information indicates that nursing homes are highly satisfied with the skill and professionalism of Department surveyors. Data Source: Health Facilities Division
Performance Measure	Performance	Performance	Performance Comments & Analysis
	Target	Actual	,
Percentage of assisted living program re-certifications completed at least 10 days prior to	50%	8%	What Occurred: The target was not met, due to an increase in the number of programs and staff limitations.
certification expiration date	700/	4.40/	Data Source: Health Facilities Division, Adult Services Bureau
2. Percentage of complaint investigations initiated within required timeframes for complaints of within 20 working days from receipt.	70%	44%	What Occurred: The complaint investigations to be initiated within 20 working days did not met the target. Further information shows that critical complaints requiring investigation within two days are being done in 100% of the cases.
i occipii			Data Source: Health Facilities Division, Adult Services Bureau
3. Average rating of the certificate holders satisfaction questionnaire regarding the skill and professionalism of monitors on a 5-point Likert scale 5 with 1 being	4.15	4.75	What Occurred: Again this year, the average rating exceeded the target, showing that assisted living programs, adult day services programs, and elder group homes are highly satisfied with the skill and professionalism of monitors.
poor and 5 being outstanding		_	Data Source: Health Facilities Division, Adult Services Bureau
Service, Product or Activity: Investi	Performance	Performance	Performance Comments & Analysis
i enormance measure	Target	Actual	r errormance comments & Analysis
Percentage of economic fraud investigation cases closed within statutory timeframes	95%	99%	What Occurred: The number of economic fraud investigations closed within five years exceeded the target. Data Source: Investigations Division
2. Amount of cost savings resulting from front-end investigations	\$3 million	\$3.1 million	What Occurred: Savings resulted from front-end investigations exceeded the target. Data Source: Investigations Division
3. Number of food assistance	150	200	What Occurred: The number of cases referred met the target due to
electronic benefit transfer recipient cases referred by law enforcement			educational and collaboration efforts.
Table 1515115 and 15115 an			Data Source: Investigations Division

4. Percentage of Medicaid fraud investigation cases reviewed, which received proper disposition	95%	100%	What Occurred: All of the Medicaid fraud cases were disposed of within required timeframes.
with statutory timeframes 5. Number of founded dependent adult abuse criminal investigations referred for criminal prosecution	80	108	Data Source: Investigations Division What Occurred: More dependent adult abuse investigations were referred than expected. Data Source: Investigations Division
Service, Product or Activity: Collect	ion Services	l .	
Performance Measure	Performance Target	Performance Actual	Performance Comments & Analysis
Dollars collected for public assistance programs per year compared to the dollars collected	\$2.5 million FY09 vs \$2.0 million FY08	\$2.8 million	What Occurred: More collections were accomplished than expected.
the previous year		FY09	Data Source: Investigations Division
2. Dollars collected under the Divestiture Program	\$450,000	\$724,109	What Occurred: Collections far exceeded the target.
			Data Source: Investigations Division
Service, Product or Activity: Audit S			
Performance Measure	Performance Target	Performance Actual	Performance Comments & Analysis
Average time between audits for care facilities	24 months	16 months	What Occurred: The time between care facility audits was reduced by an average of eight months, which greatly exceeded the target. Data Source: Investigations Division
2. Rate of collection for moneys owed to care facility residents	99.5%	96.8%	What Occurred: Nearly all moneys owed to residents were collected. Data Source: Investigations Division
3. Rate of collection of audit exception moneys owed to the state	100%	99.6%	What Occurred: Nearly all audit exception moneys owed to the state were collected.
			Data Source: Investigations Division
4. Average number of hours spent on-site auditing per facility	11 hours	10.8 hours	What Occurred: Less than one and one-half work days were spent on-site conducting the financial audit of a care facility. This demonstrates efficiency.
			Data Source: Investigations Division
Core Function: Resource Manageme			
Performance Measure (Outcome)	Performance Target	Performance Actual	Performance Comments & Analysis
1. Average rating of the resource management questionnaire regarding the accuracy and timeliness of services on a 5-point <i>Llkert</i> Scale with 1 being poor and	4.25	4.4	What Occurred: Department personnel rated the accuracy and timeliness of resource management services at between very good and excellent, exceeding the target.

5 being excellent.			Data Source: Customer Satisfaction Survey by Director's Office
Service, Product or Activity: Resour	rce Managemen	it	
Performance Measure	Performance Target	Performance Actual	Performance Comments & Analysis
Percent of federal and state financial reports completed and submitted by due date	95%	95%	What Occurred: Nearly all financial reports were completed and submitted by the due date. Data Source: Fiscal Services Bureau
2. Percent of media and public information inquiries responded to within prescribed timeframes	99% within 72 hours	99% within 72 hours	What Occurred: Responses to all media and public information inquiries met the target.
	07.00/	070/	Data Source: Director's Office, Public Information
3. Percent of budget funded by sources other general fund	67.3%	67%	What Occurred: A slightly less percentage of the budget was funded from sources other than the general fund. The target was not met.
			Data Source: Fiscal Services Bureau
4. Employee retention rate (non-retiree permanent employees)	97%	97%	What Occurred: Retention of employees met expectations.
			Data Source: Director's Office, Human Resources
5. Percent of employee evaluations completed by due date	95%	55%	What Occurred: The target for completing evaluations was not met.
			Data Source: Director's Office, Human Resources

RESOURCES REALLOCATIONS

During FY10, the Department continued to address the challenge of limited human and financial resources, resulting from budget reductions. The Department faced the added challenge of short staff due to early retirements.

A re-evaluation of the responsibilities of the department was conducted in the last half of the fiscal year, and continues. In some cases, staff were reassigned or programs restructured to best utilize the skills necessary to accomplish the mission of the Department. The Department continues to maximize state and federal resources to accomplish our mission.

AGENCY CONTACTS

Copies of the Iowa Department of Inspections and Appeals' Agency Performance Report are available on the Results Iowa web site (www.resultsiowa.org) and the DIA web site (www.state.ia.us/government/dia/index.html). Copies of the report can also be obtained by contacting Sara Throener at 515-281-5457 or via e-mail at sara.throener@dia.iowa.gov.

General Contact Information: lowa Department of Inspections and Appeals Lucas State Office Building 321 East 12th Street Des Moines, IA 50319 (515) 281-7102

Telephone Number of the Hearing Impaired: 515-242-6515