**IOWA DEPARTMENT OF** 

# INSPECTIONS & APPEALS

# AGENCY PERFORMANCE REPORT

Fiscal Year 2006

# **TABLE OF CONTENTS**

SECTION	PAGE
INTRODUCTION	4
AGENCY OVERVIEW	6
STRATEGIC PLAN RESULTS	9
Goal 1	9
Goal 2	10
Goal 3	10
Goal 4	11
Goal 5	12
Goal 6	12
KEY RESULTS	14
PERFORMANCE PLAN RESULTS	29
Core Function – Adjudication/Dispute Resolution	29
SPA – Administrative Hearings	30
SPA – Employment-Related Appeals	30
SPA – Regulatory Appeals	31
Core Function – Advocacy	32
SPA – Local Citizen Foster Care Review Board	32
SPA – Court-Appointed Special Advocate	32
Core Function – Legal Representation	33
SPA – Public Defender Services	34
SPA – Assigned Counsel Legal Services	34
Core Function – Regulation & Compliance	35
SPA – Pari-Mutuel & Excursion Gambling Boat Regulation	36
SPA – Social & Charitable Gambling Regulation	36
SPA – Targeted Small Business Certification	37
SPA – Food and Consumer Safety	37
SPA – Regulatory oversight of state licensed and federally certified long-term care and special services entities	37

environments	38
SPA – Investigations Services	39
SPA – Collection Services	40
SPA – Audit Services	40
Core Function – Resource Management	41
SPA – Resource Management	41
RESOURCES REALLOCATIONS	42
AGENCY CONTACTS	43

## INTRODUCTION

I am pleased to present the FY06 (July 1, 2005 – June 30, 2006) performance report for the lowa Department of Inspections and Appeals (DIA). This report is published to provide department employees, the Governor, the legislature, and citizens with information about the challenges and accomplishments of the department during FY06.

The biggest **key strategic challenge** facing the agency is
continuing to deliver timely and
accurate services that are critical to
our mission with reduced human and
financial resources.

Another **key strategic challenge** is to identify ways to improve collaboration and communication with internal and external customers and stakeholders to accomplish our mission and vision.

Major accomplishments during FY06 include:

- The average turnaround time for issuing contested case decisions in the areas of food stamps and other DHS appeals was well under the mandated timeframes. Food stamps

  – 25.4 days vs 38 days; Other DHS appeals 33.7 days vs 65 days.
- 91% of unemployment decisions by the Employment Appeal Board (EAB) were issued within 45 days, compared to federal guidelines of 50%.

- 75% of the permanency planning case-specific or systems findings and recommendations made by the Child Advocacy Board were implemented.
- 99.993% of the cases handled by the State Public Defender system had <u>no</u> final findings of ineffective counsel.
- 99.74% of challenged indigent defense claims were upheld upon final judicial review.
- 95% of racing and gaming occupational licensees received no serious violations after licensure.
- 79.8% of deficiencies taken by the Health Facilities Division were upheld on Informal Dispute Resolution.
- 98.5% of all health care facility complaint investigations were initiated within federal mandated timeframes.
- 93.4% of fraud investigations of the family investment, food assistance and Medicaid programs resulted in civil action.
- The average number of months between audits of health care facilities conducted by the Investigations Division was reduced from 27 months to 24 months.

We invite all citizens and our customers and stakeholders to join with us to protect the public interests and integrity of executive branch programs.

Respectfully submitted,

Steven K. Young Director

## **AGENCY OVERVIEW**

The Department of Inspections and Appeals (DIA) is a diverse regulatory agency established to protect the public through the enforcement of state and federal laws.

The services, products and activities of DIA relate to five core functions: Adjudication/Dispute Resolution; Advocacy; Legal Representation; Regulation and Compliance; and Resource Management.

Our Vision is to be "a diverse agency of dedicated employees who are respectful, accountable and responsive to the citizens of lowa."

Our Mission is to "administer and enforce state and federal laws to provide for the protection of the public interests and ensure program integrity to programs and services administered by the executive branch."

Eight principles guide us in upholding the law through:

- Service Focus
- Proactivity in All We Do
- Employee Involvement
- Collaborative Leadership
- Decisions Based on Data
- Continuous Improvement
- Ensuring Program Integrity
- Protecting Those We Serve

DIA consists of four operating divisions and five attached units.

• The Administrative Division provides essential, centralized fiscal and administrative services, such as budget preparation, accounts payable and receivable, personnel, public information, purchasing, lease and vehicle management, legislative affairs, strategic and performance planning, and legal counsel.

The Division regulates social and charitable gambling activities to protect the public from incidence of fraudulent or illegal activities and certifies targeted small businesses for eligibility of state loans and procurement opportunities.

The Division provides for the conduct, either through state inspectors or contracts with local boards of health, food safety inspections at restaurants, grocery stores, food processing plants, egg handlers, and vending machines, and sanitation inspections of barber and cosmetology shops and hotels and motels to ensure lowans receive safe and wholesome foods and clean service.

The Director enters into and implements agreements or compacts between the State of Iowa and Indian tribes to operate Indian gaming establishments in accordance with federal law.

The Administrative Hearings
 Division affords citizens with due process for adverse actions taken by

state agencies. The Division conducts quasi-judicial contested case hearings involving lowans who disagree with an administrative ruling issued by a state government agency. The division issues a proposed decision subject to final review by the Director of the agency involved in the contested case proceeding. During FY05, nearly 13,000 hearings were held. Nearly two-thirds of all administrative hearings conducted by the Division involve lowans who have had their driver's license revoked or suspended by the Iowa Department of Transportation.

• The Health Facilities Division enhances the safety, security and general welfare of the persons served in over 4,000 regulated entities. The Division inspects/monitors, licenses and/or certifies under the Medicare and Medicaid Programs health care providers and suppliers, which includes long-term care facilities, hospitals, hospices, end-stage renal disease units, rural health clinics, elder group homes, assisted living programs, adult day services programs and child-placing agencies.

The Division also provides staff for the **Hospital Licensing Board**, which consults with and advises the Division in matters of policy affecting hospital administration, including reviewing and approving rules and standards prior to adoption.

 The Investigations Division works to ensure misspent public assistance moneys obtained through fraud, inadvertent error or agency

error are identified and collected so that only eligible applicants receive public assistance moneys in the appropriate amounts. The Division also provides necessary and timely information so the Iowa Department of Public Health may appropriately address professional licensing complaints. In addition, the Division ensures compliance with applicable federal and state financial requirements by DHS offices and health care facilities. The Division conducts front-end, fraud, dependent adult abuse and divestiture investigations related to welfare programs, financial audits in local DHS offices and health care facilities, professional licensing complaint investigations, and initiates recovery actions to recoup public assistance and audit overpayments.

 The Child Advocacy Board works to ensure effective permanency planning for all children in out of home placement through advocacy. The Board accomplishes this purpose through local citizen foster care review boards, foster care registry and the Court Appointed Special Advocate volunteer program. In addition, the Board makes recommendations to the Governor, Legislature, Supreme Court, and Chief Judge of each Judicial District, Iowa Department of Human Services, and child-placing agencies on ways to improve the delivery of foster care services and how to remove barriers that prevent the delivery of top-quality foster care.

- The Employment Appeal Board timely adjudicates the rights and duties of workers and employers under unemployment insurance laws and final resolution of contested OSHA and contractor registration violations and personnel-related cases. The Board serves as the final administrative law forum for unemployment benefit appeals. The Board also hears appeals of rulings of the Occupational Safety and Health Administration (OSHA), ruling of the Iowa Department of Administrative Services on state employee job classifications, rulings of the Iowa Public Employees Retirement System (IPERS), appeals involving peace officer issues, elevator rule violations, and contractor registration requirements.
- The Racing and Gaming
  Commission works to protect the public from incidence of fraudulent or illegal activities at pari-mutuel racetracks and excursion boat gambling and to protect the health and welfare of the racing animals. The Commission licenses eligible applicants and sets and enforces standards for the licensing of industry occupations and for the operation of all racetracks and excursion gambling boats.
- The State Public Defender provides high-quality and cost-efficient legal representation to indigent clients in state criminal court, juvenile court, and other proceedings as required by law in those areas of the state where local public defenders exist. The provision of legal services to indigent clients is constitutionally mandated.

In Iowa, these services are provided through a combined system of local public defenders and private attorneys. The State Public Defender also has jurisdiction over the Indigent Defense Fund, which provide funds to pay for indigent defense and ancillary services provided by private and contract attorneys and miscellaneous vendors, such as expert witnesses and court reporters. Indigent defense services are constitutionally mandated, which requires these services to be paid by the state. The Indigent Defense Fund pays for those indigent services not covered by local public defenders.

DIA customers and stakeholders include state agencies; municipal corporations; citizens (adults and children); federal government agencies, consumers of elder group homes, assisted living programs, adult day service programs, health care facilities, and health care providers; licensees; industry and advocacy associations; targeted small businesses; businesses; unemployed persons; indigent persons; attorneys; law enforcement, legislature; and court system.

# STRATEGIC PLAN RESULTS

#### STRATEGIC PLAN

#### **Key Strategic Challenges and Opportunities:**

The protection of the public interests and executive branch program integrity is the key result of the mission of the Iowa Department of Inspections and Appeals (DIA). Accomplishing that result is challenged by the ability to continue to deliver timely and accurate services with reduced human and financial resources and to overcome the negative perception of our regulatory and oversight role.

To address these strategic challenges, DIA established six long-term goals and associated key strategies:

Goal #1: Achieve the highest possible voluntary compliance of statutes, rules and regulations.

#### Strategies:

- 1.1 Partner with communities, other state agencies, and the court system to ensure children in foster care have comprehensive permanency plans.
- 1.2 Conduct all required financial audits at nursing facilities, residential care facilities and local lowa Department of Human Services offices within applicable timeframes.
- 1.3 Establish a comprehensive training and education program to enhance the ability of licensed health care facilities comply with all applicable statutes, rules and regulations.
- 1.4 Ensure all health care facilities and providers are adequately, accurately, and timely inspected and investigated for compliance with federal and state regulations.
- 1.5 Strengthen the food and consumer safety bureau's compliance and enforcement program.
- 1.6 Partner with the Iowa Department of Public Safety, Division of Criminal Investigation, and the Department of Commerce, Alcoholic Beverages Division, to inspect social gambling locations and non-licensed beer or liquor establishments for illegal gambling.
- 1.7 Increase public awareness of Targeted Small Business Certification program eligibility standards.

- 1.8 Collaborate with other entities in the conduct of investigations and audits to expedite the resolution of cases, initiate the recovery of program dollars, and encourage compliance.
- 1.9 Develop processes to improve exchange of information between the Iowa Racing and Gaming Commission and licensees.

# Goal # 2: Enhance the provision of education, information and assistance to our customers, the public, law enforcement and other state agencies.

#### Strategies:

- 2.1 Expand the utilization of the best practices program to areas of licensing beyond long-term care
- 2.2 Educate current licensee and potential applicants regarding permissible and impermissible gambling activities.
- 2.3 Promote increased participation in the Iowa Food Safety Task Force by industry, state agencies, academia and consumers.
- 2.4 Educate and update customers and potential applicants quarterly regarding Targeted Small Business programs and eligibility standards in collaboration with the Iowa Departments of Economic Development and Administrative Services, General Services Enterprise.
- 2.5 Provide training to nursing facilities and residential care facilities in creating, updating or changing bookkeeping systems that will meet standards for generally accepted accounting procedures.
- 2.6 Providing training and information to the general public, service organizations, educational institutions, state agencies and law enforcement agencies on ways to detect fraud and abuse or the intent of the investigative programs.
- 2.7 Expedite and improve the processing time required for the claim establishment and collection process.
- 2.8 Enhance the training curriculum for the claims establishment and collections process in collaboration with the Iowa Department of Human Services.

# Goal # 3: Increase customer satisfaction and enhance the public image of the department.

#### Strategies:

3.1 Establish caseload performance and quality representation expectations for the SPD System and public defender field offices.

- 3.2 Maintain a process for the review and adjudication of indigent defense claims that produces correct results within a reasonable time.
- 3.3 Measure the satisfaction level of citizens and state agencies involved in contested case hearings.
- 3.4 Allow social and charitable gambling license applicants to pay for license application fees using credit cards.
- 3.5 Process and manage indigent defense claims more efficiently in accordance with statute and State Public Defender rules.
- 3.6 Enhance public awareness relative to the accomplishments of the department.
- 3.7 Conduct special investigative operations with planned media coverage.
- 3.8 Assess customer needs to further develop information distributed through the Iowa Racing and Gaming Commission website.

# Goal # 4: Create a work environment that enhances job satisfaction, customer service, process improvement, and public accountability.

#### Strategies:

- 4.1 Establish detailed performance measures that go beyond the reporting expectations of the Centers for Medicare and Medicaid Services (CMS).
- 4.2 Maintain economic efficiency of indigent defense programs by maximizing use of public defender resources while maintain quality representation.
- 4.3 Ensure accuracy of collections entered on the overpayment recovery system to generate collections statistics.
- 4.4 Operate within FDA's established limits for the workload ratios for inspector/inspections.
- 4.5 Establish recruitment, training, and mentoring programs to enhance visibly the quality and effectiveness of State Public Defender personnel.
- 4.6 Develop processes to improve exchange of information and resources throughout the State Public Defender system, thereby enhancing performance and customer satisfaction.
- 4.7 Increase cooperation with other state, local and federal law enforcement agencies to maximize program results.
- 4.8 Expand quality of the investigative process beyond state and federal minimum requirements for division operations.

- 4.9 Increase the time for identification of claims that need to be purged as not collectable.
- 4.10 Ensure Iowa Racing and Gaming Commission employees have the knowledge to carry out job duties.

# Goal # 5: Maximize the use of information technology resources to increase the efficiency and effectiveness of the department.

#### Strategies:

- 5.1 Establish an electronic license request and renewal capability for all licenses issued and monitored by the Health Facilities Division.
- 5.2 Provide case file information by ALJs and support staff.
- 5.3 Establish video conferencing as the method to conduct in-person hearings.
- 5.4 Improve electronic access to records, such as licensee applications, reports, and correspondence in order to provide an immediate response to inquiries from licensees, general public, and stakeholders.
- 5.5 Implement an electronic food safety inspection process for state inspectors.
- 5.6 Enhance technology support within the overpayment recovery system so that internal processes are streamlined and the necessary data is available for reports for internal use, the legislature, news media and others as requested.
- 5.7 Implement an electronic web-based certification system for Targeted Small Business.
- 5.8 Refine the intranet Information Resource Guide for Iowa Racing and Gaming Commission staff.
- 5.9 Develop on-line licensing for Iowa Racing and Gaming Commission licensees.
- 5.10 Provide on-line license renewal for food establishment license holders.

# Goal #6: Enhance the provision of adjudication/dispute resolution services through timely issuance of decisions.

#### Strategies:

6.1 Develop procedures to ensure contested case hearings are scheduled within seven days of receipt and ALJ decisions are issued within 30 days of closing the record.

- 6.2 Enforce mandatory compliance by ALJs with Code of Administrative Judicial Conduct.
- 6.3 Install digital transcription kits on all EAB computers.
- 6.4 Keep the lines of communication open among staff at all times to keep the timeliness standards targeted.

**Results:** The results for key performance measures identified for the goals are reported in the key results section of this report.

#### Link(s) to Enterprise Plan:

DIA's six goals and associated key strategies link to the following Enterprise Goals:

- Increase by 50,000 the number of employed workers with college experience.
- Create 50,000 high-paid, high-skill jobs that require two years post secondary education within four years.
- All lowans have access to quality health care, including access to mental health and substance abuse treatment services.
- Seniors, adult with disabilities and those at risk of abuse have safe quality living options in their communities.

# **KEY RESULT**

#### SERVICE/PRODUCT/ACTIVITY

Name: Administrative Hearings

**Description:** The conduct of quasi-judicial contested case hearings involving lowans who disagree with an administrative ruling issued by a state government agency.

Why we are doing this: To afford citizens with due process for adverse actions taken by state agencies.

Results

What we're doing to achieve results: Conducting hearings in a timely and equitable manner. Issuing a proposed decision subject to final review by the director of the agency involved in the contested case proceeding.

#### Performance Measure:

Average turnaround time for issuing food stamp decisions compared to the required timeframe of within 38 days of receipt from DHS.

#### Performance Target:

38 days

#### Data Sources:

Administrative Hearings Division

# Food Stamp Appeals On-Time 100 80 60 60 Actual 04 Actual 05 Target 06 Actual 06 FY 04 FY 05 FY06 Fiscal Year

**What was achieved:** The average number of days from receipt to decision issuance was 25.4 days compared to the target of 38 days.

**Resources:** Expenditures for the Administrative Hearings Division, as a whole, for FY06 were 23.00 FTE and \$2,613,975.

#### Performance Measure:

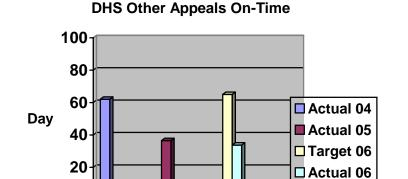
Average turnaround time for issuing DHS all other appeals proposed decisions compared to the requirement timeframe of within 65 days of receipt from DHS.

#### Performance Target:

65 days

#### Data Sources:

Administrative Hearings Division



**FY05 FY06** 

**Fiscal Year** 

**What was achieved:** The average number of days from receipt to decision issuance was 33.7 days compared to the target of 65 days.

Results

0

FY04

**Resources:** Expenditures for the Administrative Hearings Division, as a whole, for FY06 were 23.00 FTE and \$2,613,975.

## **KEY RESULT**

#### **CORE FUNCTION**

Name: Adjudication/Dispute Resolution – 01

**Description:** This core function relates to administrative hearings of adverse actions by state agencies and adjudication of the rights and duties of workers and employers under unemployment insurance (UI) laws.

Why we are doing this: To afford citizens due process.

What we're doing to achieve results: A three-member Employment Appeal Board serves as the final administrative law forum for state and federal unemployment benefit appeals. The Board also hears appeals of rulings of the Occupational Safety and Health Administration (OSHA), rulings of the Iowa Department of Administrative Services (DAS/HRE) on state employee job classifications, and rulings of the Iowa Public Employees Retirement System (IPERS). The Board hears appeals involving peace officer issues and contractor registration requirements.

#### Performance Measure:

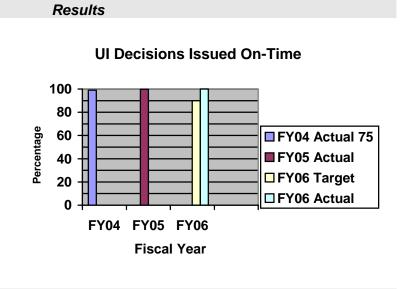
Percentage of UI decisions issued within federal Department of Labor guidelines.

#### Performance Target:

90% within 75 days

#### Data Sources:

**Employment Appeal Board** 



What was achieved: 100% of Unemployment Insurance decisions were issued within 75 days of appeal.

**Resources:** Expenditures for the Employment Appeal Board, as a whole, for FY06 were 15.00 FTE and \$1,009,527.

#### Performance Measure:

Percentage of OSHA decisions not appealed to district court.

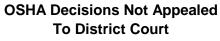
#### Performance Target:

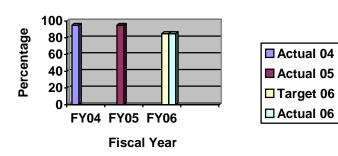
85%

#### Data Sources:

**Employment Appeal Board** 







**What was achieved:** 85% of the decisions were <u>not</u> appealed to district court. **Resources:** Expenditures for the Employment Appeal Board, as a whole, for FY06 were 15.00 FTE and \$1,009,527.

Results

## **KEY RESULT**

#### **CORE FUNCTION**

Name: Advocacy - 04

**Description:** This core function describes the two volunteer child advocacy programs of the Child Advocacy Board (CAB). CAB operates the Court Appointed Special Advocate (CASA) and the Iowa Citizen Foster Care Review Board (ICFCRB) programs.

Why we are doing this: To ensure effective permanency planning exists for all children in out-of-home placement.

What we're doing to achieve results: Under the CASA program, volunteers are appointed by the Court to advocate for a specific abused or neglected child. The CASA volunteer serves many roles in a child's court case, including investigation, assessment, facilitation, advocacy, and monitoring. Under the ICFCRB program, volunteers are appointed by the Court to serve on a local, community board that conducts a review of the case of each child in out-of-home placement in their community once every six months. The ICFCRB volunteers make specific findings and recommendations as to the individual case as well as systemic findings and recommendations for lowa's child welfare system.

Results

#### Performance Measure:

Percentage of permanency planning case-specific or systems findings and recommendations implemented.

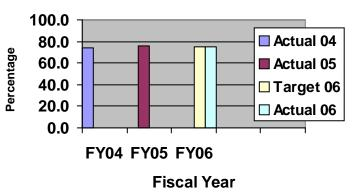
### Performance Target:

75%

#### Data Sources:

Child Advocacy Board

# Percentage of Recommendations Implemented



**What was achieved:** 75% of the permanency planning case-specific or systems findings and recommendations were implemented.

**Resources:** Expenditures for the Child Advocacy Board, as a whole, for FY06 were 39.12 FTE and \$2,709,433.

# **KEY RESULT**

#### **CORE FUNCTION**

Name: Legal Representation - 37

**Description:** This core function relates to the provision of legal services to indigent clients through either public defenders or court-appointed private attorneys.

Why we are doing this: To provide high-quality and cost-efficient representation by public defenders to indigent clients in State criminal court, juvenile court, and other proceedings as required by law. To ensure the prompt and fair review and adjudication of claims for payment of indigent defense fees and costs from indigent defense providers.

What we're doing to achieve results: The results for public defenders is being achieved through the recruitment and hiring the best attorneys, investigators, and administrators available, providing or coordinating the tools (resources/ training/ professional development) for the staff to do their best, establishing and monitoring individual performance expectations, and reviewing caseloads on a regular basis. Claims results are being accomplished by publishing and properly applying administrative rules and internal procedures that govern the indigent defense claims process, acquiring and administering appropriate data automation systems to manage the process, and reviewing data on an ongoing basis to ensure propriety and timeliness of claims actions.

#### Performance Measure:

Percentage of public defender cases where there have been <u>no</u> final findings of ineffective assistance of counsel either on direct appeal of convictions, after post-conviction relief actions, or (for civil commitments) habeas corpus actions.

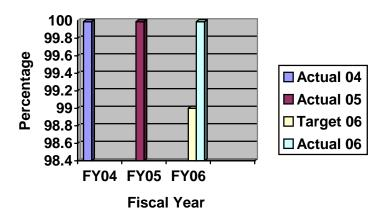
#### Performance Target:

99%

#### Data Sources:

State Public Defender

# No Ineffective Counsel by Public Defenders



**What was achieved:** 99.99% of the cases (75,414 out of cases) had <u>no</u> final findings of ineffective counsel.

**Resources:** Expenditures for the State Public Defender and Indigent Defense, as a whole, for FY06 were 202.00 FTE and \$46,163,806.

Results

Results

#### Performance Measure:

Percentage of challenged Notices of Action on indigent defense claims that are upheld upon final judicial review.

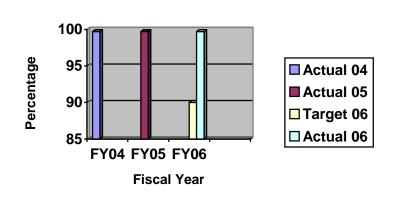
#### Performance Target:

90%

#### Data Sources:

State Public Defender

# Challenged Claims Upheld



**What was achieved:** 99.7% of the challenged claims are being upheld upon final judicial review. **Resources:** Expenditures for the State Public Defender and Indigent Defense, as a whole, for FY06 were 202.00 FTE and \$46,163,806.

## **KEY RESULT**

#### **CORE FUNCTION**

Name: Regulation and Compliance - 61

**Description:** This core function covers the multitude of regulatory and compliance activities within the lowa Department of Inspections and Appeals.

Why we are doing this: To protect the public from incidence of fraudulent or illegal activities and protect the public health, safety and welfare. The individual services/products/activities will provide more detail on the results expected.

What we're doing to achieve results: The department through licensing, certification, investigation, and auditing activities ensure applicants, participants, organizations, providers, and service recipients meet the requirements set out in state and federal law and rules and regulations. The individual services/products/activities will provide more detail on how results are being achieved.

#### Results

#### Performance Measure:

Percentage of pari-mutuel and excursion boat gambling occupational licensees receiving <u>no</u> serious violations after licensure.

#### Performance Target:

80%

#### Data Sources:

Iowa Racing and Gaming Commission

#### **Percentage of Occupational Licensees** Without Violations 100 90 80 Percentage 70 ☐ Actual 05 60 50 ■ Target 06 40 ☐ Actual 06 30 20 10 FY05 FY06 Fiscal Year 2005

**What was achieved:** 95% of the of the occupational licensees received <u>no</u> serious violations after licensure.

**Resources:** Expenditures for the Racing and Gaming Commission, as a whole, for FY06 was 70.75 FTE and \$4,905,793.

#### Performance Measure:

Rate of individuals affected by a substantiated foodborne illness per 100,000 population.

#### Performance Target:

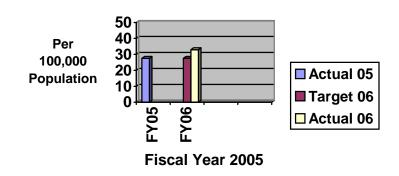
27.5 individuals

#### Data Sources:

Department of Inspections and Appeals – Food and Consumer Safety Bureau

# Results

# Individuals Affected by a Substantiated Foodborne Illness



**What was achieved:** 32.5 persons per 100,000 population were affected by a substantiated foodborne illness.

**Resources used:** Expenditures for the Food and Consumer Safety Bureau, as a whole, for FY06 was 12.58 FTE and \$977,501.

#### Performance Measure:

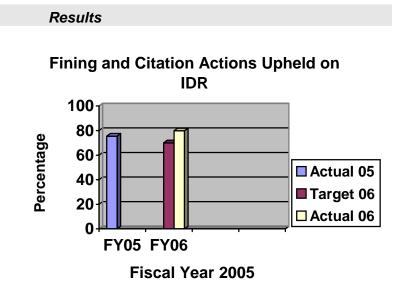
Percentage of fining and citation actions for noncompliance upheld on Informal Dispute Resolution.

#### Performance Target:

70%

#### Data Sources:

Department of Inspections and Appeals – Health Facilities Division



**What was achieved:** 79.8% of deficiencies taken by the Health Facilities Division were upheld on Informal Dispute Resolution (IDR).

**Resources:** Expenditures for the Health Facilities Division, as a whole, for FY06 was 114.00 FTE and \$11,870,490.

## **KEY RESULT**

#### SERVICE/PRODUCT/ACTIVITY

Name: Food and Consumer Safety

**Description:** Statewide regulatory oversight of food establishments, hotels/motels, food processing plants, and egg handlers.

Why we are doing this: To protect the public from incidence of serious disease and injury in the regulated environments.

What we're doing to achieve results: The Department, or through contract, conducts inspections, complaint investigations, and foodborne illness investigations, issues licenses to eligible applicants, and takes appropriate disciplinary action to ensure compliance with state and federal requirements. Contracts are monitored to ensure they meet contract compliance.

#### Performance Measure:

Percentage of inspections conducted in compliance with the risk-based schedule.

#### Performance Target:

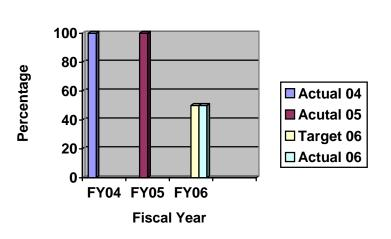
50%

#### Data Sources:

Department of Inspections and Appeals – Food and Consumer Safety Bureau

#### Results

## Risk-Based Inspections Done by State Inspectors



**What was achieved:** 50% of all licensed establishments were inspected through risk-based criteria.

**Resources used:** Expenditures for the Food and Consumer Safety Bureau, as a whole, for FY06 was 12.58 FTE and \$977,501.

#### SERVICE/PRODUCT/ACTIVITY

**Name:** Long-term care and Habilitation facilities and programs licensing/certification

**Description:** Statewide regulatory oversight of health care facilities, hospitals, Medicare-certified health care providers and programs, and children's facilities/programs.

**Why we are doing this:** To enhance the safety, security and general welfare of persons served in licensed/certified health-related facilities and programs.

What we're doing to achieve results: The department conducts application processing, regular surveys/inspections and complaint investigations to ensure facilities and programs are in compliance with state and federal regulatory requirements prior to making licensing/certification decisions.

Results

#### Performance Measure:

Ratio of the average number of months between nursing facility surveys in comparison with the federal timeframe guidelines.

#### Performance Target:

11.9:12.9

#### Data Sources:

Department of Inspections and Appeals – Health Facilities Division

#### **Average Nursing Facility Survey Frequency** 14 12 ■ Federal 10 Number 8 ☐ Actual 04 of Months 6 ■ Actual 05 4 2 ☐ Target 06 ■ Actual 06 Fed FY04 FY05 FY06 Fiscal Year

What was achieved: A frequency rate of 12.2:12.9 was achieved.

**Resources:** Expenditures for the Health Facilities Division, as a whole, for FY06 was 114.00 FTE and \$11,870,490.

#### .

Results

#### Performance Measure:

Percentage of complaint investigations initiated within state required timeframes

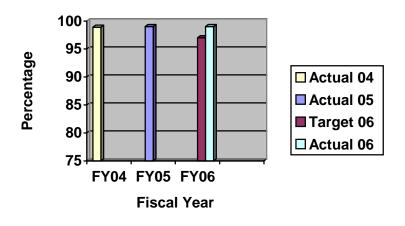
#### Performance Target:

97%

#### Data Sources:

Department of Inspections and Appeals – Health Facilities Division

# Complaint Investigations Initiated On-Time



**What was achieved:** 99% of all complaints investigations were initiated within the state guidelines.

**Resources:** Expenditures for the Health Facilities Division, as a whole, for FY06 was 114.00 FTE and \$11,870,490.

#### SERVICE/PRODUCT/ACTIVITY

Name: Collections Services

**Description:** Collection of overpayments in various public assistance programs.

Why we are doing this: To assure repayment of any overpayments made in the public assistance programs administered by DHS.

What we're doing to achieve results: The Investigations Division uses various collections methods, including but not limited to: voluntary repayment agreements, state tax offset, small claims, and court-ordered repayment.

#### Results

#### Performance Measure:

New dollars collected for public assistance programs compared to the previous year.

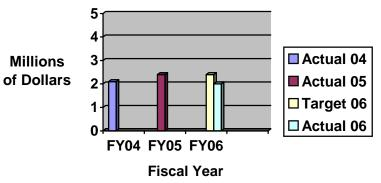
#### Performance Target:

\$2.1 million

#### Data Sources:

Department of Inspections and Appeals – Investigations Division





What was achieved: In the baseline year for data collection, \$2.1 million was collected during the fiscal year.

**Resources:** Expenditures for the Investigations Division, as a whole, for FY06 was 46.00 and \$3,636,146.

#### SERVICE/PRODUCT/ACTIVITY

Name: Audit Services

**Description:** Local DHS offices and health care facility financial audits.

Why we are doing this: To assure that local DHS offices and health care facilities comply with state and federal law related to financial resources.

What we're doing to achieve results: The Investigations Division conducts financial audits to identify any audit exceptions and follows up to ensure that reimbursement for audit exceptions are timely made to the state or federal government or to residents/families.

#### Performance Measure:

Average time between audits for care facilities.

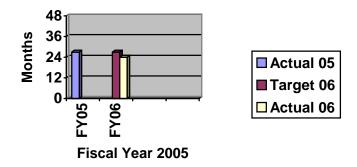
#### Performance Target:

27 months

#### Data Sources:

Department of Inspections and Appeals – Investigations Division

## Average Time Between Audits for Health Care Facilities



**What was achieved:** Health care facilities were audited an average of every 24 months, which was an average of 3 months less than the target.

**Resources used:** Expenditures for the Investigations Division, as a whole, for FY06 was 46.00 and \$3,636,146.

## **KEY RESULT**

#### **CORE FUNCTION**

Name: Resource Management - 67

**Description:** Fiscal and administrative services provided to all agency personnel.

Why we are doing this: To provide consistently accurate and timely administrative and fiscal services to agency personnel so they can better provide their services to department constituencies.

What we're doing to achieve results: The department has a central staff to provide coordinated, efficient and cost-effective fiscal and administrative services, such as budgeting, financial management, inventory, claims processing, human resources, public information, information technology, vehicle coordination, purchasing, enterprise management, etc., to all divisions and attached units.

Results

#### Performance Measure:

Average rating of the resource management questionnaire regarding the accuracy and timeliness of services on a 5-point *Likert* Scale with 1 being poor and 5 being excellent.

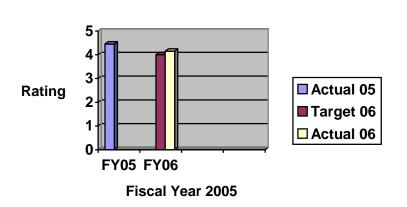
#### Performance Target:

4.00

#### Data Sources:

Department of Inspections and Appeals – Administration Division

# Average Customer Satisfaction Rating



**What was achieved:** Customers rated the accuracy and timeliness of resource management services at an average of 4.15 – between very good and excellent.

**Resources used:** Expenditures for the Administration Division, as a whole, for FY05 was 24.67 FTE and \$1.851.584.

Name of Agency: Department of Inspections and Appeals

Agency Mission: "The Department of Inspections and Appeals will administer and enforce state and federal laws to provide for the protection of the public interests and ensure program integrity in programs and services administered by the executive branch."

Core Function: Adjudication/Disput	e Resolution		
Performance Measure (Outcome)	Performance	Performance	Performance Comments & Analysis
	Target	Actual	
1. Percentage of DHS Food Stamp	95%	86.3%	What Occurred: Although this target was not met due to an increase in other
appeals proposed decisions			types of appeals, the actual percentage increased by almost 5% over FY05.
issued within 38 days of receipt			The average number of days was still well below the 38 days.
from DHS			Data Carreas, Administrativa Hasringa Division
2. Develope of DUC all other	95%	91%	Data Source: Administrative Hearings Division
2. Percentage of DHS all other appeals proposed decision issued	95%	91%	What Occurred: Although this target was not met due to an increase in other types of appeals, the actual percentage increased by 2% over FY05. The
within 65 days of receipt from DHS			average number of days was well below the 65 days.
within 65 days of receipt from 5116			average number of days was well below the ob days.
			Data Source: Administrative Hearings Division
3. Percentage of DOT OWI appeals	95%	100%	What Occurred: All OWI appeals were conducted with the specified
proposed decision issued within			timeframe.
65 days of receipt from DHS			
			Data Source: Administrative Hearings Division
4. Percentage of UI decisions	50%	91%	What Occurred: The percentage of Unemployment Insurance appeal
issued within 45 days of appeal			decisions issued within 45 days of appeal far exceeded the target and federal
			requirement.
			Data Source: Employment Appeal Board
5. Percentage of UI decisions	90%	100%	What Occurred: All of the Unemployment Insurance appeal decisions were
issued within 75 days of appeal			issued within 75 days of appeal, far exceeding the target and federal
			requirement.
C. Domontono et OCUA desisione	050/	050/	Data Source: Employment Appeal Board
6. Percentage of OSHA decisions not appealed to district court	85%	85%	What Occurred: The target for OSHA decisions issued by the Employment Appeal Board that were accepted as final decisions, without further judicial
not appeared to district court			review was met.
			TOVICW Was met.
			Data Source: Employment Appeal Board
7. Percentage of OSHA decisions	90%	90%	What Occurred: The target for OSHA decisions issued within the specified
issued within 14 days of Board			timeframe, was met.
review			
			Data Source: Employment Appeal Board

Performance Measure (Outcome)	Performance Target	Performance Actual	Performance Comments & Analysis
8. Percentage of construction contractor registration decisions issued within 14 days of Board	90%	90%	What Occurred: The target for construction contractor registration decisions issued within the specified timeframe was met.
hearing Service, Product or Activity: Admin	 	 	Data Source: Employment Appeal Board
Performance Measure	Performance	Performance	Performance Comments & Analysis
renormance weasure	Target	Actual	renormance comments & Analysis
1. Average turnaround time for issuing food stamp decisions compared to the required timeframe of within 38 days of receipt from DHS	38	25.4	What Occurred: The average number of days for issuing food stamp decisions was under the specified timeframe by an average of 12.6 days, far exceeding the target and an improvement of an average of 1.2 days lower than in FY05.  Data Source: Administrative Hearings Division
2. Average turnaround time for issuing DHS all other appeals proposed decisions compared to the required timeframe of within 65 days of receipt from DHS	65	33.7	What Occurred: The average number of days for issuing all other types of DHS decisions was under the specified timeframe by an average of 31.3 days, far exceeding the target and an improvement of an average of 2.8 days lower than in FY05.
			Data Source: Administrative Hearings Division
3. Average turnaround time for hearing DOT OWI appeals compared to the required timeframe of within 45 days of	45	30.3	What Occurred: The average number of days for hearing DOT OWI appeals was under the specified timeframe by an average of 14.7 days, far exceeding the target and an improvement of an average of 3.3 days lower than in FY05.
receipt of request for hearing			Data Source: Administrative Hearings Division
4. Percentage of proposed decisions issued affirmed by DOT	95%	99.4%	What Occurred: The percentage of affirmed proposed DOT decisions exceeded the target by 4.4%. Only 0.6% of the proposed decisions were either modified or reversed by DOT. This was a 10.4% improvement over FY05.
			Data Source: Administrative Hearings Division
Service, Product or Activity: Emplo			
Performance Measure	Performance Target	Performance Actual	Performance Comments & Analysis
Percentage of UI decisions issued within 45 days of appeal	50%	91%	What Occurred: The percentage of Unemployment Insurance appeal decisions issued within 45 days of appeal far exceeded the target and federal requirement.
			Data Source: Employment Appeal Board

Service, Product or Activity: Employment-Related Appeals			
Performance Measure	Performance	Performance	Performance Comments & Analysis
	Target	Actual	
2. Percentage of UI decisions issued within 75 days of appeal	90%	100%	What Occurred: All of the Unemployment Insurance appeal decisions were issued within 75 days of appeal, far exceeding the target and federal requirement.
			Data Source: Employment Appeal Board
3. Percentage of OSHA decisions	90%	90%	What Occurred: The target for OSHA decisions issued within the specified
issued within 14 days of Board review			timeframe, was met.
			Data Source: Employment Appeal Board
Service, Product or Activity: Regula	tory Appeals		
Performance Measure	Performance	Performance	Performance Comments & Analysis
	Target	Actual	
1. Percentage of construction	90%	90%	What Occurred: The target for construction contractor registration decisions
contractor registration decisions			issued within the specified timeframe was met.
issued within 14 days of Board			
hearing			Data Source: Employment Appeal Board

Name of Agency: Department of Ins	ections and Ar	ppeals	
	-		
the public interests and ensure prog			I administer and enforce state and federal laws to provide for the protection of services administered by the executive branch."
Core Function: Advocacy			
Performance Measure (Outcome)	Performance Target	Performance Actual	Performance Comments & Analysis
Percentage of permanency planning case-specific or systems findings and recommendations implemented	75%	75%	What Occurred: The target for permanency planning case-specific or systems findings and recommendations being implemented was met.  Data Source: Child Advocacy Board
Service, Product or Activity: Local F	oster Care Rev	iew Board Proc	
Performance Measure	Performance Target	Performance Actual	Performance Comments & Analysis
Percentage of required reviews conducted within specified timeframes by judicial district	98%	98%	What Occurred: The target for required reviews conducted was met and was a slight increase over FY05.  Data Source: Child Advocacy Board
2. Number of reviews conducted in those areas where ICFCRB operates	4,000	4,403	What Occurred: The target for foster care reviews conducted far exceeded the target.  Data Source: Child Advocacy Board
3. Percentage of all children in out of home placement being reviewed by a local foster care review board	50%	53%	What Occurred: Of all the children in out of home placement, over half were reviewed by local foster care review boards, far exceeding the target and an improvement of 2.4% over FY05.
			Data Source: Child Advocacy Board
Service, Product or Activity: Court			
Performance Measure	Performance Target	Performance Actual	Performance Comments & Analysis
Percentage of written reports submitted to the court within specified timeframes	98%	99%	What Occurred: The target was exceeded in the percentage of written CASA report submitted to the court within required timeframes.  Data Source: Child Advocacy Board
2. Percentage of children needing a CASA having a CASA available in the areas where CASA operates	90%	94%	What Occurred: More children needing a CASA had a CASA available than expected by the target.  Data Source: Child Advocacy Board
3. Number of children with a trained CASA volunteer	1,250	1,374	What Occurred: More children were served than expected by the target.  Data Source: Child Advocacy Board

Name of Agency: Department of Inspections and Appeals

Agency Mission: "The Department of Inspections and Appeals will administer and enforce state and federal laws to provide for the protection of the public interests and ensure program integrity in programs and services administered by the executive branch."

Core Function: Legal Representation	n		
Performance Measure (Outcome)	Performance Target	Performance Actual	Performance Comments & Analysis
1. Percentage of public defender cases where there have been final findings of ineffective assistance of counsel, either on direct appeal of convictions, after post-conviction relief actions, or (for civil commitments) habeas corpus actions	1%	.007%	What Occurred: The percentage of public defender cases with final findings of ineffective assistance of counsel was far under the 1% target and under the FY05 percentage.  Data Source: State Public Defender
2. Percentage of caseload performance expectations achieved by the State Public Defender System	95%	106%	What Occurred: The number of cases handled by the State Public Defender system far exceeded the target for the second year in a row.  Data Source: State Public Defender
3. Percentage of challenged Notices of Action on indigent defense claims that are upheld upon final judicial review	90%	99.7%	What Occurred: Almost 100% of challenged Notices of Action on indigent defense claims were upheld on judicial review, far exceeding the target.  Data Source: State Public Defender
4. Percentage of indigent defense claims reviewed and acted upon within an established time period	90%	98.5%	What Occurred: The majority of indigent defense claims were handled within the specified timeframe, far exceeding the target.  Data Source: State Public Defender
5. Average processing time for an indigent defense claim within an established standard	35 days	19.1 days	What Occurred: The average time for processing all types of indigent claims was far under the target.  Data Source: State Public Defender

Service, Product or Activity: Public	Defender Legal	Services	
Performance Measure	Performance Target	Performance Actual	Performance Comments & Analysis
1. Percentage of public defender cases where there have been final findings of ineffective assistance of counsel, either on direct appeal of convictions, after post-conviction relief actions, or (for civil commitments) habeas corpus actions	1%	.007%	What Occurred: The percentage of public defender cases with final findings of ineffective assistance of counsel was far under the 1% target.  Data Source: State Public Defender
2. Percentage of caseload performance expectations achieved by the State Public Defender System Service, Product or Activity: Assign	95%	106%	What Occurred: The number of cases handled by the State Public Defender system far exceeded the target for the second year in a row.  Data Source: State Public Defender
Performance Measure	Performance Target	Performance Actual	Performance Comments & Analysis
Percentage of challenged     Notices of Action on indigent     defense claims that are upheld     upon final judicial review	90%	99.7%	What Occurred: Almost 100% of challenged Notices of Action on indigent defense claims were upheld on judicial review, far exceeding the target.  Data Source: State Public Defender
2. Percentage of indigent defense claims reviewed and acted upon within an established time period	90%	98.5%	What Occurred: The majority of indigent defense claims were handled within the specified timeframe, far exceeding the target.  Data Source: State Public Defender
3. Average processing time for an indigent defense claim within an established standard	35 days	19.1 days	What Occurred: The average time for processing all types of indigent claims was far under the target.  Data Source: State Public Defender

Name of Agency: Department of Inspections and Appeals

Agency Mission: "The Department of Inspections and Appeals will administer and enforce state and federal laws to provide for the protection of the public interests and ensure program integrity in programs and services administered by the executive branch."

Core Function: Regulation and Compliance

Core Function: Regulation and Com			
Performance Measure (Outcome)	Performance Target	Performance Actual	Performance Comments & Analysis
Percentage of racing animals inspected for health and fitness prior to a race	80%	89%	What Occurred: A greater number of racing animals were able to be inspected for health and fitness prior to a race than required.  Data Source: Racing and Gaming Commission
2. Percentage of required racing horses sampled for illegal substances	20%	28%	What Occurred: A greater number of racing animals were sampled for illegal substances than required.  Data Source: Racing and Gaming Commission
3. Percentage of pari-mutuel and excursion boat gambling occupational licensees receiving no serious violations after licensure	80%	95%	What Occurred: Only 5% of occupational licensees received serious violations after licensure, far exceeding the target and a 50% improvement over FY05.  Data Source: Racing and Gaming Commission
4. Number of social and charitable gambling referrals to DCI	5	10	What Occurred: The target for referrals was exceeded due to greater public awareness.  Data Source: Social and Charitable Gambling Unit
5. Percentage of amusement device complaints received and referred to DCI that are investigated and substantiated	4%	10%	What Occurred: The target for substantiated amusement device complaints was exceeded by more than double due to greater public awareness and due diligence by the DCI in investigating the complaints.  Data Source: Social and Charitable Gambling Unit
6. Percentage of targeted small business certification applications administratively closed due to not meeting requirements	11%	20%	What Occurred: The target for TSB certification applications closed far exceeded the target due to closing old applications where additional information had not been received and improving processing procedures.  Data Source: Targeted Small Business Certification Unit
7. Rate of individuals affected by a substantiated foodborne illness per 100,000 population	27.5	32.9	What Occurred: More individuals were affected by a substantiated foodborne illness than the target. A reduction in the inspection frequency has been determined as a major factor causing this increase.  Data Source: Food and Consumer Safety Bureau

Performance Measure (Outcome)	Performance Target	Performance Actual	Performance Comments & Analysis
8. Percentage of actions for noncompliance related to health care facilities upheld on Informal	70%	79.8%	What Occurred: The target for noncompliance actions upheld on IDR was far exceeded and an improvement of 4.4% over FY05.
Dispute Resolution (IDR)			Data Source: Health Facilities Division
9. Percentage of founded cases of Dependent Adult Abuse in long-term care facilities	30%	43%	What Occurred: The percentage of founded cases exceeded the target due to greater public awareness of what constitutes abuse, reporting requirements clarified and more cases investigated.
			Data Source: Health Facilities Division
10. Percentage of closed economic fraud investigations resulting in civil action	81.7%	93.4%	What Occurred: The target for economic fraud cases resulted in civil action was far exceeded.
			Data Source: Investigations Division
11. Rate of completion of professional standards investigations (pending and new	33.75%	45.4%	What Occurred: The target for complete of professional standards investigations was far exceeded by over 11%.
referrals)			Data Source: Investigations Division
12. Percentage of local DHS offices in audit compliance within 45 days	100%	100%	What Occurred: All of the local DHS offices were in audit compliance within the required timeframe, meeting the target.
io dayo			Data Source: Investigations Division
13. Percentage of long-term care facilities in audit compliance within 60 days	95%	95%	What Occurred: Care facilities met the target in being in audit compliance within the required timeframe.  Data Source: Investigations Division
Service, Product or Activity: Pari-Mu	utual and Evaur	sion Gambling	Boat Regulation
Performance Measure	Performance	Performance	Performance Comments & Analysis
remonitative weasure	Target	Actual	renormance comments & Analysis
Percentage of pari-mutuel and excursion boat gambling occupational licensees with initial issues receiving no serious	75%	85%	What Occurred: Fewer occupational licensees with initial issues had serious violations after licensure than expected.  Data Source: Racing and Gaming Commission
violations after licensure			
Service, Product or Activity: Social	and Charitable	Gambling Regu	lation
Performance Measure	Performance Target	Performance Actual	Performance Comments & Analysis
Percentage of completed social and charitable gambling applications acted upon within five	98%	99%	What Occurred: The timeliness of action on social and charitable gambling applications exceeded the target.
working days			Data Source: Social and Charitable Gambling Unit

Service, Product or Activity: Social	and Charitable	Gambling Regu	lation
Performance Measure	Performance Target	Performance Actual	Performance Comments & Analysis
2. Ratio of completed social and charitable gambling applications processed compared to the	39:40	38:40	What Occurred: Almost all of the social and charitable gambling applications were approved.
number of licenses/registrations issued			Data Source: Social and Charitable Gambling Unit
3. Number of amusement device registrations revoked or suspended	1	15	What Occurred: More registrations were revoked or suspended than expected.
Complete Data hard on Asthelia Towns			Data Source: Social and Charitable Gambling Unit
Service, Product or Activity: Targete			
Performance Measure	Performance Target	Performance Actual	Performance Comments & Analysis
Percentage of TSB certification application certification determinations made within 30	95%	98%	What Occurred: The timeliness of action on targeted small business certification applications exceeded the target.
days of receipt of all required documentation			Data Source: Targeted Small Business Certification Unit
2. Percentage of TSBs which are minorities	20%	20%	What Occurred: The percentage of minorities was what was expected.
			Data Source: Targeted Small Business Certification Unit
Service, Product or Activity: Food a			
Performance Measure	Performance Target	Performance Actual	Performance Comments & Analysis
1. Percentage of food inspections conducted in compliance with the risk-based schedule by state	50%	50%	What Occurred: Compliance with the risk-based schedule of inspections met the target.
inspectors			Data Source: Food and Consumer Safety Bureau
2. Percentage of food service establishments that have certified	25%	19.1%	What Occurred: Although the target was not met, the percentage of establishments with a certified food manager was a 1.2% increase over FY05.
food managers			Data Source: Food and Consumer Safety Bureau
			and federally certified long-term care and special services entities
Performance Measure	Performance Target	Actual	Performance Comments & Analysis
1. Ratio of the average number of months between nursing facility surveys in comparison with the federal timeframe guideline of 12.9	11.9:12.9 months	12.2:12.9 months	What Occurred: The average number of months between surveys of nursing facilities fell short of the target due to the continuing issue with addressing the volume of complaints received with limited staffing.
months average for all facilities			Data Source: Health Facilities Division

90%	41.1%	What Occurred: Pulling survey staff to address complaints continues to impact the ability to meet the federal timeframes. Other available options to
		allow the department to comply with timeframes are being considered for FY07.
050/	4000/	Data Source: Health Facilities Division
95%	100%	What Occurred: All surveys were completed within 30 months of the last survey.
		Data Source: Health Facilities Division
95%	97%	What Occurred: The majority of complaint investigations to be initiated within 20 working days were accomplished. Further information shows that critical complaints requiring investigation within two days or ten days are being done in 100% of the cases.
		Data Source: Health Facilities Division
4.15	4.29	What Occurred: Again this year the average rating exceeded the target, showing that nursing homes are highly satisfied with the skill and professionalism of surveyors.  Data Source: Health Facilities Division
4%	2.5%	What Occurred: Fewer harm level deficiencies were written during the fiscal year, which reflects an overall improvement in the quality in health care facilities.  Data Source: Health Facilities Division
r and regulation	of state certific	ed community based environments
Performance	Performance	Performance Comments & Analysis
95%	42%	What Occurred: Although the target was not met, the percentage was an improvement of almost 11% over FY05. Further research showed that a delay by other entities in completing their portion of the process accounted for the low percentage.
	4.15  4%  r and regulation Performance Target	95% 97%  4.15 4.29  4% 2.5%  r and regulation of state certifice Performance Target Performance Actual

Service, Product or Activity: Monito	r and regulation	n of state certifi	ed community based environments		
Performance Measure	Performance Target		Performance Comments & Analysis		
2. Percentage of complaint investigations initiated within required timeframes of no less than 20 working days from receipt of complaint	95%	100%	What Occurred: All complaint investigations to be initiated within 20 working days were accomplished. Further information shows that critical complaints requiring investigation within two days are being done in 100% of the cases.  Data Source: Health Facilities Division, Adult Services Bureau		
3. Average rating of the certificate holders satisfaction questionnaire regarding the skill and professionalism of monitors on a 5-point Likert scale 5 with 1 being poor and 5 being outstanding	4.15	4.62	What Occurred: Again this year the average rating exceeded the target, showing that assisted living programs, adult day services programs, and elder group homes are highly satisfied with the skill and professionalism of monitors.  Data Source: Health Facilities Division, Adult Services Bureau		
Service, Product or Activity: Investigations Services					
Performance Measure	Performance Target	Performance Actual	Performance Comments & Analysis		
Percentage of economic fraud investigation cases closed within five years	90%	86.4%	What Occurred: The number of economic fraud investigations closed within five years was slightly under the target.  Data Source: Investigations Division		
2. Amount of cost savings resulting from front-end investigations	\$3 million	\$3.1 million	What Occurred: More savings resulted from front-end investigations than expected.  Data Source: Investigations Division		
3. Percentage of Medicaid fraud investigation cases reviewed and receive proper disposition with statutory timeframes	95%	100%	What Occurred: The number of Medicaid fraud cases disposed of within required timeframes exceeded the target.  Data Source: Investigations Division		
4. Number of founded dependent adult abuse criminal investigations referred for criminal prosecution	80	149	What Occurred: Far more dependent adult abuse investigations were referred than expected due to better coordination resulting from the establishment of the Abuse Coordinating Unit.  Data Source: Investigations Division		
5. Ratio of professional standards investigations completed to total cases (pending and new referrals)	1:3 or 33%	1:2.2 or 45.5%	What Occurred: Almost one-half of the pending and new referral professional standards cases were completed during the fiscal year. This is due to an increase in the number of high priority referrals to be handled by limited staff and the addition of one staff person.  Data Source: Investigations Division		

Service, Product or Activity: Collection Services					
Performance Measure	Performance Target	Actual	Performance Comments & Analysis		
1. Dollars collected for public	\$2.5 million	\$2.1 million	What Occurred: Less collections were accomplished than expected.		
assistance programs per year	vs \$2.5	vs \$2.4			
compared to the dollars collected	million	million	Data Source: Investigations Division		
the previous year  2. Dollars collected under the	\$400,000	¢254 024	What Coourred, Loop collections were accomplished than expected		
Divestiture Program	\$400,000	\$351,021	What Occurred: Less collections were accomplished than expected.		
Divestiture i Togram			Data Source: Investigations Division		
Service, Product or Activity: Audit Services					
Performance Measure	Performance Target	Performance Actual	Performance Comments & Analysis		
1. Average time between audits for	27 months	24 months	What Occurred: The time between care facility audits was reduced by an		
care facilities			average of three months, which greatly exceeded the target.		
			Data Source: Investigations Division		
2. Rate of collection for moneys	99.5%	99.5%	What Occurred: Less than one-half a percent had not yet been collected for		
owed to care facility residents			care facility residents during the fiscal year, which met the target.		
			Data Source: Investigations Division		
3. Rate of collection of moneys	100%	100%	What Occurred: All moneys owed to the state were collected, meeting		
owed to the state			expectations.		
			Data Source: Investigations Division		
4. Average number of hours spent	11.5 hours	11 hours	What Occurred: Less than one and one-half work days are spent on-site		
on-site auditing per facility			conducting a financial audit of a care facility.		
			Data Source: Investigations Division		

Name of Agency: Department of Inspections and Appeals						
Name of Agency. Department of inspections and Appeals						
Agency Mission: "The Department of Inspections and Appeals will administer and enforce state and federal laws to provide for the protection of the public interests and ensure program integrity in programs and services administered by the executive branch."						
Core Function: Resource Management						
Performance Measure (Outcome)	Performance Target	Performance Actual	Performance Comments & Analysis			
1. Average rating of the resource management questionnaire regarding the accuracy and timeliness of services on a 5-point <i>Llkert</i> Scale with 1 being poor and 5 being excellent.	4.00	4.15	What Occurred: Department personnel rated the accuracy and timeliness of resource management services at between very good and excellent, exceeding the target.  Data Source: Customer Satisfaction Survey by Director's Office			
Service, Product or Activity: Resource Management						
Performance Measure	Performance Target	Performance Actual	Performance Comments & Analysis			
Percent of federal and state financial reports completed and submitted by due date	95%	100%	What Occurred: All financial reports were completed and submitted by the due date.  Data Source: Fiscal Services Bureau			
2. Percent of media and public	75% within	80% within	What Occurred: Responses to all media and public information inquiries			
information inquiries responded to within prescribed timeframes	24 hours	24 hours	exceeded the target.			
2. Demonstraf burdenst from de diber	67.00/	CO 70/	Data Source: Director's Office, Public Information			
3. Percent of budget funded by sources other general fund	67.3%	68.7%	What Occurred: A greater percentage of the budget was funded from sources other than the general fund, exceeding expectations.			
			Data Source: Fiscal Services Bureau			
4. Employee retention rate (non-retiree permanent employees)	92%	97%	What Occurred: Through an improved internal recruitment and hiring process, retention of employees exceeded expectations.  Data Source: Director's Office, Human Resources			
5. Percent of employee evaluations completed by due date	95%	95%	What Occurred: The target for completing evaluations was met.  Data Source: Director's Office, Human Resources			

# **RESOURCES REALLOCATIONS**

During FY06, the Department continued to address the challenge of limited human and financial resources, resulting from prior years' budget reductions and early out programs.

The Health Facilities Division continued to face the challenge of an increasing number of complaints, while attempting to meet the survey frequency required by federal mandate for certified facilities and programs. This challenge was addressed by focusing existing resources to the most critical complaints impacting or potentially impacting the health, safety and welfare of consumers and matching schedules, as much as possible.

To address the need for education, consistency and action across division lines in dependent adult abuse cases, the Abuse Coordinating Unit was created, by reassigning the function of existing resources within the department.

Through additional federal resources, additional investigators were added to conduct dependent adult abuse complaints for possible criminal action.

# **AGENCY CONTACTS**

Copies of the Iowa Department of Inspections and Appeals' Agency Performance Report are available on the Results Iowa web site (<a href="www.resultsiowa.org">www.resultsiowa.org</a>) and the DIA web site (<a href="www.state.ia.us/government/dia/index.html">www.state.ia.us/government/dia/index.html</a>). Copies of the report can also be obtained by contacting Beverly Zylstra at 515-281-6442 or via e-mail at beverly.zylstra@dia.state.ia.us.

General Contact Information: lowa Department of Inspections and Appeals Lucas State Office Building 321 East 12th Street Des Moines, IA 50319 (515) 281-7102

Telephone Number of the Hearing Impaired: 515-242-6515